


2017 ANNUAL REPORT













HEALTH SURVEILLANCE, ANALYSIS, AND INSIGHT FOR ACTION



Friends and Colleagues

As the Armed Forces Health Surveillance Branch (AFHSB) nears completion of its third year as part of the Defense Health Agency (DHA), I'm exceedingly proud of our team's accomplishments in solidifying DHA's role as a Combat Support Agency (CSA) and providing the military services and the Military Health System (MHS) with sound epidemiologic data to improve the health and readiness of all service members.

Our success is owed in large part to the collaboration with the Office of the Joint Staff and Combatant Commands (CCMDs), the military services and its public health centers, and U.S. government interagency partners. This letter comes at a time of key transition for the DHA and its Public Health Division as we continue to refine our role as a CSA and establish our ability to provide value to the MHS. Highlights from 2017 include the following:

AFHSB's Integrated Biosurveillance (IB) section continued to make strides toward providing the CCMDs with custom actionable global health surveillance data through an electronic format accessible on-demand worldwide to improve force health protection. The centerpiece of this effort was the development of webbased interactive disease surveillance maps that enable IB's customers,

particularly the CCMDs, to focus on what they need to know to provide a medically ready force to meet the needs of the nation's defense. With these maps, combatant commanders can zoom to an area of interest, click on points, and extract exactly what they need to know about a particular disease event. This product complements the 175 IB diseasespecific surveillance summaries produced on a range of topics, including avian influenza A(H7N9), a CCMD-oriented assessment of outbreaks and medical events of interest. and the Zika virus in the Americas.

Our Global Emerging Infections Surveillance (GEIS) section undertook a new effort to establish synergy in global infectious disease surveillance among the Defense Department and other interagency partners within the geographic regions of the CCMDs. The goal of the effort is for GEIS to work with its partners such as the Defense Threat Reduction Agency and the U.S. Centers for Disease Control and Prevention (CDC) to eliminate redundancy in their disease surveillance portfolios and address gaps in such efforts. Initial efforts began in the U.S. Pacific Command, U.S. Africa Command and U.S. Southern Command areas of responsibility during 2017, and will continue through 2018. GEIS also launched a new Data-to-Decision program to rapidly get infectious disease surveillance data from the field into the hands of decision-makers such as CCMDs to protect the health and improve the readiness of the force. The program requires the Defense Department laboratories worldwide that receive GEIS funding to submit monthly reports on projects (stratified by level of public health concern) to better inform CCMDs decision-making.

- The Epidemiology and Analysis (E&A) section further aligned its health surveillance analysis to the needs of the CCMDs. The E&A staff provided analyses and subject matter expertise for AFHSB's "DoD Seasonal Influenza Surveillance Summary," which contains weekly analysis of influenza activity among MHS beneficiaries by CCMDs. During 2017, E&A supported numerous requests for analysis on trends of diseases and injuries that are considered to be of special interest by military leaders at the CCMDs. For example, E&A produced an ad hoc request for U.S. European Command on potential tick-borne encephalitis cases in its area or responsibility. For the U.S. Special Operations Command (US-SOCOM), the staff provided analysis on two requests on the injury and mental health encounters for special operators and malaria rates among those forces deployed in Afghanistan.
- In addition, the Department of Defense Serum Repository (DoDSR) continued to support operational analysis and research to understand the threats from endemic and emerging infectious diseases relevant to the military worldwide. In 2017, AFHSB processed and dispensed 12,500 aliquots of serum specimens in support of 28 serologic studies and analyses. Ten of these serum studies were for clinical needs, one was a criminal investigation, five were operational, and the remaining 13 were for research studies. These studies included leptospirosis seroconversion among U.S. infantry forces in the Republic of Korea; vaccine responses to sequential annual influenza vaccinations; development of irritable bowel syndrome and the role of autoantibodies; and evaluation of neuropsychiatric, balance, and vestibular issues from acute mild TBI and concussion cases from Operation Enduring Freedom.

As you read AFHSB's annual report, we hope it will remind you of our recent successes and the future path that we will take to ensure our mission in 2018. We look forward to working tirelessly to make sure that our health surveillance products fulfill the ultimate goal of helping the Defense Department and the services make the best decisions in protecting the health and readiness of its military and beneficiaries.

Lastly, our accomplishments are achieved through the hard work and collaboration of the public health staff at the military services and the CCMDs as well as with the assistance and collaboration of a dedicated team of epidemiologists, analysts, and other public health experts who provide their valuable time and input to ensure that our goals are met. It is a privilege to serve with such a great team.

DOUGLAS A. BADZIK, MD, MPH COL, MC, USA Chief, Armed Forces Health Surveillance Branch

Vision

To be the central epidemiologic resource and a global health surveillance proponent for the U.S. Armed Forces.

Mission

Provide *timely, relevant, actionable,* and *comprehensive* health surveillance information to promote, maintain, and enhance the health of military and military-associated populations.

AFHSB critical functions:

- Acquire, analyze/interpret, disseminate information, and recommend evidencebased policy.
- Develop, refine, and improve standardized surveillance methods.
- Serve as a focal point for sharing health surveillance products, expertise and information.
- Coordinate a global program of militarily relevant infectious disease surveillance.



CONTENTS

The History of AFHSB5
The Origins of AFHSB5
AFHSB Organizational Structure6
Customers and Stakeholders6
AFHSB Finances7
The Elements of Military Medical
Surveillance8
Tools of Surveillance8
DMSS Structure and Functional
Relationship9
Epidemiology Analyses and Reports10
AFHSB E&A Satellites
Standard and Surveillance Practices
Medical Surveillance Monthly Report17
Residency Training17
Global Emerging Infections
Surveillance
Global Emerging Infections
Surveillance (GEIS)
Biosurveillance in the Defense
Department
Integrated Biosurveillance24
Spreading the News on Medical
Surveillance
AFHSB Publications28
AFHSB Staff Publications and Reports 29
ATTIOD Stall Fublications and Reports 29
Acronyms



THE HISTORY OF AFHSB

THE ORIGINS OF AFHSB

The <u>AFHSB</u> is the central epidemiologic health resource for the U.S. military. The branch operates under DHA's Public Health Division in its J3-Operations Directorate.

AFHSB was created in February 2008 as the Armed Forces Health Surveillance Center following the merger of the capabilities and resources of the Army Medical Surveillance Activity's Defense Medical Surveillance System (DMSS) and the DoDSR, the Department of Defense Global Emerging Infections Surveillance and Response System (DoD-GEIS), and the Global Health Surveillance Activity from the Office of the Deputy Assistant Secretary of Defense for Force Health Protection and Readiness.

AFHSB manages the <u>DMSS</u> and the DoDSR. As the central repository of medical surveillance data for the U.S. Armed Forces, DMSS contains current and historical data on diseases and medical events such as hospitalizations, ambulatory visits, reportable medical events (RMEs), laboratory tests, immunizations, and casualty data affecting service members throughout their military careers. DMSS contains billions of data

records on service members and other MHS beneficiaries.

The DoDSR was established in 1989 to store blood sera collected during the Defense Department testing program for human immunodeficiency virus (HIV) infections. Later, the DoDSR was designated to receive serum specimens collected before and after operational deployments. With more than 64 million serial serum specimens from 11 million individuals, the DoDSR is the world's largest storage facility of its kind.

In 1997, the Defense Department established DoD-GEIS in response to a Presidential Decision Directive to expand its mission to include support of global surveillance, training, research, and response to emerging infectious disease (EID) threats. GEIS coordinates AFHSB's global EID surveillance and response initiatives among a network of partner organizations and executes a militarily relevant surveillance program involving respiratory infections, enteric infections, febrile and vector-borne infections, and antimicrobial-resistant organisms. The AFHSB also plays a key role in integrating biosurveillance where it collects data and information in near real-time of the threats from endemic and EIDs relevant to the military worldwide.

AFHSB publishes summaries of notifiable diseases, trends of illnesses of special interest, and field reports describing outbreaks and case occurrences in its peer-reviewed journal, *Medical Surveillance Monthly Report (MSMR)*. AFHSB also provides up-to-date information on diseases that could affect force health readiness and protection.

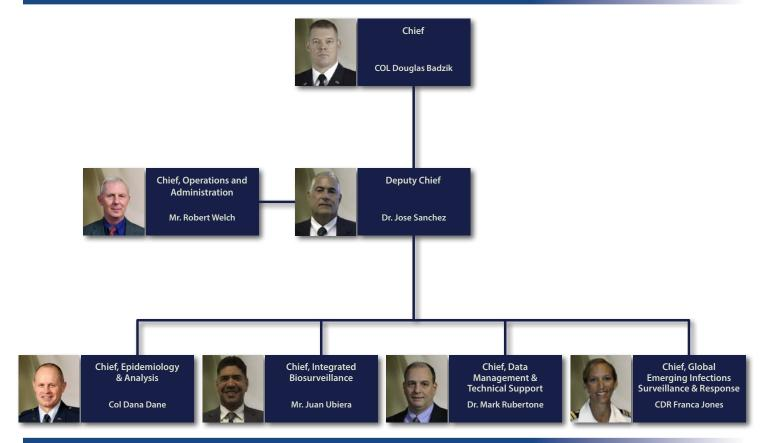
AFHSB also assumed responsibility from some of the health surveillance capabilities of the Service Public Health Hubs, which include personnel from the U.S. Army Public Health Center (USAPHC), U.S. Air Force School of Aerospace Medicine (USAFSAM), and the Navy and Marine Corps Public Health Center (NMCPHC). The Service Public Health Hubs' select surveillance personnel and assets are satellites of AFHSB.

AFHSB is currently organized into four sections: Data Management and Technical Support (DMTS), E&A, GEIS, and IB.

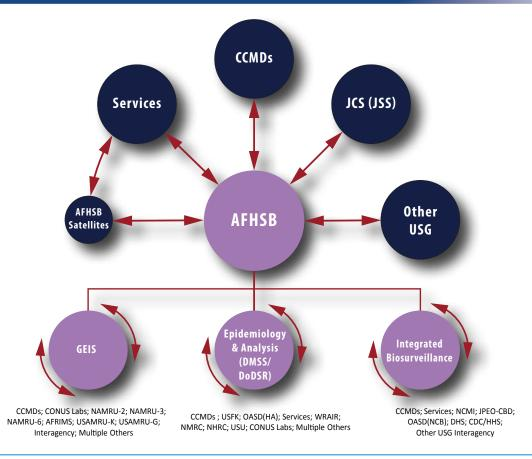


Angelia Cost, a senior managing epidemiologist, leads a tour of the DoDSR laboratory where blood serum is processed. The DoDSR supports military medical surveillance, clinical care, and seroepidemiologic investigations. (Courtesy: AFHSB)

AFHSB ORGANIZATIONAL STRUCTURE



CUSTOMERS AND STAKEHOLDERS



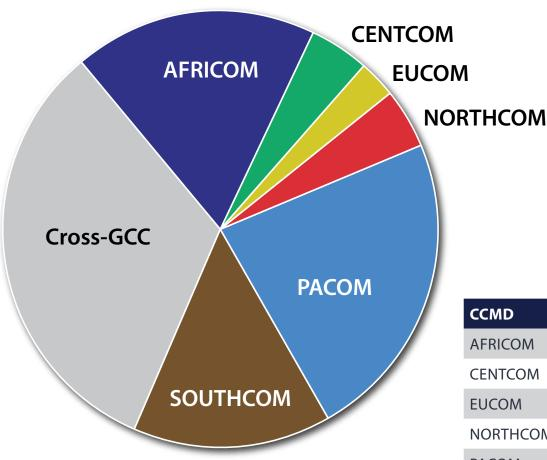
AFHSB FINANCES

The AFHSB expenditures totaled \$74.6 million for fiscal year 2017. It distributed 78 percent of its funds directly to GEIS laboratory partners following an extensive internal and external proposal review process.

Funding recipients include the Army and Navy overseas laboratories such as the U.S. Army Medical Command, Armed Forces Research Institute of Medical Sciences (AFRIMS); U.S. Army Medical Research Directorate—Georgia; U.S. Army Medical Research Directorate—Kenya; Naval Medical Research Center—Asia; Naval Medical Research Unit No. 3, and Naval Medical Research Unit No. 6. Several U.S.-based military and university partners include the Naval Medical Research Center (NMRC), Naval Health Research Center (NHRC), USAFSAM,

NMCPHC, Walter Reed Army Institute of Research (WRAIR), Uniformed Services University of the Health Sciences (USU), and other funding recipients whose robust programs benefit the Defense Department. The remaining funds support AFHSB sections and headquarters, including biosurveillance initiatives, contracts, *MSMR*, DoDSR, and other infrastructure costs.

FY17 DISTRIBUTION OF GEIS FUNDING FOR SURVEILLANCE



CCMD	Amount	%
AFRICOM	\$ 10,651,757	18.3
CENTCOM	\$ 2,540,154	4.4
EUCOM	\$ 1,606,733	2.8
NORTHCOM	\$ 2,577,779	4.4
PACOM	\$ 13,380,413	23.0
SOUTHCOM	\$ 8,488,301	14.6
Cross-GCC	\$ 18,883,863	32.5

\$ 58,129,000 100.0

THE ELEMENTS OF MILITARY MEDICAL SURVEILLANCE

TOOLS OF SURVEILLANCE

The DMSS and DoDSR are longstanding and vital assets to medical surveillance within the U.S. Armed Forces. The DMSS and DoDSR have their historic roots in routine HIV screening and surveillance. However, their functions were expanded in the early 1990s to encompass all diseases and injuries relevant to the protection of U.S. forces and deployment health.

The DMSS receives data from multiple sources and integrates it in a continuously expanding longitudinal surveillance database for all individuals who have served in the military since 1990. DMSS records are maintained in person, place, and time of reference. Through traditional epidemiologic practices, users can mine the data for efficient and powerful analyses of morbidity among service members. With more than three billion data records, including more than one billion records on U.S. service members alone, the DMSS remains the Defense Department's premier epidemiologic resource.

The Defense Medical Epidemiology Database (DMED) is derived from DMSS, providing select data that are de-identified and remotely accessible to online users. The purpose of DMED is to provide standard epidemiologic methodology used to analyze active duty personnel and medical event data. During 2017 a new, enhanced web-based version of DMED was released. Users now benefit

from unprecedented access to tri-service epidemiologic data and can query large amounts of data in a timely and efficient manner. DMED is available to authorized users-including U.S. military medical providers, epidemiologists, medical researchers, safety officers, or medical operations and clinical support staff—who are responsible for surveying health conditions in the U.S. military and conveying this information to commanders for monitoring and enhancing the health of the active duty component. With appropriate documentation, civilian collaborators in military medical research and operations may also have access to DMED.

The DoDSR contains more than 64 million serial blood-derived serum specimens collected from more than 11 million active duty and reserve service members throughout their careers. The specimens are housed in state-of-the-art freezers with advanced cooling equipment and technology. The DMSS database, which stores demographic, occupational, and medical information in longitudinal surveillance records links to the DoDSR specimens, is a unique and powerful resource to support the conduct of military

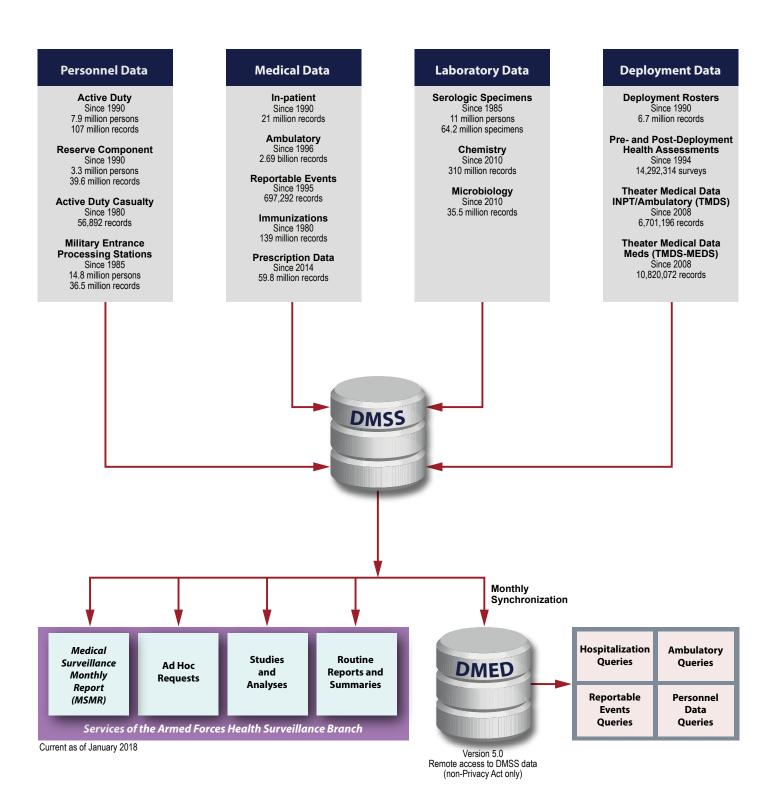
conduct of military medical surveillance, clinical care,

and seroepidemiologic investigations. During 2017, AFHSB processed and dispensed more than 12,500 aliquots of serum specimens in support of 28 serologic studies and analyses.

Ten of these serum studies were for clinical needs, one was a criminal investigation, five were operational, and the remaining 13 were for research studies. The research studies included leptospirosis seroconversion among U.S. infantry forces in the Republic of Korea, vaccine responses to sequential annual influenza vaccinations, development of irritable bowel syndrome and the role of autoantibodies, evaluation of neuropsychiatric, balance, and vestibular issues from acute mild traumatic brain injury (TBI) and concussion cases from Operation Enduring Freedom.



DMSS STRUCTURE AND FUNCTIONAL RELATIONSHIP



EPIDEMIOLOGY ANALYSES AND REPORTS

The E&A section integrates the expertise of epidemiologists, preventive medicine physicians, and data analysts to provide timely analyses and reports of actionable health information. The section uses AFHSB health surveillance tools—DMSS and DoDSR—and provides surveillance products to Defense Department policymakers, military commanders, healthcare providers, public health officers, and researchers.

In addition, E&A staff analyze and interpret large data sets, publish the MSMR, develop and disseminate standards for case definitions, and train preventive medicine residents. The section receives and responds to hundreds of health-related inquiries and investigations on the U.S. military with the intent of preserving the health of the U.S. Armed Forces. Many inquiries are initiated by key leaders throughout the Defense Department and relate to military operations. Each analysis and report distributed by the section entails numerous hours of epidemiologic expertise and programming by analysts to extract relevant data from the billions of health records stored in the DMSS and blood sera in the DoDSR.

E&A staff members prepare analyses under two general categories: periodic reports and ad hoc requests. In 2017, the section supported 324 ad hoc requests for data analyses and distributed 421 periodic reports throughout the Defense Department. These ad hoc requests and periodic reports look for trends over time of diseases and injuries such as communicable diseases, training-related injuries, mental health illnesses, TBI, and deployment health. Ad hoc requests and periodic reports have helped Defense Department policymakers shape their force health protection programs, and healthcare professionals develop preventive measures against diseases or injuries

affecting U.S. service members and their beneficiaries.

For example, E&A staff provided analyses and subject matter expertise for AFHSB's "DoD Seasonal Influenza Surveillance Summary" report during the influenza season. This report contains weekly summaries of influenza activity among MHS beneficiaries by CCMDs. The influenza report highlights data about outpatient medical encounters for influenza-like illness, mandatory reports about cases of influenza hospitalizations, and ancillary services data on laboratory test results provided by the NMCPHC to assess weekly influenza activity in the Defense Department.

Another report, the U.S. Central Command (CENTCOM) Deployment Health Report, is produced quarterly for its Surgeon's Office. This report provides data on medical encounters occurring in CENTCOM grouped by disease and injury categories cumulatively since 2008 and during the 12 and three months prior to the report being run. Additionally, the report provides extensive data on medical air transports (MATs) out of CENTCOM monthly since October 2001. The MAT data are provided both by disease, battle, and non-battle injury categories and then for specific areas of interest, such as musculoskeletal issues and mental health disorders and other most common diseases. MAT data are provided on both service members and civilian/contractors who are deployed to CENTCOM.

During 2017, E&A supported requests for analyses on trends of diseases and injuries that are considered to be of special interest by military leaders at the CCMDs. E&A, for example, produced an ad hoc request for U.S. European Command (EUCOM) on potential tick-borne encephalitis cases in its area of responsibility and two requests for USSOCOM on the injury and mental

health encounters for special operators and malaria rates among special operators deployed to Afghanistan.

Last year, E&A completed two analyses in response to congressional inquiries. The staff provided the House Armed Services Committee for counts and incidence and prevalence rates of osteoarthritis, including post-traumatic arthritis and subsequent separation from service among active component service members. For the APHC, the staff provided it with injury rates among Army Rangers and special operators.

E&A also has supported the Defense Department efforts to address former Vice President Joe Biden's Cancer Moonshot initiative. This initiative is to accelerate cancer research and make more therapies available to more patients while also improving the ability to prevent cancer and detect it at an early stage. E&A provided epidemiologic guidance, DoDSR specimens, and accompanying data from the DMSS to assist the Walter Reed National Medical Center's Murtha Cancer Center in the design and implementation of studies in support of this effort. The first of these studies was to investigate head and neck squamous cell carcinomas, including oropharyngeal squamous cell carcinoma, for which there are currently no clinically accepted screening tests. The study was designed to apply cutting-edge proteomics research to identify serum biomarkers indicative of disease states to develop early diagnostic tools and prognostic indicators, which may be used to inform treatment decisions and improve survival.


E&A also conducted a follow-up study on the potential health effects of burn pit exposures at the request of DHA's J-9 Research and Development Directorate and Deputy Assistant Secretary of Defense for Health Affairs. This study updates a previous one conducted in 2009, expanding the follow-up period

to up to nine years. The study also investigated previous chronic respiratory conditions as well as incorporated new chronic conditions. The objective of this study was to determine whether rates of chronic health outcomes are higher among individuals who spent time in a CENTCOM location with a burn pit, compared to individuals deployed to non-burn pit locations in Korea, Germany, or a U.S.-based control cohort.

The results of this study will help inform Defense Department and Veteran Affairs medical providers and policymakers on burn pit locations of interest that may be associated with chronic conditions and the service members potentially at risk for these outcomes.

The E&A section also continued to collaborate with other federal partners such as the CDC and the U.S. Food and Drug

Administration (FDA) in 2017. E&A's work with the CDC included providing potential malaria cases among service members to be included in the CDC's National Malaria Surveillance System. E&A, in collaboration with the GEIS section, the AFHSB's Air Force satellite, and the NHRC provided the FDA with evaluation of influenza vaccine effectiveness (VE) analyses.



The Elements of Military Medical Surveillance

FY17 AFHSB Periodic Reports in One Year

TYPE OF REPORT	REPORT NAME
Deployment	Army D&I Report
Deployment	Civilian Deployment Health Assessment Summary Report
Deployment	Deployment Health Compliance Report
Deployment	Deployment Health Report
Deployment	PostDeployment Health Assessment (DD2796) Summary Report
Deployment	PostDeployment Health Reassessment (DD2900) Summary Report
Deployment	PreDeployment Health Assessment (DD2795) Summary Report
Deployment	Post-deployment Health Assessment - MH Reserve Guard referrals
Deployment	Deploy Form Summary Report
Deployment	FHPQA TBI
Deployment	MSMR Deployment Health Assessment Summary
Deployment	Special Surveillance (MSMR): Amputations, TBI, DVT, Leishmaniasis, Severe acute pneumonia, and heterotrophic ossification
Disease	Armed Forces Communicable Disease Report
Disease	Influenza Surveillance Report
Disease	Malaria Case-Finding Report
Disease	Malaria YTD Korea
Disease	Meningococcal Report
Disease	NCRMD Communicable Disease Report
Disease	Reportable Events Monthly Report (REMR)
Disease	USFK Biosurveillance Report
Disease	VA Influenza Surveillance Report
Disease	PH360 Chronic Disease Report
Disease	PH360 Behavioral Health Report
Injury	Army Annual Injury Report
Injury	Army Injury&Overuse Report
Injury	Army PH360 Report
Injury	DoD Eye Injury Annual Report
Injury	DoD Eye Injury Quarterly Report
Injury	DoD Hearing Injury Annual Report
Injury	DoD Hearing Injury Quarterly Report
Injury	Injury Installation Reports
Injury	Installation Injury Ft Leonard Wood
Injury	Reserve Lost Duty Metrics
Injury	TRADOC Cold Injury Report
Injury	TRADOC Heat Injury Report
Injury	TRADOC Training-related Injuries Report
Injury	USASOC Special Reportable Events (Semi-Annual)
Mental Health	AFSOC Mental Health and TBI Annual Report
Mental Health	DVBIC TBI Screen
Mental Health	Health Affairs (HA) Mental Health Report
Mental Health	Health Affairs (HA) TBI Report
Mental Health	MHS Dashboard Measures
Mental Health	Health Affairs (HA) PTSD Report
Mental Health	ANAM Report
Special	IB RME Weekly Report
Special	EUCOM RMES Monthly Summary
Special	Special Surveillance (MSMR): Motor Vehicle Accidents
Special	Smallpox Cardiac AE Report
•	Total Reports 444

AFHSB E&A SATELLITES











The E&A satellites staff contribute unique expertise in areas such as influenza surveillance, laboratory data analysis, behavioral and social health, and RME surveillance, in support of the overall AFHSB mission. The satellite staff are located at APHC in Aberdeen Proving Ground, Md., NMCPHC in Portsmouth, Va., and USAFSAM at Wright-Patterson Air Force Base in Dayton, Ohio. Satellite staff support their respective service epidemiology centers, coordinating their data requests through the E&A Request Approval Process meeting, and serve on other E&A and AFHSB working groups.

THE NAVY SATELLITE, co-located with the NMCPHCs EpiData Center, supports several of its divisions, including behavioral and operational health, reportable and emerging infections, and application development and data systems support. Staff includes three epidemiologists and a statistician who serves as subject matter experts for their respective teams, prepare analytic reports, and provide data support to Navy customers in surveillance areas such as TBI, behavioral health, infectious disease, and suicide epidemiology, as well as management and quality control.

In 2017, key satellite accomplishments included completing a congressional request on substance abuse among marines in the aviation career field for Marine manpower and reserves, Marine and family programs, describing results from the 2017 report using data from the 2015 Survey of Health Related Behaviors, participating in the 2017 meeting of the 21st Century Sailor Office's meeting for case reviews of 2015 Navy suicide deaths, and providing weekly influenza situation reports.

Satellite staff also delivered oral presentations at several conferences in 2017. Topics included methodology for analyzing air quality in a deployed setting at the Military Health Research Symposium and behavioral and life risk factors among calendar year 2014 U.S. Navy suicide attempts at the American Association of Suicidology annual conference.

THE ARMY SATELLITE staff, in conjunction with APHC, conduct population-based health surveillance through the systematic collection, analysis, interpretation, and reporting of behavioral health, disease and injury, social health outcomes, occupational and environmental medicine, and mortality of its soldiers. The

AFHSB satellite's staff maintain the DoD Suicide Event report program, the Army Behavioral Health Integrated Data Environment, and the Army Disease Reporting System internet (DRSi).

The Behavioral and Social Health Outcomes support cell completed 85 ad hoc and routine requests on suicidal behavior, alcohol use, and behavioral health outcomes in 2017. Annual reports released during 2017 include the 2016 Active Component Surveillance of Suicidal Behavior Publication (SSBP) and the 2015 Behavioral Health Risk Assessment Data Report. New projects initiated during 2017 include the surveillance of alcohol and substance abuse among Army soldiers, 2016 National Guard and Army Reserve Component SSBP, and the economic analysis of suicidal behavior.

The cell supporting the APHC Injury Prevention Division conducts surveillance and analysis on injury prevention for initial entry training and the broader Army population. The data are then distributed to key Army leaders from the installation level to Defense Department policymakers. The cell supporting the Disease Epidemiology Division manages the DRSi and the publication of the Armed Forces RME Guidelines and

The Elements of Military Medical Surveillance

Case definitions that includes coordinating tri-service input. In addition, staff conducts surveillance of emerging infections such as Zika virus in Army service members and at Army medical treatment facilities. Additionally, new reports have been created to support Army public health priorities including the heat injury and gastrointestinal illness reports.

THE AIR FORCE SATELLITE comprises three cells: Field Epidemiology; Air Force Mortality Registry (AFMR); and

the DoD Global, Respiratory Pathogen Surveillance Program.

The Field Epidemiology cell supports the USAFSAM epidemiology consult service. It monitors Electronic Surveillance System for the Early Notification of Community-Based Epidemics (ESSENCE) and the Air Force DRSi health surveillance databases. In addition, the staff contacts base-level public health offices, provides education, and has the opportunity to conduct epidemiologic research and evaluation studies. Field

epidemiologists are responsible for responding to consults, outbreak response, and data requests from Air Force bases, major commands, and other agencies. In 2017, the satellite contributed to 50 reports, completed more than 30 consults, trained 35 officers and physicians and 25 technicians, conducted monthly Zika surveillance, and submitted two articles for publication. The Field Epidemiology cell supported the epidemiology consult service's mission in creating two training guides critical for Air Force public health:

Air Force Satellite Reports

TYPE OF REPORT	REPORT NAME		COUNT
Respiratory Surveillance	Weekly Influenza Report		38
Respiratory Surveillance	Midseason Vaccine Effectiveness Estimates 2016-2017		1
Respiratory Surveillance	2016-2017 Influenza Final Report		1
Epidemiology Consult	DRSi Weekly Report		52
Epidemiology Consult	DRSi Monthly Report		12
Epidemiology Consult	DRSi Annual Report		1
Epidemiology Consult	Air Force Public Health Report		2
Epidemiology Consult	Air Force Monthly Zika Report		12
		Total Reports	119

Army Satellite Reports

TYPE OF REPORT	REPORT NAME
Disease	DRSi Reportable Medical Events daily report
Disease	DRSi Reportable Medical Events weekly report
Disease	DRSi Reportable Medical Events monthly report
Disease	U.S. Army Weekly Influenza Surveillance Report
Disease	U.S. Army Monthly Vectorborne Disease Report
Disease	Tri-Service Epidemiology Technician monthly training
Disease	Medical Event Reporting Survey
Disease	DRSi Re-development Reports and Surveys for Reporters
Injury	Army Annual Injury Report
Injury	Army Installation Civilian Injury Data Reports
Injury	Army Installation Active Duty Medical Encounter Reports
Injury	Army Installation Safety RMIS Reports
Injury	Soldier 2020 IET Gender Integration Analysis
Injury	IET Injury Surveillance
Mental Health	Behavioral Health Risk Assessment Report
Mental Health	Surveillance of Suicidal Behavior Publication - Active Component

Navy Satellite Reports

TYPE OF REPORT	REPORT NAME	COUNT
Disease	Influenza Situation Report (SITREP)	13
Disease	Monthly Malaria Report	1
Disease	Monthly TB Report	1
Disease	Monthly Syphilis	1
Disease	HPV Vaccine Compliance	1
Disease	MCRD PI Chromobacterium V (Tasker)	2
Disease	Case Finding: Pandemic Flu	1
Disease	Daily Case Findings	9
Disease	Pacific Theater STI Counts	1
Disease	Quantifying GI Illness	1
Disease	Hep A/Hep B Burden	1
Disease	Influenza Seasonal Summary	1
Disease	HL7 EUCOM encephalitis	1
Disease	Case Finding: Cocci	1
Disease	Case Finding: Zika	1
Injury	Djibouti Respiratory Surveillance Project	1
Injury	Concurrent Hyponatremia in Reported Heat Illness Cases among Army Personnel	1
Mental Health	Force Health Report	18
Mental Health	N171 "Deep Dive": 2015 USN Suicide Case Reviews	1
Mental Health	N171 "Deep Dive": 2016 USN Suicide Case Reviews	1
Mental Health	Suicide Case Review Analysis, CY 2014	1
Mental Health	USMC Suicide Case Reviews	3
Mental Health	Attempted Suicides and Deaths in the USN, CY 2014	1
Mental Health	Substance Abuse and Aviation MOS in the USMC	1
Mental Health	Suicide Case Review Analysis, CY 2015	1
Mental Health	Traumatic Brain Injury (TBI) Surveillance Annual Report	1
Mental Health	Traumatic Brain Injury (TBI) Surveillance Quarterly Report	4
Mental Health	Comorbid TBI and PTSD in AD Servicemembers: Phase I Report	1
Operational Health	2015 Health Related Behaviors Survey Analysis	1
	Total Reports	72

The U.S. Air Force Epidemiology User's Guide and the Outbreak Response Kit.

The AFMR is a comprehensive database created in 1998 to obtain and code standard death certificates for all Air Force service members and retirees occurring from 1970 to the present. More than 461,000 deaths have been recorded in the registry. The AFMR team works with field epidemiologists to identify mortality trends and patterns and support targeted studies. In 2017, the AFMR team

coded and entered into the database more than 4,000 deaths and requested 14,000 records from prior decades for confirmation and entry.

The DoD Global, Respiratory Pathogen Surveillance Program is a sentinel program with 79 sites globally. The program's priorities include identification and tracking of circulating influenza and other respiratory pathogens as well as influenza VE analyses. These priorities are accomplished through weekly influenza

reports, monthly GEIS reports, sequencing analyses, and both mid- and end-of-season VE analyses. In 2017, the surveillance team completed testing on more than 5,500 specimens, sequenced more than 1,100 specimens, and provided VE and sequencing information for the FDA's Vaccines and Related Biological Products Advisory Committee meeting. These data were a significant contribution to the total U.S. data for VE and sequencing in 2017.

STANDARD AND SURVEILLANCE PRACTICES


AFHSB's Surveillance Methods and Standards (SMS) Working Group develops, documents, and publishes standard surveillance case definitions and methodologies for studies that utilize DMSS data. The working group includes representatives from all services and consults, when needed, with experts from the Defense Department during the case definition development process. These case definitions allow Defense Department public health practitioners to measure disease trends and related biological phenomena in different environments and situations over time.

The ongoing documentation of AFHSB's case definitions and methodologies promotes internal consistency and credibility of its surveillance efforts and promotes consistency and comparability of public health information and data across multiple agencies. The AFHSB case definitions also serve as guidelines for other Defense Department health surveillance and research organizations. The AFHSB case definitions are designed for use with administrative healthcare data derived from the U.S.

military electronic health record and contained in the DMSS and other available datasets. The definitions primarily use International Classification of Diseases (ICD), 9th and 10th Revisions, Clinical Modification (ICD-9 and ICD-10) codes to identify conditions of interest diagnosed in the MHS.

In 2017, the SMS working group developed and documented 14 new case definitions, updated several others, and continued its efforts to develop ICD-10 code sets for its existing case definitions. All new case definitions developed at the AFHSB now include ICD-10 code sets. The AFHSB prioritizes its case definition documentation process on militarily relevant conditions and on those conditions frequently used in AFHSB reports. To date, there are more than 115 condition-specific case definitions in 18 categories available on the AFHSB website. Of these, approximately 105 include proposed ICD-10 code sets. The SMS working group developed and documented, among others, new case definitions for nonmelanoma skin cancer, gallbladder disease, viral and bacterial meningitis, and eating disorders.

AFHSB also maintains and publishes the Armed Forces Reportable Medical Events Guidelines and Case Definitions with July 17, 2017 version available on the AFHSB website. The Defense Department uses these guidelines to help military public health officers, healthcare providers, and laboratories to identify and report specific diseases and conditions of public health importance to both military and civilian authorities.



MEDICAL SURVEILLANCE MONTHLY REPORT

Launched in 1995, the *MSMR* is the flagship publication for AFHSB. The monthly journal's articles provide evidence-based estimates of the incidence, distribution, impact, and trends of illness and injuries among U.S. military service members and associated populations. The *MSMR's* readership includes professionals throughout the MHS, including public health officials, clinicians, researchers, academicians, healthcare planners, policymakers, and analysts.

The <u>MSMR</u> is indexed on MEDLINE and has more than 1,500 online subscribers. During 2017, the MSMR received 15,074 total page hits on the AFHSB website. The average number of page hits per month was 1,256. Articles published in the MSMR

have generated media coverage in diverse publications, including *The New York Times, Nature Magazine, USA Today, The Standard, The Daily Record, Infection Control Today, Medical Express, the Examiner, the Fayetteville Observer, International Business Times, The Los Angeles Times, The Washington Post, The Times News, Stars and Stripes, and Military Times Newsweekly Group.* In 2017, the MSMR published a

total of 49 articles, including 31 original full reports, six updates of previously published data analyses, five brief reports, and seven surveillance snapshots. Nine of the articles were submitted by authors not affiliated with the *MSMR* editorial staff. Six issues had special themes: burden of disease and injury, heat injuries, cold weather injuries, gastrointestinal/foodborne illness, hepatitis A/B/C, and HIV. The most frequent topics of original articles and updates in 2017 were gastrointestinal/foodborne illness, healthcare burden of disease and injury, influenza, norovirus, hepatitis A/B/C, heat injuries, and HIV. The *MSMR* continues to welcome manuscript submissions for relevant articles on topics in military public health, epidemiology, surveillance, and disease and injury prevention.



RESIDENCY TRAINING

As a key Defense Department source for health surveillance and epidemiologic training, AFHSB hosts preventive medicine residents from WRAIR and USU for a five- to six-week practicum rotation under the supervision of senior staff. Residents enhance their understanding of the complexities of health surveillance systems, knowledge and application of epidemiology, and critical analytical skills. They also are exposed to AFHSB daily operations and initiatives. Central to their rotation, residents design and execute a data analysis project using the DMSS. Residents begin with a hypothesis and design an epidemiologic study in which they analyze and interpret data

and generate a publishable manuscript and oral presentation.

Since 2008, AFHSB has trained 50 residents from the three services and two DrPH students. In 2017, there were three Army residents, three Navy residents, and four Air Force residents. Resident and student projects have resulted in published articles such as "Obstructive Sleep Apnea and Associated Attrition, Active Component, U.S. Armed Forces, January 2004–May 2016," "A Decade of Functional Gastrointestinal Disorders in Active Component U.S. Military Service Members, 2005–2014," and "Increasing Severity of Traumatic Brain Injury Is As-

sociated with an Increased Risk of Subsequent Headache or Migraine: A Retrospective Cohort Study of U.S. Active Duty Service Members, 2006-2015." More than one-third of the completed resident projects are published in the MSMR or other peer-reviewed journals or presented at the American College of Preventive Medicine or the American Public Health Association meetings. Additionally, the E&A section offers additional rotation and practicum opportunities for occupational and environmental medicine residents and Master of Public Health and Master of Science in Public Health degrees at USU.

GLOBAL EMERGING INFECTIONS SURVEILLANCE

GEIS Vision

Enhanced force health protection and national security through support to the Geographic Combatant Commands (GCCs) and a global laboratory network poised to prevent, detect, and respond to infectious disease threats.

GEIS Mission

Inform force health protection decision making and enhance global health security by preventing, detecting, and responding to infectious disease threats through supporting GCC priorities and strengthening surveillance, outbreak response, collaboration, and coordination of the global DoD laboratory network.

GEIS CORE LABORATORY PARTNERS:

The following are the core GEIS partners who conduct ongoing sustainment activities on behalf of GEIS.

- Naval Medical Research Center (NMRC) in Silver Spring, Md., including Naval Medical Research Unit No. 2 (NAMRU-2); Naval Medical Research Unit No. 3 (NAMRU-3) in Cairo, Egypt; NAMRU-3 Ghana Detachment in Accra, Ghana; Naval Medical Research Unit No. 6 (NAMRU-6) in Lima, Peru; and Naval Health Research Center (NHRC) in San Diego, Calif.
- ▶ Walter Reed Army Institute of Research (WRAIR) in Silver Spring, Md., including U.S. Army Medical Research Directorate-Kenya (USAMRD-K) in Nairobi, Kenya; U.S. Army Medical Research Directorate-Georgia (USAMRD-G) in Tbilisi, Georgia; Armed Forces Research Institute of Medical Sciences (AFRIMS) in Bangkok, Thailand
- ▶ U.S. Air Force School of Aerospace Medicine (USAFSAM) in Dayton, Ohio
- ▶ Uniformed Services University of the Health Sciences (USU) in Bethesda, Md.

MILITARY TREATMENT FACILITY LABORATORIES: Brian Allgood Army Community Hospital (BAACH), Landstuhl Regional Medical Center (LRMC), San Antonio Military Medical Center (SAMMC), and Tripler Army Medical Center (TAMC)

PUBLIC HEALTH COMMANDS: Navy and Marine Corps Public Health Center-EpiData Center (NMCPHC-EDC), Navy Environmental Preventive Medicine-Unit 2 (NEPMU-2), Navy Environmental Preventive Medicine-Unit 5 (NEPMU-5), and Public Health Command Europe (PHC-E)

ADDITIONAL PARTNERS: 18th Aerospace Medicine Squadron, Theater Preventive Medicine Flight (18 AMDS/SGPL), 65th Medical Brigade (65th MED BDE), Edgewood Chemical Biological Center (ECBC), Georgetown University, Navy Entomology Center of Excellence (NECE), Office of the Surgeon General Pharmacovigilance Center (OTSG-PVC), and U.S. Army Medical Research Institute for Infectious Diseases (USAMRIID)

GLOBAL EMERGING INFECTIONS SURVEILLANCE (GEIS)

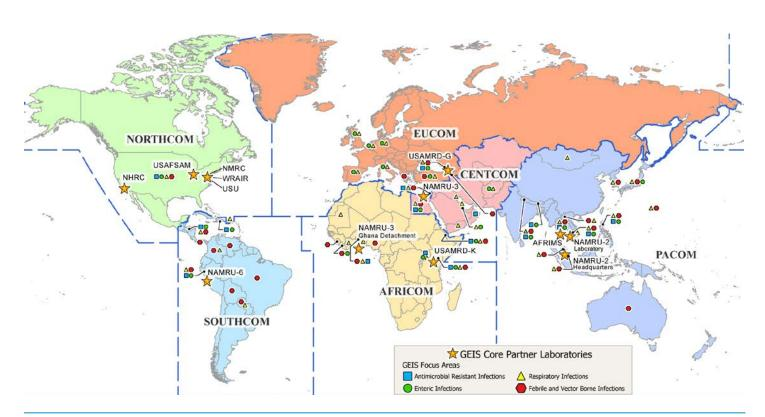
The GEIS section's role is to coordinate a global program of militarily relevant infectious disease surveillance to inform force health protection (FHP) decision-making and improve national security. The GEIS network comprises the Defense Department service medical research laboratories that are globally postured and transregionally integrated to provide early detection and outbreak response in support of joint FHP and operational readiness against infectious diseases wherever they may arise. In 2017, GEIS provided \$58.1 million in funding to 26 Defense Department service laboratories that implement infectious disease surveillance in support of FHP. In partnership with their host nations and regional partners, the Defense Department service laboratories conduct disease surveillance and outbreak response with the primary purpose of obtaining information for U.S. FHP. Their work also indirectly improves partner nation surveillance and outbreak response capabilities through active collaboration.

The reorganization of the AFHSB and GEIS section under DHA's Public Health Division in 2015 has invigorated the role of GEIS as a CSA. To strengthen its role as a CSA, GEIS hosted its first Business Optimization Meeting in April 2017 to bring together CCMD Surgeons and other key stakeholders to engage in substantive discussion regarding the role of GEIS in combat support. This meeting had representatives from all six GCC Surgeons' offices, the Office of the Joint Staff Surgeon, leaders from DHA's Public Health Division and other offices within its Healthcare Operations Directorate, and leaders from the Defense Department service medical research laboratories.

In addition, GEIS hosted a State of the Science meeting in November 2017 to bring together GEIS partners from around the globe to discuss how to translate data from GEIS-funded efforts into timely, actionable information products that aid the CCMD Surgeons in FHP decision-making. The meeting also pro-

vided the opportunity for the GEIS program office and its partners to review achievements, lessons learned, and surveillance technologies, and plan next steps for the GEIS network in efforts to detect and characterize emerging and novel infectious disease threats to U.S. military personnel.

GEIS launched a new Data-to-Decision initiative in August 2017. The immediate goal of this initiative is to improve the availability of timely, actionable information from GEIS-funded projects for the GCCs to inform FHP decision-making. To obtain such information, the GEIS Program Office has developed a process for monthly monitoring of surveillance findings from each GEIS-funded project and subsequent reporting to the GCCs. To kick off the Data-to-Decision initiative, GEIS developed and implemented a process of collecting, prioritizing, and disseminating new surveillance information from its funded surveillance projects on an immediate and monthly basis.



Global Emerging Infections Surveillance Network

In addition, GEIS launched another new initiative in 2017—the Next-Generation Sequencing and Bioinformatics Consortium. GEIS established the consortium to rapidly detect and characterize known, emerging, and novel infectious disease agents by establishing a harmonized Defense Department laboratory capability that uses data from consortium to inform FHP decision-making. The consortium will bring GEIS partners together to share information on capabilities, standard operating procedures, and expertise so that a harmonized approach to sequencing and bioinformatics is achieved and improving FHP decision-making within the next five years.

ANTIMICROBIAL RESISTANCE (AMR) SUR-VEILLANCE

FOCUS: The <u>AMR Focus Area</u> surveillance projects address antimicrobial resistant pathogens causing healthcare-associated infections (HAI), wound infections, and drug-resistant sexually transmitted infections and emerging resistance patterns, providing information for military health initiatives such as improved

antibiotic stewardship and medical countermeasures development.

WHAT'S NEW IN FY17: The AMR Focus Area supported 10 competed projects and sustainment activities for eight of the GEIS core laboratories, totaling approximately \$8.9 million, including funding from GEIS and the Combating Antimicrobial Resistant Bacteria initiative. An increasing number of projects at the overseas laboratories focused on advanced molecular methods, which provided a more in-depth evaluation of genetic mechanisms of antimicrobial resistance on a more real-time basis. This information was translated into actionable FHP reports, allowing for informed decisions on the need for improved infection control and stewardship programs, and effective combat treatment regimens for each GCC area of responsibility.

WHERE WE'RE GOING: The AMR Focus Area will work to enhance coordination of advanced characterization through whole genome sequencing to better compare global patterns of resistance. This will provide GCC Surgeons awareness of

circulating patterns of resistance specific to their area of responsibility, and will provide clinicians the information necessary to prescribe effective treatment specific to Defense Department populations encountering exposures not commonly found in the U.S.

SERVICE LABORATORIES SUPPORTED IN FY17: AFRIMS, NAMRU-3, NAMRU-6, NMCPHC-EDC, NMRC, NAMRU-2, Office of the Surgeon General Pharma-

Office of the Surgeon General Pharmacovigilance Center (OTSG-PVC), US-AMRD-G, USAMRD-K, USU, WRAIR

FY17 ACCOMPLISHMENTS:

The Multidrug-resistant organism Repository and Surveillance Network (MRSN) responded to an increased number of carbapenem-resistant (CR) isolates reported from LRMC. Prior to this year, the number of CR isolates at LRMC has been very low. Advanced characterization at the MRSN revealed a variety of CR genes, including bla_{NDM}, bla_{VIM}, bla_{R-PC}, bla_{OXA48}, and bla_{IMP}. A single *Escherichia coli* isolate carrying mcr-1 was also detected.



Brett Forshey, an epidemiologist and lead of the Febrile and Vector-Borne Infections Focus Area, attends a poster exhibition featuring the health surveillance work of GEIS partners during a State of Science Meeting in 2017. GEIS partners play a critical role in helping CCMDs to protect the health and readiness of U.S. service members. (Courtesy: AFHSB)

- NAMRU-6 identified the first *Acine-tobacter baumannii* strain confirmed to express New Delhi metallo-beta-lactamase-1 (NDM-1) in Peru, and detected significant circulation of NDM-1 in a Honduran hospital.
- ➤ AFRIMS identified colistin resistant *Klebsiella pneumoniae* from two patients in a medical facility in Thailand, and isolated 45 bla_{NDM} (43)- and bla_{VIM} (2)-harboring *Enterobacteriaceae* from patients in a medical facility in the Philippines.

ENTERIC INFECTIONS (EI)

Focus: EI surveillance projects address militarily relevant pathogens of the intestines that degrade readiness through surveillance for acute gastroenteritis (AGE) in the U.S. military (including recruit, shipboard, and forward-deployed populations) and in foreign military and civilian populations, characterization of travelers' diarrhea in immune-naive travelers, advanced characterization and antimicrobial susceptibility testing of enteric pathogens and detecting emerging pathogens in previously tested "pathogen negative" stool samples.

WHAT'S NEW IN FY17: The EI Focus Area supported eight competed projects and seven core laboratory sustainment activities totaling approximately \$5.3 million. The multi-site Global Travelers' Diarrhea (GTD) study continued prospective surveillance efforts in Cambodia, Honduras, Kenya, Nepal, Peru, the Republic of Georgia, and Thailand. EI surveillance activities were initiated in the Philippines, expanding global awareness of pathogens associated with AGE and on several U.S. Naval combat vessels, improving detection of outbreaks in U.S. service members. EI surveillance activities have also supported enhanced detection of EI pathogens through improved methods for detecting parasitic pathogens, and through comparison of three multi-pathogen platform technologies.

WHERE WE'RE GOING: The EI Focus Area will continue to expand global awareness of circulating EI pathogens by implementing surveillance at additional sites, including Djibouti, Egypt, Liberia, and Uganda, implement standard operation procedures for multi-pathogen platform technologies to enhance pathogen detection and identification of co-pathogens within the GTD study, expand focus on U.S military populations, particularly military treatment facilities that have not historically conducted surveillance for EI (e.g., Brian Allgood Community Hospital, South Korea). These efforts will lead to improved actionable information for FHP, in the most cost-effective manner, across militarily relevant geographic locations within each GCC.

FY17: AFRIMS, LRMC, NAMRU-3, NAMRU-6, NEPMU-5, NHRC, NAMRU-1, USAMRD-G, and USAMRD-K

FY17 ACCOMPLISHMENTS:

- NHRC collected and tested 558 samples from four recruit training centers. Norovirus was tested on 548 of 558 samples; positive results were detected in 19, 21, 40, and 31 samples, respectively from the U.S. Army's Fort Leonard Wood base and Marine Corps Recruit Depots in Parris Island and San Diego. Surprisingly, no Salmonella, Shigella, or Campylobacter were isolated during the entire fiscal year. Findings from this sentinel site surveillance suggest that viral enteric pathogens continue to contribute to acute gastroenteritis in recruit settings.
- ▶ LRMC collected and tested 879 specimens from EUCOM and CENTCOM. Of those tested, 381 (43 percent) samples were positive for at least one enteric pathogen. The most frequently detected pathogens to date include enteropathogenic *E. coli* (EPEC), *Campylobacter*, and *Clostridium difficile*.

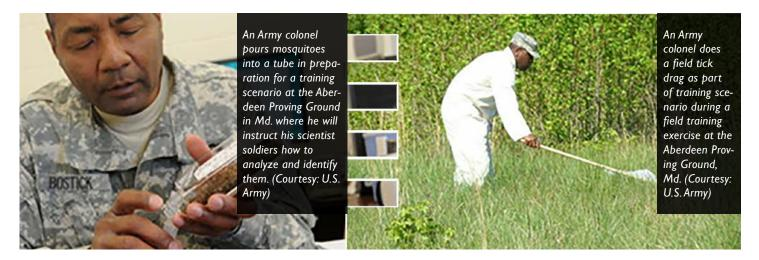
Tripler Army Medical Center identified the potential clonal relationship of a particular capsular/sequence type strain and fluoroquinolone resistance in Hawaii, better informing the epidemiology and clinical presentations of campylobacteriosis in an area with active duty service members and Defense Department beneficiaries from the Army, Navy, Air Force, and Coast Guard.

FEBRILE AND VECTOR-BORNE INFECTIONS (FVBI)

FOCUS: The FVBI surveillance projects address vector-borne and zoonotic pathogens associated with acute febrile illness (AFI) in humans in three general areas – human infections and disease, vector distribution and pathogen presence in vectors and reservoirs, and environmental drivers of exposure and infection.

WHAT'S NEW IN FY17: The FVBI Focus Area supported 46 competed projects and sustainment activities at 10 core partner laboratories, totaling approximately \$20.6 million. Several efforts established in 2017 increased the GEIS network's FVBI surveillance capabilities, including enhanced next-generation sequencing at USAMRD-K, improved vector surveillance capabilities at US-AMRD-G, multiplex surveillance platforms at USAMRIID, and a prototype of a mobile sequencing unit at the Navy Entomology Center of Excellence. These efforts bolster and expand the FVBI surveillance network at a time when vector-borne pathogens are of high importance to FHP.

WHERE WE'RE GOING: The FVBI Focus Area will work to increase coordination and collaboration on vector-borne diseases across the GEIS network, particularly with regard to acute febrile illness surveillance, antimalarial drug resistance, and detection of malaria rapid test failure, capitalize on the Next-Generation Sequencing/Bioinformatics Consortium for validated pathogen



detection, identification, and characterization, increase available molecular data for dengue virus and other FVBI pathogens in the U.S. Africa Command (AFRICOM) area of responsibility and improve surveillance and risk mapping for pathogens, vectors, and reservoirs in Central America and other GCC priority regions. These activities will enhance the capability to identify known and/or emerging FVBI vectors and pathogens for expanded FHP decision-making capabilities globally.

DOD SERVICE LABORATORIES SUPPORTED

IN FY17: 18 AMDS/SGPL, 65th MED BDE, AFRIMS, NAMRU-3, NAMRU-6, NECE, NEPMU-2, NHRC, NMRC, NAMRU-2, PHC-E, USAMRD-G, USAMRD-K, USAMRIID, USU, WRAIR

FY17 ACCOMPLISHMENTS:

NMRC, AFRIMS, and USAM-RD-K studies continued to expand the known range of scrub typhus outside of Southeast Asia, documenting molecular and serologic evidence for *Orientia* spp. transmission in Africa and South America. These studies indicate that scrub typhus may be a threat to Defense Department personnel even outside of Southeast Asia.

- USU surveillance among Operation Iraqi Freedom deployers found that approximately one in five had evidence of asymptomatic latent visceral leishmaniasis, including one percent that were polymerase chain reaction (PCR) positive. This raises questions as to whether further transmission in the U.S. could occur through blood or tissue donation, and whether these deployers could be at higher risk for activation to symptomatic visceral leishmaniasis.
- AFRIMS documented resistance to piperaquine, mefloquine, and artemisinin in *Plasmodium falciparum* isolates in Cambodia and Thailand. Southeast Asia is a hotbed for emerging antimalarial drug resistance. Drug resistance there and elsewhere may limit prophylaxis and treatment options for Defense Department personnel.
- The 65th Medical Brigade and WRAIR Viral Diseases Branch collaborated to identify three novel rickettsial genotypes from mosquitoes (Mansonia uniformis, Culex pipiens, and Aedes esoensis) collected in the demilitarized zone in the Republic of Korea, expanding our understanding of rickettsial genetic diversity and suggesting a potential role for mosquitoes in transmission of rickettsial pathogens.

RESPIRATORY INFECTIONS (RI)

FOCUS: RI surveillance projects address rapid detection and response to respiratory pathogens, especially those with pandemic potential in humans through surveillance of U.S. military, including recruit, shipboard, and deployed populations, and in foreign military and civilian populations, the human—animal interface, designed to develop knowledge regarding zoonotic transmission of emerging RIs, advanced characterization of viruses, designed to monitor viral drift and potential shift, and vaccine effectiveness and response studies.

WHAT'S NEW IN FY17: The RI Focus Area supported 10 competed projects and 10 core laboratories' sustainment activities, totaling approximately \$20.1 million. To enhance ability to detect novel viral respiratory pathogens, multiplex and next-generation sequencing technologies were used in series on respiratory samples testing negative by traditional PCR, supporting an assessment of respiratory pathogen laboratory testing algorithms. Another project conducted surveillance of acute respiratory infection etiologies in high-risk agricultural workers in Cambodia at the human-animal interface. Shipboard respiratory infection surveillance was also initiated, capturing an under-surveilled population where the mission can be significantly impacted

when infections have the opportunity to rapidly spread through the crew.

WHERE WE'RE GOING: The RI Focus Area will continue the DoD Global Respiratory Pathogen Surveillance Program to provide broad, global surveillance of respiratory infections in service members and beneficiaries. The RI Focus Area plans to further expand surveillance at the human-animal interface, especially in populations where spillover is likely. The RI Focus Area will also augment existing surveillance sites with the ability to detect additional respiratory pathogens while working on opportunities to reduce the number of specimens where no pathogen is detected. The program will continue to encourage the use of the DoDSR for analyses that might provide information to improve FHP.

DOD SERVICE LABORATORIES SUPPORT- ED IN FY17: AFRIMS, BAACH, LRMC/
PHC-E, NAMRU-3, NAMRU-6,
NHRC, NMRC, NAMRU-2, USAFSAM, USAMRD-G, USAMRD-K, and
WRAIR

FY17 ACCOMPLISHMENTS:

- NMRC provided more than 10,000 hemagglutination inhibition assays to support a Defense Department clinical trial, and also bio-banked numerous HAI titers and standardized influenza virus stock, which are available for partner laboratory use. NMRC completed and published results of a study involving influenza antibody-dependent cellular cytotoxicity, which may be of future practical use for informing influenza vaccine and/or therapeutics development.
- USAMRD-G identified a potential association between bocavirus, metapneumovirus, and parainfluenza virus. The epidemiology of bocavirus is not well understood; therefore this information adds to epidemiologic knowledge and will inform risk assessments for service members in the area.
- USAMRD-K conducted surveillance at live poultry markets in Uganda where influenza A(H9N2) continued to be isolated. Investigators

- concluded that influenza A(H9N2) is now established in these poultry markets, better defining the human–animal interface in regions important to the U.S. military.
- USAFSAM continued to manage the DoD Global Respiratory Pathogen Surveillance Program with more than 95 participating sites worldwide, and more than 4,000 specimens tested annually. Data from this program are used to estimate the midseason vaccine effectiveness, informing the selection of the next influenza season's vaccine strains.
- USU identified potential behavioral risk factors for disease spread, finding that at an advanced individual training site, 68 percent of trainees reported influenza-like illness symptoms but only 36 percent of them sought care, and only 60 percent of trainees washed their hands after sneezing. This information provides opportunities for targeted interventions to increase the use of preventive measures.



Researchers examine a positive malaria blood smear at NAMRU-6 in Peru. GEIS funds Defense Department laboratories in the U.S. and abroad to assist CCMDs in force health protection and readiness. (Courtesy: U.S. Navy)

BIOSURVEILLANCE IN THE DEFENSE DEPARTMENT

INTEGRATED BIOSURVEILLANCE

Biosurveillance is defined as "the process of gathering, integrating, interpreting, and communicating essential information related to all-hazards threats or disease activity affecting human, or plant health to achieve early detection and warning, contribute to overall situational awareness of the health aspects of an incident, and to enable better decisionmaking at all levels."1 The Defense Department uses global biosurveillance networks to identify and track theses public health threats to national security that are unbounded by state, regional and intercontinental borders. Defense Department partners are from multidisciplinary agencies, including Nuclear, Chemical, and Biological Defense Programs, DHA, and military service research agencies.

The Defense Department biosurveillance enterprise has two primary strategic goals:

- **SITUATIONAL AWARENESS** of biological warfare programs, threat agents and technologies, intent and use
- ▶ ENHANCED DEFENSE DEPARTMENT PUBLIC HEALTH by providing situational awareness of naturally occurring microbial pathogens and infectious disease incidence, prevalence, and emerging countermeasures.

Effective biosurveillance requires an integrated approach that coordinates efforts across all agencies. Accurate capture of threat information, thorough risk assessment, and rapid communication are critical for countermeasure development and other response activities.

With the recent designation as a Combat Support Agency, the DHA must design and deliver solutions to Combatant Commands that meet the demands of the 21st century battlespace. This future battlespace will feature a Joint Force Aligned to execute Globally Integrated Operations characterized by global agility, flexibility, and small, low-signature capabilities, increased partnership and cross-domain synergy to maintain the initiative in every domain.2 This creates a challenge for the MHS in providing comprehensive health surveillance to deployed forces in a highly distributed operating environment and minimally, if any, pre-established health service infrastructure to detect, respond to and/ or prevent disease threats from reducing health security and threatening the health of the force.

The AFHSB established the IB section to execute global horizon scanning of Defense Department public health threats to forces operating in all six GCCs. The vision of IB is to provide enhanced FHP and national security through providing comprehensive health surveillance support to the GCCs and military services. To achieve this, IB's mission is to inform FHP decision-making and enhance global health security by detecting, and rapidly communicating public health threats in support of GCCs and U.S. government national security priorities.

IB staff members have a wide variety of skills in the fields of infectious disease epidemiology, preventive medicine, family medicine, veterinary epidemiology, and occupational and environmental health. The staff lends its expertise by collaborating with other offices in the Defense Department, as well as external U.S. government agencies. Those agencies include the White House National Security staff and Office of Science and Technology Policy, the U.S. Department of Homeland Security's Science and Technology Directorate and Office of Health Affairs, Office of Undersecretary of Defense for Policy, and the Office of the Joint Staff.

IB continues to engage with its Defense Department and interagency partners to be the focal point for biosurveillance

- 1. The National Strategy for Biosurveillance, April 2012
- 2. http://www.defenseinnovationmarketplace.mil/resources/JV2020 Capstone.pdf

information. This comprehensive health surveillance strategy will:

- Scan the horizon for global eventbased, open-source raw or aggregated data to gather, analyze, and rapidly disseminate information on current and emerging health events of military interest
- Provide indicator-based surveillance and analysis of raw unstructured data and relevant information technology platforms to identify potential healthcare and non-healthcare information that can provide early detection of possible outbreak activities
- Leverage strategic international relationships established in the Global Health Security Agenda (GHSA) process to build global defense sector engagements that promote stability and strengthen theater campaign plan objectives that aim to stabilize key regions against the negative impacts of disease outbreaks
- Reduce fragmentation and synchronize biosurveillance efforts across the Defense Department programs
- Provide near real-time surveillance, Defense Department public health threat assessment and situational awareness for its customers
- Provide a resource within the Defense Department to link medical, public health, and medical intelligence data.

IB is primarily organized into two offices: Office of Alert and Response Operations (ARO) and Office of Innovation and Evaluation (IE).

ARO monitors biosurveillance data sources and communicates routinely with the Defense Department, U.S. government interagency, and non-governmental and international partners to detect and report all-hazard events (e.g., emerging and re-emerging

infectious diseases, environmental incidents) relevant to the health of all military personnel, including dependents and beneficiaries. ARO develops timely and relevant products based on these data and information, provides expertise on issues relevant to the health of Defense Department populations and coordinates information gathering and resource leveraging, as available. ARO disseminates information through various communication channels depending on urgency.

ARO FY17 ACCOMPLISHMENTS INCLUDE:

- Producing and distributing 175 disease-specific surveillance summaries on topics, including avian influenza A (H7N9), Middle East Respiratory Syndrome (MERS-CoV), chikungunya in the Caribbean, the Ebola outbreak in West Africa, and Zika virus in the Americas.
- Developing fully unclassified 508-compliant versions of <u>surveillance</u> <u>summaries</u> on the AFHSB website and share with non-governmental organizations and foreign nations.
- Producing and distributing three executive summaries and six spot reports for relaying quick information on topics, including the World Health Organization (WHO) Emergency Committees, several types of influenza, Ebola in Democratic Republic of Congo, Zika virus, yellow fever in Africa, and other events.
- Researching, writing, and presenting weekly reports on current health events being tracked, RME, and global health items of interest.
- Developing two interactive animated gallery maps for the <u>AFHSB website</u> highlighting the outbreaks of

- chikungunya in the Western Hemisphere and Ebola in West Africa.
- Participating on the steering committee of the Biosurveillance Indications and Warnings Analytic Community (BIWAC) with interagency partners. BIWAC manages the Wildfire webbased discussion portal for relaying and requesting information from U.S. government sources. In 2017, ARO posted nine queries and made two responses on disease-specific topics.
- Developing up-to-date guidance for detecting and reporting Zika virus, chikungunya, Ebola, and H7N9. ARO distributed this guidance to our partners.
- Developing the gold-standard for tracking and recording Zika virus cases in the MHS beneficiary population; coordinated data flow from each of the services, collated all data, including laboratory and RME data and ad hoc reporting.
- Answering numerous requests for information on specific diseases as well as laboratory testing information and

AFHSB senior leaders attend a briefing on the inter-

active disease health surveillance products the IB staff

created to help CCMDs in force health protection and readiness.

Biosurveillance in the Defense Department

- processes for detecting and reporting specific diseases.
- Participating in Operation EAGLE RESOLVE, CENTCOM exercise to enhance regional and global health surveillance through multilateral military participation in the event of a biological event within the AOR.
- Supporting CCMD exercises as a subject matter expert in epidemiology and event based surveillance by providing significant support in developing exercise scenarios, injects, recommendations and feedback during the Table Top Exercise.
- Participating in interagency policy committees, including the Biosurveillance Sub-Interagency Policy Committee, the Biological Defense Research and Development Subcommittee, and the Foreign Animal Disease Threats Working Group.
- Collaborating daily with the Department of Homeland Security's National Biosurveillance Integration Center on health events. Those interactions included participating in their daily and weekly working calls and quarterly meetings.

Presenting several articles and presentations on ARO activities, including presenting, "Surveillance (Local, State, and Federal) and Foodborne Illness Investigations" at the DHA's Military Health Speaker Series and publication of "Integrated Biosurveillance: ARO Products" surveillance maps in ESRI's 2017 "Mapping the Nation: GIS for Good Governance" publication.

The Office of IE assesses biosurveillance needs through evaluation and consultation on the use of existing and potential development of new biosurveillance systems, data, and data sources. Within IE, the Epidemiology Investigations team provides expertise and coordination for large scale public health investigations and consultations that utilize the expertise of AFHSB's other divisions and collaboration among partners within the interagency such as the CDC, WHO, U.S. Department of Homeland Security, U.S. Department of Agriculture, other Defense Department organizations, and non-government U.S. organizations.

IE'S FY17 ACCOMPLISHMENTS INCLUDE:

Implementing a browser-based tool into the daily workflow of AFHSB analysts to visualize RME data and outpatient data from the DMSS.


- Evaluating AFHSB data quality and usefulness (e.g., investigation of coding errors and mapping of codes across the transition from ICD-9 to ICD-10).
- Enhancing ESSENCE. In collaboration with the services, improved the functionality of ESSENCE which brings advanced visualization capability on par with the civilian sector and
- Providing Global Health Engagement (GHE) subject matter expert support to Health Affairs, DHA, and the GCCs, leveraging strategic health engagements with partner nations to enable ministry-level relationships between the Defense Department and the Ministries of Defense of key strategic partners, and supporting intra- and interagency coordination on high-profile health security issues that could have an impact on AFHSB stakeholder's programmatic execution. Key activities:
- Provided staffing, coordination, content, and expertise for Acting Assistant Secretary of Defense for Health Affairs (A/ASD HA) and AFRICOM command surgeon attendance at the Global Health Security Agenda Ministerial Meeting, including the



A naval seaman takes notes during a pandemic influenza isolation exercise aboard Camp Foster in Okinawa, Japan. (Courtesy: U.S. Navy)



A medical support team on Joint Base San Antonio—Fort Sam Houston augmentation class learns how to use Personal Protective Equipment when working in areas contaminated with the Ebola virus during outbreak in West Africa in 2014. (Courtesy: U.S. Air Force)



first-ever defense-focused panel, bringing together experts from the U.S., United Kingdom, and Uganda to discuss the role of the defense sector in health security around the world. The panel was attended by more than 70 people from various partner nations, including the Minister of Health of Uganda, and the Deputy Minister of Health of Liberia

 Supported high-level bilateral military to military strategic dialog between HA and key partners, including the Republic of Korea,

- Indonesia, the United Kingdom, and Italy
- Provided planning, content, coordination, and expertise to A/ ASD HA's GHSA defense sector engagement strategy, working to enable Defense Department and partner nation's MODs to work with civilian and military partners under the GHSA framework to enable strategic GHE activities
- Provided primary subject matter expert support to A/ASD HA's role on the GHSA Interagency

- Review Council, including Policy Coordination meetings convened by the National Security Council
- Provided reachback support to GCCs, OCONUS laboratories, Defense Department teams at U.S. embassies, and other stakeholders on GHE-related issues at the strategic level, enabling improved awareness of key activities and developments in the multilateral and policy space in support of Defense Department priorities.

SPREADING THE NEWS ON MEDICAL SURVEILLANCE

AFHSB PUBLICATIONS

Publications and presentations are used to communicate important findings and occurrences to peers and policymakers, to archive data and information for future reference, and to teach resident physicians and developing scientists. AFHSB staff and partners are strongly encouraged to submit the results of their work to professional meetings and journals, particularly those that are peer reviewed, and to use the development of abstracts, oral presentations, posters, and manuscripts as teaching vehicles. Each year, AFHSB partners submit proposals for collaboration and these usually

provide the background and the basis for the development of internal reports, abstracts, and manuscripts.

In 2017, AFHSB staff and GEIS partners prepared and published manuscripts in peer-reviewed journals and posters for international and national conferences. These papers and presentations helped further our understanding of the risk regarding disease transmission and severity, as well as disease prevention. AFHSB reports and publications are located on its website. A large number of AFHSB projects and protocol studies are initiated

in response to specific questions or needs for data. Many of these projects are done by junior staff members with supervision by senior managers.

Because some of the work done by the AFHSB staff is of great interest to the Defense Department and other government agencies, AFHSB staff is encouraged to consider submission of selected reports to the Defense Technical Information Center, which serves the Department of Defense community as a central resource for scientific and technical information.



AFHSB STAFF PUBLICATIONS & REPORTS

- 1. Bautista CT, Wurapa EK, Sateren WB, Morris SM, Hollingsworth BP, Sanchez JL. Association of bacterial vaginosis with chlamydia and gonorrhea among women in the U.S. Army. *Am J Prev Med*. 2017; 52(5):632–639.
- 2. Bautista CT, Wurapa EK, Sateren WB, Morris SM, Hollingsworth BP, Sanchez JL. Repeat infection with *Neisseria gonorrhoeae* among active duty U.S. Army personnel: a population-based case-series study. *Int J STD & AIDS*. 2017; 28(10):962–968.
- 3. Brundage JF, Williams VF, Stahlman S, McNellis MG. Incidence rates of malignant melanoma in relation to years of military service, overall and in selected military occupational groups, active component, U.S. Armed Forces, 2001–2015. MSMR. 2017;24(2):8–14.
- 4. Bytnar JA, Stahlman S, Ying S. Seizures among active component service members, U.S. Armed Forces, 2007–2016. *MSMR*. 2017;24(12):12–19.
- 5. Chang KS, Kim GH, Ha YR, et al. Monitoring and control of *Aedes albopictus*, a vector of Zika virus, near residences of imported Zika virus patients during 2016 in South Korea. *Am J Trop Med Hyg.* 2018;98(1):166–172
- 6. .Chang KS, Kim HC, Klein TA, Ju YR. Insecticide resistance and cytochrome-P450 activation in unfed and blood-fed laboratory and field populations of *Culex pipiens pallens*. *J Pest Sci.* (2004);2017;90(2):759–771.
- 7. Chen WJ, Milzman JO, Danaher P, Burgess T, Coles C. Burden of influenza-like Illness among military personnel receiving advanced training at Ft. Sam Houston, TX. *Open Forum Infect Dis.* 2017;4(Suppl):S242–S243.
- 8. Clark LL, Stahlman S, Oh GT. Using records of diagnoses from healthcare encounters and laboratory test results to estimate the incidence of norovirus infections, active component, U.S. Armed Forces, 2007–2016: limitations to this approach. *MSMR*. 2017;24(6):16–19.
- 9. Eick-Cost AA, Hu Z, Rohrbeck P, Clark LL. Neuropsychiatric Outcomes After Mefloquine Exposure Among U.S. Military Service Members. *Am J Trop Med Hyg.* 2017;96(1):159–166.
- 10. Ergunay K, Brinkmann A, Litzba N, et al. A novel rhabdovirus, related to Merida virus, in field-collected mosquitoes from Anatolia and Thrace. *Arch Virol*. 2017;162(7):1903–1911.
- 11. Ergunay K, Litzba N, Brinkmann A, et al. Co-circulation of West Nile virus and distinct insect-specific flaviviruses in Turkey. *Parasit Vectors*. 2017;10(1):149.
- 12. Erickson EA, Stahlman S, McNellis MG. Insomnia and motor vehicle accident-related injuries, active component, U.S. Armed Forces, 2007–2016. *MSMR*. 2017;24(12):2–11.
- 13. Fairchok M, Chen WJ, Mor D, et al. Clinical characteristics of parainfluenza virus infection among healthy subjects with influenza-like illness. *Open Forum Infect Dis.* 2017;4(suppl_1):S318.
- 14. Fairchok MP, Chen WJ, Deepika Mor, et al. Epidemiologic risk, influenza subtype, clinical severity and viral shedding as a function of baseline influenza A viral load. Paper presented at IDWeek, San Diego, CA. 2017.
- 15. Foley DH, Klein TA, Kim HC, et al. Seasonal dynamics of Anopheles species at three locations in the Republic of Korea. *J Vector Ecol.* 2017;42(2):335–348.
- 16. Foley DH, Pecor DB. A location-specific spreadsheet for estimating Zika risk and timing for Zika vector surveillance, using US military facilities as an example. *US Army Med Dep J.* 2017 Jan–Jun;(1–17): 34–46.
- 17. Galac MR, Martinez J, Clifford R, et al. Identification of hidden AmpC beta-lactamases in the Military Health System. Paper presented at the American Society of Microbiology Microbe Meeting, New Orleans, LA. 2017.
- 18. Gonwong S, Chuenchitra T, Khantapura P, et al. Nationwide seroprevalence of leptospirosis among young Thai men, 2007–2008. *Am J Trop Med Hyg.* 2017;97(6):1682–1685.
- 19. Guido RM, Stahlman S, Ying S. Fatigue and related comorbidities, active component, U.S. Armed Forces, 2007–2016. *MSMR*. 2017;24(12):23–33.

Spreading the News on Medical Surveillance

- 20. Horby PW, Laurie KL, Cowling BJ, et al., on behalf of the CONSISE Steering Committee. CONSISE statement on the Reporting of Seroepidemiologic Studies for Influenza (ROSES-I statement): an extension of the STROBE statement. *Influenza Other Respir Viruses*. 2017; 11(1):2–14.
- 21. Kim HC, Kim WK, Klein TA, et al. Hantavirus surveillance and genetic diversity targeting small mammals at Camp Humphreys, a US military installation and new expansion site, Republic of Korea. *PLoS One*. 2017;12(4):e0176514.
- 22. Kim HC, Park CU, Kim M, Kim YM, et al. Ticks (Acari: Ixodida: Ixodidae) collected from nest soil and litter of *Synthliboramphus antiquus* on Chilbal Island, Jeollanam Province, Republic of Korea, with the first Korean record of *Ixodes uriae* White. *Syst Appl Acarol*. 2017;22(7):962–967.
- 23. Kim YS, Choi YJ, Lee KM, et al. First isolation of *Rickettsia monacensis* from a patient in South Korea. *Microbiol Immunol*. 2017;61(7):258–263.
- 24. KimHC, Kim MS, Choi KS, et al. Comparison of adult mosquito black-light and light-emitting diode traps at three cowsheds located in malaria-endemic areas of the Republic of Korea. *J Med Entomol.* 2017;54(1):221–228.
- 25. Kocher C, Jiang J, Morrison AC, et al. Serologic evidence of scrub typhus in the Peruvian Amazon. *Emerg Infect Dis*. 2017;23(8):1389–1391.
- 26. Korkusol A, Takhampunya R, Hang J, et al. A novel flavivirus detected in two Aedes spp. collected near the demilitarized zone of the Republic of Korea. *J Gen Virol*. 2017;98(5):1122–1131.
- 27. Kulkarni RH, Galac MR. Determining Vitek accuracy for ampC predictions. Paper presented at the Walter Reed Army Institute of Research summer internship poster symposium, Silver Spring, MD. 2017.
- 28. Lee HR, Koo BS, Kim JT, et al. Molecular epidemiology of avian poxvirus in the Oriental turtle dove (*Streptopelia orientalis*) and the biting midge (*Culicoides arakawae*) in the Republic of Korea. *J Wildl Dis.* 2017;53(4):749–760.
- 29. Lee SH, Kim WK, No JS, et al. Dynamic circulation and genetic exchange of a shrew-borne hantavirus, Imjin virus, in the Republic of Korea. *Sci Rep.* 2017;7:44369.
- 30. Li JH, Gopurenko D, Cai DC, et al. *Culicoides* Latreille biting midges (Diptera: Ceratopogonidae) of the Dongzhaigang mangrove forest, Hainan Province, China. *Zootaxa*. 2017;4227(1):zootaxa.4227.1.2.
- 31. Maina AN, Klein TA, Kim HC, et al. Molecular characterization of novel mosquito-borne Rickettsia spp. from mosquitoes collected at the Demilitarized Zone of the Republic of Korea. *PLoS One.* 2017;12(11):e0188327.
- 32. Mancuso JD, Garges EC, Hickey PW, et al. Outcomes from U.S. military–supported overseas training rotations in tropical medicine and global health, 2006–2015. *Mil Med*. 2017;182(9/10):e1796–e1801.
- 33. Mancuso JD, Hickey PW, Coldren RL, et al. DoD-supported overseas training rotations in tropical medicine and global health, 2000–2015. *Mil Med*. 2017;182(3):e1719–725.
- 34. Mason CJ, Sornsakrin S, Seidman JC, et al. Antibiotic resistance in *Campylobacter* and other diarrheal pathogens isolated from US military personnel deployed to Thailand in 2002-2004: a case-control study. *Trop Dis Travel Med Vaccines*. 2017;3:13.
- 35. Masterson J, Naples J, LaCour M, et al. Reporting of Military Health System inpatient antibiotic use to the National Healthcare Safety Network. Paper presented at the Armed Forces Infectious Diseases Symposium on Antimicrobial Resistance. 2017.
- 36. Morrison BJ, Roman JA, Luke TC, et al. Antibody-dependent NK cell degranulation as a marker for assessing antibody-dependent cytotoxicity against pandemic 2009 influenza A(H1N1) infection in human plasma and influenza-vaccinated transchromosomic bovine intravenous immunoglobulin therapy. *J Virol Methods*. 2017;248:7–18.
- 37. Mullins KE, Hang J, Clifford RJ, et al. Whole-genome analysis of *Bartonella ancashensis*, a novel pathogen causing Verruga Peruana, rural Ancash region, Peru. *Emerg Infect Dis*. 2017;23(3):430–438.
- 38. Noh Y, Lee YS, Kim HC, et al. Molecular detection of Rickettsia species in ticks collected from the southwestern provinces of the Republic of Korea. *Parasit Vectors*. 2017;10(1):20.

- 39. O'Donnell FL, Stahlman S, Oetting AA. Update: Cold weather injuries, active and reserve components, U.S. Armed Forces, July 2012–June 2017. *MSMR*. 2017;24(10):12–21.
- 40. O'Donnell FL, Stahlman S, Oh GT. Incidence of Campylobacter intestinal infections, active component, U.S. Armed Forces, 2007–2016. *MSMR*. 2017;24(6):2–5.
- 41. O'Donnell FL, Stahlman S, Taubman SB. Brief report: Selected demographic and service characteristics of the U.S. Armed Forces, active and reserve components, 2001, 2009, and 2016. MSMR. 2017;24(1):19–23.
- 42. Oncu C, Brinkmann A, Gunay F, et al. West Nile virus, Anopheles flavivirus, a novel flavivirus as well as Merida-like rhabdovirus Turkey in field-collected mosquitoes from Thrace and Anatolia. *Infect Genet Evol.* 2017;57:36–45.
- 43. Ottichilo RK, Polyak CS, Guyah B, et al. Malaria parasitemia and parasite density in antiretroviral-treated HIV-infected adults following discontinuation of cotrimoxazole prophylaxis. *J Infect Dis*. 2017;215(1):88–94.
- 44. Plant EP, Fredell LJ, Hatcher BA, et al. Different repeat annual influenza vaccinations improve the antibody response to drifted influenza strains. *Sci Rep.* 2017;7(1):5258
- 45. Pollett S, Althouse BM, Forshey B, Rutherford GW, Jarman RG. Internet-based biosurveillance methods for vector-borne diseases: Are they novel public health tools or just novelties? *PLoS Negl Trop Dis*. 2017;11(11):e0005871.
- 46. Rakotonanahary RJ, Harrison A, Maina AN, et al. Molecular and serological evidence of flea-associated typhus group and spotted fever group rickettsial infections in Madagascar. *Parasit Vectors*. 2017;10(1):125.
- 47. Reaves EJ, Valle R, Chandrasekera RM, et al. Use of bibliometric analysis to assess the scientific productivity and impact of the Global Emerging Infections Surveillance and Response System Program, 2006–2012. *Mil Med*. 2017;182(5):e1749–e1756.
- 48. Reeves WK, Miller MM, Bayik O, Chapman L. Operational mosquito and vector-borne diseases surveillance at Incirlik Air Base, Turkey. *US Army Med Dep J.* 2017;(1-17):86–89.
- 49. Roth A. Comparative analysis of molecular methods for the detection of antibiotic resistant infections. Paper presented at the American Society of Microbiology Microbe Meeting, New Orleans, LA. 2017.
- 50. Rowlinson E, Dueger E, Mansour A, et al. Incidence and etiology of hospitalized acute respiratory infections in the Egyptian Delta. *Influenza Other Respir Viruses*. 2017;11(1):23–32.
- 51. Rueda LM, Kim HC, Chong ST, Klein TA, Debboun M. Biosurveillance and morphological variations of larvae and pupae of common malaria vectors, Anopheles (Anopheles) Hyrcanus group species in the Republic of Korea. *US Army Med Dep J.* 2017;(1-17):47–54.
- 52. Satterly NG, Voorhees MA, Ames AD, Schoepp, RJ. Comparison of MagPix assays and enzyme-linked immunosorbent assay for detection of hemorrhagic fever viruses. *J Clin Microbiol*. 2017;55(1):68–78.
- 53. Serichantalergs O, Ruekit S, Pandey P, et al. Incidence of *Campylobacter concisus* and *C. ureolyticus* in traveler's diarrhea cases and asymptomatic controls in Nepal and Thailand. *Gut Pathog.* 2017;9:47.
- 54. Shoubaki LA, DeMarcus L. Surveillance snapshot: Influenza vaccine effectiveness, U.S. European Command, as estimated by the Department of Defense Global, Laboratory-Based Influenza Surveillance Program, 2016–2017 influenza season. *MSMR*. 2017;24(10):22.
- 55. Stahlman S, Garges EC, Ying S, Clark LL. Rates of Chlamydia trachomatis infections across the deployment cycle, active component, U.S. Armed Forces, 2008–2015. MSMR. 2017;24(1):12–18.
- 56. Stahlman S, Oetting A. Age-period-cohort analysis of colorectal cancer, service members aged 20–59 years, active component, U.S. Armed Forces, 1997–2016. *MSMR*. 2017;24(7):12–19.
- 57. Stahlman S, Oetting AA. Sexually transmitted infections, active component, U.S. Armed Forces, 2007-2016. *MSMR*. 2017;24(9):15–22.
- 58. Stahlman S, Williams VF, Hunt DJ, Kwon PO. Viral hepatitis C, active component, U.S. military service members and beneficiaries, 2008–2016. *MSMR*. 2017;24(5):12–17.
- 59. Stahlman S, Williams VF, Oetting AA. Viral hepatitis A, active component, U.S. Armed Forces, 2007–2016. *MSMR*. 2017;24(5):2–5.

Spreading the News on Medical Surveillance

- 60. Stahlman S, Williams VF, Oetting AA. Viral hepatitis B, active component, U.S. Armed Forces, 2007–2016. *MSMR*. 2017;24(5):6–11.
- 61. Stahlman S, Williams VF, Oh GT, Millar EV, Bennett JW. Skin and soft tissue infections, active component, U.S. Armed Forces, 2013–2016. *MSMR*. 2017;24(7):2–11.
- 62. Stahlman S, Williams VF, Taubman SB. Incidence and burden of gynecologic disorders, active component service women, U.S. Armed Forces, 2012–2016. MSMR. 2017;24(11):30–38.
- 63. Stahlman S, Williams VF, Taubman SB. Incident diagnoses of leishmaniasis, active and reserve components, U.S. Armed Forces, 2001–2016. *MSMR*. 2017;24(2):2–7.
- 64. Stahlman S, Witkop CT, Clark LL, Taubman SB. Complications and care related to pregnancy, labor, and delivery among active component service women, U.S. Armed Forces, 2012–2016. MSMR. 2017;24(11):22–29.
- 65. Stahlman S, Witkop CT, Clark LL, Taubman SB. Contraception among active component service women, U.S. Armed Forces, 2012–2016. MSMR. 2017;24(11):10–21.
- 66. Stahlman S, Witkop CT, Clark LL, Taubman SB. Pregnancies and live births, active component service women, U.S. Armed Forces, 2012–2016. *MSMR*. 2017;24(11):2–9.
- 67. Stahlman S. Brief report: Use of ICD-10 code A51.31 (condyloma latum) for identifying cases of secondary syphilis. *MSMR*. 2017;24(9):23.
- 68. Takhampunya R, Kim HC, Chong ST, et al. Francisella-Like endosymbiont detected in Haemaphysalis ticks (Acari: Ixodidae) from the Republic of Korea. *J Med Entomol.* 2017;54(6):1735–1742.
- 69. Toure E, Eick-Cost AA, Hawksworth AW, et al. Brief report: Mid-season influenza vaccine effectiveness estimates for the 2016–2017 influenza season. *MSMR*. 2017;24(8):17–19.
- 70. Velasco JM, Valderama MT, Peacock T, et al. Carbapenemase-producing Enterobacteriaceae and nonfermentative bacteria, the Philippines, 2013–2016. *Emerg Infect Dis.* 2017;23(9):1597–1598.
- 71. Wadegu M, Wamunyokoli F, Osanjo G. et al. Molecular surveillance of adamantane resistance among human influenza A viruses isolated in four epidemic seasons in Kenya. *African J Pharmacol Therapeutics*. 2016;5(3):181–192.
- 72. Williams VF, Stahlman S, Fan M. Measles, mumps, rubella, and varicella among service members and other beneficiaries of the Military Health System, 2010–2016. MSMR. 2017;24(10):2–11.
- 73. Williams VF, Stahlman S, Hu Z. Diabetes mellitus, active component, U.S. Armed Forces, 2008–2015. *MSMR*. 2017;24(1):8–11.
- 74. Williams VF, Stahlman S, Hunt DJ, O'Donnell FL. Diagnoses of traumatic brain injury not clearly associated with deployment, active component, U.S. Armed Forces, 2001–2016. MSMR. 2017;24(3):2–8.
- 75. Williams VF, Stahlman S, McNellis MG. Brief report: *Tinea pedis*, active component, U.S. Armed Forces, 2000–2016. *MSMR*. 2017;24(5):19–21.
- 76. Williams VF, Stahlman S, Oh GT. Incidence of *Escherichia coli* intestinal infections, active component, U.S. Armed Forces, 2007–2016. MSMR. 2017;24(6):20–25.
- 77. Williams VF, Stahlman S, Oh GT. Incidence of nontyphoidal Salmonella intestinal infections, active component, U.S. Armed Forces, 2007–2016. *MSMR*. 2017;24(6):6–10.
- 78. Williams VF, Stahlman S, Oh GT. Incidence of Shigella intestinal infections, active component, U.S. Armed Forces, 2007–2016. MSMR. 2017;24(6):11–15.
- 79. Williams VF, Stahlman S, Oh GT. Medical evacuations, active and reserve components, U.S. Armed Forces, 2013–2015. MSMR. 2017;24(2):15–21.
- 80. Williams VF, Stahlman S, Ying S. Multiple sclerosis among service members of the active and reserve components of the U.S. Armed Forces and among other beneficiaries of the Military Health System, 2007–2016. MSMR. 2017;24(8):2–11.
- 81. Zorrilla V, De Los Santos MB, Espada L, et al. Distribution and identification of sand flies naturally infected with Leishmania from the Southeastern Peruvian Amazon. *PLoS Negl Trop Dis.* 2017;11(11):e0006029.

ACRONYMS

AFHSB Armed Forces Health Surveillance Branch AFI acute febrile illness AFMR Air Force Mortality Registry AFRICOM U.S. Africa Command AFRIMS U.S. Armed Forces Research Institute of Medic Sciences AMR antimicrobial resistance ARO Office of Alert and Response Operations BAACH Brian Allgood Army Community Hospital BIWAC Biosurveillance Indications and Warnings Analytic Community CCMD Combatant Command CDC Centers for Disease Control and Prevention CENTCOM U.S. Central Command CR carbapenem-resistant CSA Combat Support Agency DHA Defense Health Agency DMED Defense Medical Epidemiology Database DMSS Defense Medical Surveillance System DMTS Data Management and Technical Support DoD Department of Defense DoD-GEIS DoD Global Emerging Infections Surveillance Response System DODSR Department of Defense Serum Repository DRSi Disease Reporting System internet E&A Epidemiology and Analysis ECBC Edgewood Chemical Biological Center EDC EpiData Center EI enteric infection EID emerging infectious disease EPEC enteropathogenic E. coli ESSENCE Electronic Surveillance System for the Early Not fication of Community-based Epidemics EUCOM U.S. European Command FDA U.S. Food and Drug Administration FHP force health protection GAO Government Accountability Office GCC Geographic Combatant Command GEIS Global Emerging Infections Surveillance	th
AFI AFMR Air Force Mortality Registry AFRICOM U.S. Africa Command U.S. Armed Forces Research Institute of Medic Sciences AMR Antimicrobial resistance ARO Office of Alert and Response Operations BAACH Brian Allgood Army Community Hospital BIWAC Biosurveillance Indications and Warnings Analytic Community CCMD Combatant Command CDC Centers for Disease Control and Prevention CENTCOM U.S. Central Command CR carbapenem-resistant CSA Combat Support Agency DHA Defense Health Agency DMED Defense Medical Epidemiology Database DMSS Defense Medical Surveillance System DMTS Data Management and Technical Support DoD Department of Defense DoD-GEIS DoD Global Emerging Infections Surveillance Response System DDDSR Department of Defense Serum Repository DRSi Disease Reporting System internet E&A Epidemiology and Analysis ECBC Edgewood Chemical Biological Center EI enteric infection EID emerging infectious disease EPEC enteropathogenic E. coli ESSENCE Electronic Surveillance System for the Early Not fication of Community-based Epidemics EUCOM U.S. European Command FDA U.S. Food and Drug Administration FHP force health protection FVBI febrile and vector-borne infection GAO Government Accountability Office GCC Geographic Combatant Command GEIS Global Emerging Infections Surveillance	
AFMR Air Force Mortality Registry AFRICOM U.S. Africa Command U.S. Africa Command U.S. Armed Forces Research Institute of Medic Sciences AMR antimicrobial resistance ARO Office of Alert and Response Operations BAACH Brian Allgood Army Community Hospital BIWAC Biosurveillance Indications and Warnings Analytic Community CCMD Combatant Command CDC Centers for Disease Control and Prevention CENTCOM U.S. Central Command CR carbapenem-resistant CSA Combat Support Agency DHA Defense Medical Epidemiology Database DMSS Defense Medical Surveillance System DMTS Data Management and Technical Support DoD Department of Defense DoD-GEIS DoD Global Emerging Infections Surveillance Response System DODSR Department of Defense Serum Repository DRSi Disease Reporting System internet E&A Epidemiology and Analysis ECBC Edgewood Chemical Biological Center EID emerging infectious disease EPEC enteropathogenic E. coli ESSENCE Electronic Surveillance System for the Early Not fication of Community-based Epidemics EUCOM U.S. European Command FDA U.S. Food and Drug Administration FHP force health protection GAO Government Accountability Office GCC Geographic Combatant Command GEIS Global Emerging Infections Surveillance	
AFRICOM AFRIMS U.S. Armed Forces Research Institute of Medic Sciences AMR antimicrobial resistance ARO Office of Alert and Response Operations BAACH Brian Allgood Army Community Hospital Biosurveillance Indications and Warnings Analytic Community CCMD Combatant Command CDC Centers for Disease Control and Prevention CENTCOM U.S. Central Command CR carbapenem-resistant CSA Combat Support Agency DHA Defense Health Agency DMED Defense Medical Epidemiology Database DMSS Defense Medical Surveillance System DMTS Data Management and Technical Support DoD Department of Defense DoD-GEIS DoD Global Emerging Infections Surveillance Response System DoDSR Department of Defense Serum Repository DRSi Disease Reporting System internet E&A Epidemiology and Analysis ECBC Edgewood Chemical Biological Center EDC EpiData Center EI enteric infection EID emerging infectious disease EPEC enteropathogenic E. coli ESSENCE Electronic Surveillance System for the Early Not fication of Community-based Epidemics EUCOM U.S. European Command FDA U.S. Food and Drug Administration FHP force health protection FVBI febrile and vector-borne infection GAO Government Accountability Office GCC Geographic Combatant Command GEIS Global Emerging Infections Surveillance	
AFRIMS U.S. Armed Forces Research Institute of Medic Sciences AMR antimicrobial resistance ARO Office of Alert and Response Operations BAACH Brian Allgood Army Community Hospital BIWAC Biosurveillance Indications and Warnings Analytic Community CCMD Combatant Command CDC Centers for Disease Control and Prevention CENTCOM U.S. Central Command CR carbapenem-resistant CSA Combat Support Agency DHA Defense Health Agency DMED Defense Medical Epidemiology Database DMSS Defense Medical Surveillance System DMTS Data Management and Technical Support DoD Department of Defense DoD-GEIS DoD Global Emerging Infections Surveillance Response System DoDSR Department of Defense Serum Repository DRSi Disease Reporting System internet E&A Epidemiology and Analysis ECBC Edgewood Chemical Biological Center EDC EpiData Center EI enteric infection EID emerging infectious disease EPEC enteropathogenic E. coli ESSENCE Electronic Surveillance System for the Early Not fication of Community-based Epidemics EUCOM U.S. European Command FDA U.S. Food and Drug Administration FHP force health protection FVBI febrile and vector-borne infection GAO Government Accountability Office GCC Geographic Combatant Command GEIS Global Emerging Infections Surveillance	
ARO Office of Alert and Response Operations BAACH Brian Allgood Army Community Hospital BIWAC Biosurveillance Indications and Warnings Analytic Community CCMD Combatant Command CDC Centers for Disease Control and Prevention CENTCOM U.S. Central Command CR carbapenem-resistant CSA Combat Support Agency DHA Defense Health Agency DMED Defense Medical Epidemiology Database DMSS Defense Medical Surveillance System DMTS Data Management and Technical Support DoD Department of Defense DoD-GEIS DoD Global Emerging Infections Surveillance Response System DODSR Department of Defense Serum Repository DRSi Disease Reporting System internet E&A Epidemiology and Analysis ECBC Edgewood Chemical Biological Center EDC EpiData Center EI enteric infection EID emerging infectious disease EPEC enteropathogenic E. coli ESSENCE Electronic Surveillance System for the Early Not fication of Community-based Epidemics EUCOM U.S. European Command FDA U.S. Food and Drug Administration FHP force health protection FVBI febrile and vector-borne infection GAO Government Accountability Office GCC Geographic Combatant Command GEIS Global Emerging Infections Surveillance	al
BAACH BIWAC Biosurveillance Indications and Warnings Analytic Community CCMD Combatant Command CDC Centers for Disease Control and Prevention CENTCOM U.S. Central Command CR carbapenem-resistant CSA Combat Support Agency DHA Defense Health Agency DMED Defense Medical Epidemiology Database DMSS Defense Medical Surveillance System DMTS Data Management and Technical Support DoD Department of Defense DoD-GEIS DOD Global Emerging Infections Surveillance Response System DoDSR Department of Defense Serum Repository DRSi Disease Reporting System internet E&A Epidemiology and Analysis ECBC Edgewood Chemical Biological Center EDC EpiData Center EI enteric infection EID emerging infectious disease EPEC enteropathogenic E. coli ESSENCE Electronic Surveillance System for the Early Not fication of Community-based Epidemics EUCOM U.S. European Command FDA U.S. Food and Drug Administration FHP force health protection FVBI febrile and vector-borne infection GAO Government Accountability Office GCC Geographic Combatant Command GEIS Global Emerging Infections Surveillance	
BAACH BIWAC Biosurveillance Indications and Warnings Analytic Community CCMD Combatant Command CDC Centers for Disease Control and Prevention CENTCOM U.S. Central Command CR carbapenem-resistant CSA Combat Support Agency DHA Defense Health Agency DMED Defense Medical Epidemiology Database DMSS Defense Medical Surveillance System DMTS Data Management and Technical Support DoD Department of Defense DoD-GEIS DOD Global Emerging Infections Surveillance Response System DoDSR Department of Defense Serum Repository DRSi Disease Reporting System internet E&A Epidemiology and Analysis ECBC Edgewood Chemical Biological Center EDC EpiData Center EI enteric infection EID emerging infectious disease EPEC enteropathogenic E. coli ESSENCE Electronic Surveillance System for the Early Not fication of Community-based Epidemics EUCOM U.S. European Command FDA U.S. Food and Drug Administration FHP force health protection FVBI febrile and vector-borne infection GAO Government Accountability Office GCC Geographic Combatant Command GEIS Global Emerging Infections Surveillance	
BIWAC Biosurveillance Indications and Warnings Analytic Community CCMD Combatant Command CDC Centers for Disease Control and Prevention CENTCOM U.S. Central Command CR carbapenem-resistant CSA Combat Support Agency DHA Defense Health Agency DMED Defense Medical Epidemiology Database DMSS Defense Medical Surveillance System DMTS Data Management and Technical Support DoD Department of Defense DoD-GEIS DoD Global Emerging Infections Surveillance Response System DoDSR Department of Defense Serum Repository DRSi Disease Reporting System internet E&A Epidemiology and Analysis ECBC Edgewood Chemical Biological Center EDC EpiData Center EI enteric infection EID emerging infectious disease EPEC enteropathogenic E. coli ESSENCE Electronic Surveillance System for the Early Not fication of Community-based Epidemics EUCOM U.S. European Command FDA U.S. Food and Drug Administration FHP force health protection FVBI febrile and vector-borne infection GAO Government Accountability Office GCC Geographic Combatant Command GEIS Global Emerging Infections Surveillance	
CCMD Combatant Command CDC Centers for Disease Control and Prevention CENTCOM U.S. Central Command CR carbapenem-resistant CSA Combat Support Agency DHA Defense Health Agency DMED Defense Medical Epidemiology Database DMSS Defense Medical Surveillance System DMTS Data Management and Technical Support DOD Department of Defense DOD-GEIS DOD Global Emerging Infections Surveillance Response System DODSR Department of Defense Serum Repository DRSi Disease Reporting System internet E&A Epidemiology and Analysis ECBC Edgewood Chemical Biological Center EDC EpiData Center EI enteric infection EID emerging infectious disease EPEC enteropathogenic E. coli ESSENCE Electronic Surveillance System for the Early Not fication of Community-based Epidemics EUCOM U.S. European Command FDA U.S. Food and Drug Administration FHP force health protection FVBI febrile and vector-borne infection GAO Government Accountability Office GCC Geographic Combatant Command GEIS Global Emerging Infections Surveillance	
CDC Centers for Disease Control and Prevention CENTCOM U.S. Central Command CR carbapenem-resistant CSA Combat Support Agency DHA Defense Health Agency DMED Defense Medical Epidemiology Database DMSS Defense Medical Surveillance System DMTS Data Management and Technical Support DoD Department of Defense DoD-GEIS DoD Global Emerging Infections Surveillance Response System DODSR Department of Defense Serum Repository DRSi Disease Reporting System internet E&A Epidemiology and Analysis ECBC Edgewood Chemical Biological Center EI enteric infection EID emerging infectious disease EPEC enteropathogenic E. coli ESSENCE Electronic Surveillance System for the Early Not fication of Community-based Epidemics EUCOM U.S. European Command FDA U.S. Food and Drug Administration FHP force health protection FVBI febrile and vector-borne infection GAO Government Accountability Office GCC Geographic Combatant Command GEIS Global Emerging Infections Surveillance	
CENTCOM U.S. Central Command CR carbapenem-resistant CSA Combat Support Agency DHA Defense Health Agency DMED Defense Medical Epidemiology Database DMSS Defense Medical Surveillance System DMTS Data Management and Technical Support DoD Department of Defense DoD-GEIS DoD Global Emerging Infections Surveillance Response System DoDSR Department of Defense Serum Repository DRSi Disease Reporting System internet E&A Epidemiology and Analysis ECBC Edgewood Chemical Biological Center EDC EpiData Center EI enteric infection EID emerging infectious disease EPEC enteropathogenic E. coli ESSENCE Electronic Surveillance System for the Early Not fication of Community-based Epidemics EUCOM U.S. European Command FDA U.S. Food and Drug Administration FHP force health protection FVBI febrile and vector-borne infection GAO Government Accountability Office GCC Geographic Combatant Command GEIS Global Emerging Infections Surveillance	
CR Carbapenem-resistant CSA Combat Support Agency DHA Defense Health Agency DMED Defense Medical Epidemiology Database DMSS Defense Medical Surveillance System DMTS Data Management and Technical Support DoD Department of Defense DoD-GEIS DoD Global Emerging Infections Surveillance Response System DoDSR Department of Defense Serum Repository DRSi Disease Reporting System internet E&A Epidemiology and Analysis ECBC Edgewood Chemical Biological Center EDC EpiData Center EI enteric infection EID emerging infectious disease EPEC enteropathogenic E. coli ESSENCE Electronic Surveillance System for the Early Not fication of Community-based Epidemics EUCOM U.S. European Command FDA U.S. Food and Drug Administration FHP force health protection FVBI febrile and vector-borne infection GAO Government Accountability Office GCC Geographic Combatant Command GEIS Global Emerging Infections Surveillance	
CSA Combat Support Agency DHA Defense Health Agency DMED Defense Medical Epidemiology Database DMSS Defense Medical Surveillance System DMTS Data Management and Technical Support DoD Department of Defense DoD-GEIS DoD Global Emerging Infections Surveillance Response System DoDSR Department of Defense Serum Repository DRSi Disease Reporting System internet E&A Epidemiology and Analysis ECBC Edgewood Chemical Biological Center EDC EpiData Center EI enteric infection EID emerging infectious disease EPEC enteropathogenic E. coli ESSENCE Electronic Surveillance System for the Early Notication of Community-based Epidemics EUCOM U.S. European Command FDA U.S. Food and Drug Administration FHP force health protection FVBI febrile and vector-borne infection GAO Government Accountability Office GCC Geographic Combatant Command GEIS Global Emerging Infections Surveillance	
DHA Defense Health Agency DMED Defense Medical Epidemiology Database DMSS Defense Medical Surveillance System DMTS Data Management and Technical Support DoD Department of Defense DoD-GEIS DOD Global Emerging Infections Surveillance Response System DODSR Department of Defense Serum Repository DRSi Disease Reporting System internet E&A Epidemiology and Analysis ECBC Edgewood Chemical Biological Center EDC EpiData Center EI enteric infection EID emerging infectious disease EPEC enteropathogenic E. coli ESSENCE Electronic Surveillance System for the Early Not fication of Community-based Epidemics EUCOM U.S. European Command FDA U.S. Food and Drug Administration FHP force health protection FVBI febrile and vector-borne infection GAO Government Accountability Office GCC Geographic Combatant Command GEIS Global Emerging Infections Surveillance	
DMED Defense Medical Epidemiology Database DMSS Defense Medical Surveillance System DMTS Data Management and Technical Support DoD Department of Defense DoD-GEIS DoD Global Emerging Infections Surveillance Response System DoDSR Department of Defense Serum Repository DRSi Disease Reporting System internet E&A Epidemiology and Analysis ECBC Edgewood Chemical Biological Center EDC EpiData Center EI enteric infection EID emerging infectious disease EPEC enteropathogenic E. coli ESSENCE Electronic Surveillance System for the Early Not fication of Community-based Epidemics EUCOM U.S. European Command FDA U.S. Food and Drug Administration FHP force health protection FVBI febrile and vector-borne infection GAO Government Accountability Office GCC Geographic Combatant Command GEIS Global Emerging Infections Surveillance	
DMSS Defense Medical Surveillance System DMTS Data Management and Technical Support DoD Department of Defense DoD-GEIS DoD Global Emerging Infections Surveillance Response System DoDSR Department of Defense Serum Repository DRSi Disease Reporting System internet E&A Epidemiology and Analysis ECBC Edgewood Chemical Biological Center EDC EpiData Center EI enteric infection EID emerging infectious disease EPEC enteropathogenic E. coli ESSENCE Electronic Surveillance System for the Early Not fication of Community-based Epidemics EUCOM U.S. European Command FDA U.S. Food and Drug Administration FHP force health protection FVBI febrile and vector-borne infection GAO Government Accountability Office GCC Geographic Combatant Command GEIS Global Emerging Infections Surveillance	
DMTS Data Management and Technical Support DoD Department of Defense DoD-GEIS DoD Global Emerging Infections Surveillance Response System DoDSR Department of Defense Serum Repository DRSi Disease Reporting System internet E&A Epidemiology and Analysis ECBC Edgewood Chemical Biological Center EDC EpiData Center EI enteric infection EID emerging infectious disease EPEC enteropathogenic E. coli ESSENCE Electronic Surveillance System for the Early Not fication of Community-based Epidemics EUCOM U.S. European Command FDA U.S. Food and Drug Administration FHP force health protection FVBI febrile and vector-borne infection GAO Government Accountability Office GCC Geographic Combatant Command GEIS Global Emerging Infections Surveillance	
DoD Department of Defense DoD-GEIS DoD Global Emerging Infections Surveillance Response System DoDSR Department of Defense Serum Repository DRSi Disease Reporting System internet E&A Epidemiology and Analysis ECBC Edgewood Chemical Biological Center EDC EpiData Center EI enteric infection EID emerging infectious disease EPEC enteropathogenic E. coli ESSENCE Electronic Surveillance System for the Early Not fication of Community-based Epidemics EUCOM U.S. European Command FDA U.S. Food and Drug Administration FHP force health protection FVBI febrile and vector-borne infection GAO Government Accountability Office GCC Geographic Combatant Command GEIS Global Emerging Infections Surveillance	
DoD-GEIS DoD Global Emerging Infections Surveillance Response System DoDSR Department of Defense Serum Repository DRSi Disease Reporting System internet E&A Epidemiology and Analysis ECBC Edgewood Chemical Biological Center EDC EpiData Center EI enteric infection EID emerging infectious disease EPEC enteropathogenic E. coli ESSENCE Electronic Surveillance System for the Early Not fication of Community-based Epidemics EUCOM U.S. European Command FDA U.S. Food and Drug Administration FHP force health protection FVBI febrile and vector-borne infection GAO Government Accountability Office GCC Geographic Combatant Command GEIS Global Emerging Infections Surveillance	
Response System DoDSR Department of Defense Serum Repository DRSi Disease Reporting System internet E&A Epidemiology and Analysis ECBC Edgewood Chemical Biological Center EDC EpiData Center EI enteric infection EID emerging infectious disease EPEC enteropathogenic E. coli ESSENCE Electronic Surveillance System for the Early Not fication of Community-based Epidemics EUCOM U.S. European Command FDA U.S. Food and Drug Administration FHP force health protection FVBI febrile and vector-borne infection GAO Government Accountability Office GCC Geographic Combatant Command GEIS Global Emerging Infections Surveillance	and
DoDSR Department of Defense Serum Repository DRSi Disease Reporting System internet E&A Epidemiology and Analysis ECBC Edgewood Chemical Biological Center EDC EpiData Center EI enteric infection EID emerging infectious disease EPEC enteropathogenic E. coli ESSENCE Electronic Surveillance System for the Early Not fication of Community-based Epidemics EUCOM U.S. European Command FDA U.S. Food and Drug Administration FHP force health protection FVBI febrile and vector-borne infection GAO Government Accountability Office GCC Geographic Combatant Command GEIS Global Emerging Infections Surveillance	
DRSi Disease Reporting System internet E&A Epidemiology and Analysis ECBC Edgewood Chemical Biological Center EDC EpiData Center EI enteric infection EID emerging infectious disease EPEC enteropathogenic E. coli ESSENCE Electronic Surveillance System for the Early Not fication of Community-based Epidemics EUCOM U.S. European Command FDA U.S. Food and Drug Administration FHP force health protection FVBI febrile and vector-borne infection GAO Government Accountability Office GCC Geographic Combatant Command GEIS Global Emerging Infections Surveillance	
E&A Epidemiology and Analysis ECBC Edgewood Chemical Biological Center EDC EpiData Center EI enteric infection EID emerging infectious disease EPEC enteropathogenic E. coli ESSENCE Electronic Surveillance System for the Early Not fication of Community-based Epidemics EUCOM U.S. European Command FDA U.S. Food and Drug Administration FHP force health protection FVBI febrile and vector-borne infection GAO Government Accountability Office GCC Geographic Combatant Command GEIS Global Emerging Infections Surveillance	
ECBC Edgewood Chemical Biological Center EDC EpiData Center EI enteric infection EID emerging infectious disease EPEC enteropathogenic E. coli ESSENCE Electronic Surveillance System for the Early Not fication of Community-based Epidemics EUCOM U.S. European Command FDA U.S. Food and Drug Administration FHP force health protection FVBI febrile and vector-borne infection GAO Government Accountability Office GCC Geographic Combatant Command GEIS Global Emerging Infections Surveillance	
EDC EpiData Center El enteric infection EID emerging infectious disease EPEC enteropathogenic E. coli ESSENCE Electronic Surveillance System for the Early Not fication of Community-based Epidemics EUCOM U.S. European Command FDA U.S. Food and Drug Administration FHP force health protection FVBI febrile and vector-borne infection GAO Government Accountability Office GCC Geographic Combatant Command GEIS Global Emerging Infections Surveillance	
EI enteric infection EID emerging infectious disease EPEC enteropathogenic E. coli ESSENCE Electronic Surveillance System for the Early Not fication of Community-based Epidemics EUCOM U.S. European Command FDA U.S. Food and Drug Administration FHP force health protection FVBI febrile and vector-borne infection GAO Government Accountability Office GCC Geographic Combatant Command GEIS Global Emerging Infections Surveillance	
EID emerging infectious disease EPEC enteropathogenic E. coli ESSENCE Electronic Surveillance System for the Early Not fication of Community-based Epidemics EUCOM U.S. European Command FDA U.S. Food and Drug Administration FHP force health protection FVBI febrile and vector-borne infection GAO Government Accountability Office GCC Geographic Combatant Command GEIS Global Emerging Infections Surveillance	
ESSENCE Electronic Surveillance System for the Early Not fication of Community-based Epidemics EUCOM U.S. European Command FDA U.S. Food and Drug Administration FHP force health protection FVBI febrile and vector-borne infection GAO Government Accountability Office GCC Geographic Combatant Command GEIS Global Emerging Infections Surveillance	
ESSENCE Electronic Surveillance System for the Early Not fication of Community-based Epidemics EUCOM U.S. European Command FDA U.S. Food and Drug Administration FHP force health protection FVBI febrile and vector-borne infection GAO Government Accountability Office GCC Geographic Combatant Command GEIS Global Emerging Infections Surveillance	
EUCOM U.S. European Command FDA U.S. Food and Drug Administration FHP force health protection FVBI febrile and vector-borne infection GAO Government Accountability Office GCC Geographic Combatant Command GEIS Global Emerging Infections Surveillance	ti-
FDA U.S. Food and Drug Administration FHP force health protection FVBI febrile and vector-borne infection GAO Government Accountability Office GCC Geographic Combatant Command GEIS Global Emerging Infections Surveillance	
FHP force health protection FVBI febrile and vector-borne infection GAO Government Accountability Office GCC Geographic Combatant Command GEIS Global Emerging Infections Surveillance	
FVBI febrile and vector-borne infection GAO Government Accountability Office GCC Geographic Combatant Command GEIS Global Emerging Infections Surveillance	
GAO Government Accountability Office GCC Geographic Combatant Command GEIS Global Emerging Infections Surveillance	
GCC Geographic Combatant Command GEIS Global Emerging Infections Surveillance	
GEIS Global Emerging Infections Surveillance	
GHE Global Health Engagement	
GHSA Global Health Security Agenda	
GTD Global Traveler's Diarrhea	
H7N9 avian influenza A (subtype H7N9)	
HAI healthcare-associated infection	
HIV human immunodeficiency virus	
HPV human papilloma virus	
IB Integrated Biosurveillance	
ICD-10-CM International Classification of Diseases, Tenth Revision, Clinical Modification	

ICD-9-CM	International Classification of Diseases, Ninth
ı.	Revision, Clinical Modification
IE	Office of Innovation and Evaluation
IHR	International Health Regulations
ILI	influenza-like-illness
IPL	Institut Pasteur du Laos
LOE	line of effort
LRMC	Landstuhl Regional Medical Center
MDR-TB	multidrug-resistant tuberculosis
MED BDE	Medical Brigade
MERS-CoV MHS	Middle East Respiratory Syndrome–Coronavirus
IVITS	Military Health System
MRSN	Multidrug-resistant organism Repository and Surveillance Network
MSMR	Medical Surveillance Monthly Report
NAMRU-3	Naval Medical Research Unit No. 3
NAMRU-6	Naval Medical Research Unit No. 6
NDM-1	New Delhi metallo-beta-lactamase-1
NECE	National Center of Excellence
NEPMU-2	Navy Environmental Preventive Medicine Unit 2
NHRC	Naval Health Research Center
NMCPHC	Navy and Marine Corps Public Health Center
NMRC	Naval Medical Research Center
NMRC-A	Naval Medical Research Center-Asia
NORTHCOM	U.S. Northern Command
OCONUS	outside the contiguous United States
OEM	Occupational Environmental Medicine
OTSG-PVC	Office of the Surgeon General Pharmacovigilance Center
PACOM	U.S. Pacific Command
PCR	polymerase chain reaction
PHD	Public Health Division
RME	Reportable Medical Event
SAMMC	San Antonio Military Medical Center
SMS	Surveillance Methods and Standards
SOUTHCOM	U.S. Southern Command
SSBP	Surveillance of Suicidal Behavior Publication
TAMC	Tripler Army Medical Center
TBI	traumatic brain injury
TMDS	Theater Medical Data Store
TMDS-MEDS	Theater Medical Data Meds
USAFSAM	U.S. Air Force School of Aerospace Medicine
USAMC	U.S. Army Medical Command
USAMRD-G	U.S. Army Medical Research Directorate–Georgia
USAMRD-K	U.S. Army Medical Research Directorate–Kenya
USAMRIID	U.S. Army Medical Research Institute for Infectious Diseases
USAPHC	U.S. Army Public Health Center
OS/ II TIC	Uniformed Services University of the Health
USU	Sciences
VE	vaccine effectiveness
WHO	World Health Organization
WRAIR	Walter Reed Army Institute of Research



Armed Forces Health Surveillance Branch
7700 Arlington Boulevard, Suite 5101, Falls Church, VA 22042
www.health.mil/AFHSB | www.facebook.com/afhsbpage/ | www.twitter.com/afhsbpage

