

Munson Army Health Center Volume II

Table of Contents

Part	Page
A. Data Call	3
D. Network Insight Assessment Summary (Independent Government Assessment)	7
C. P4I Measures	18
D. JOES-C 12-month Rolling Data	35
E. Base Mission Brief	36
F. Garrison Mission Brief	47
G. MTF Mission Brief	63
H. MTF Portfolio (Full)	77

Part A: 7th MDG Data Call (1 of 4)

Mission Readiness

MTF Name	MTF DMIS ID	Assigned Deployable Capability	Officer	Enlisted	ARC	Civ
Dyess AFB	112	FFBH1-Behavioral Health	1	1	0	0

Medical Hold

# Medical hold beds	Line or medical funded?	How do you execute medical hold?	What is your definition of medical hold?
0	N/A	N/A	N/A

Installation (1 of 2)

Installation Name	MTF DMIS ID	Affiliated Location Name	Affiliated Location DMIS ID	Installation Mission	Medical Units assigned to mission
Dyess AFB	112	7 MDG	112	Base Operaitonal Medicine Clinic	7 MDG - Flight Medicine
Dyess AFB	112	7 MDG	112		7 MDG - Flight Medicine, Family Health
					7 MDG - Medical Emergency Manager, Public Health,
Dyess AFB	112	7 MDG	1117	Air Force Emergency Management	· ·
Dyess Al D	112	7 IVIDO	112	& Anti-terrorism	Response Teams
				Radiation/Nuclear Health and	7 AMDS - Bioenvironmental
Dyess AFB	112	7 MDG	112	Safety Operations	Engineering

Part A: 7th MDG Data Call (2 of 4)

Installation (2 of 2)

Installation Name	MTF DMIS ID	Affiliated Location Name	Affiliated Location DMIS ID	Installation Mission	Medical Units assigned to mission
Dyess AFB	112	7 MDG	112	Occupational health/Industrial Hygiene Operations	7 AMDS - Bioenvironmental Engineering
Dyess AFB	112	7 MDG	112	Food Safety	7 AMDS - Public Health
Dyess AFB	112	7 MDG	112	In Flight Emergency Response	7 AMDS - Flight Medicine
Dyess AFB	112	7 MDG	112	Aerospace Operational Physiology Training	7 AMDS - Aerospace Physiology
Dyess AFB	112	7 MDG	112	Environmental Health Operations	7 AMDS - Bioenvironmental Engineering
Dyess AFB	112	7 MDG	112	Readiness Plans and Operations	7 AMDS - Bioenvironmental Engineering
Dyess AFB	112	7 MDG	112	Community Health	7 AMDS - Public Health
Dyess AFB	112	7 MDG	112	Deployment Clearances	7 AMDS - Public Health
Dyess AFB	112	7 MDG	112	Deployment Clearances	7 AMDS - Public Health
Dyess AFB	112	7 MDG	112	Integrated Operational Support	7 MDOS - Family Health, Mental Health, Physical Therapy
Dyess AFB	112	7 MDG	112	Individual Medical Readiness	7 MDG - Family Health, Flight Med, Women's Health, Optometry, Mental Health, Physical Therapy, Immunizations, Lab, Dental
Dyess AFB	112	7 MDG	112	Flight and Operational Medicine Clinic	7 AMDS - Flight Medicine
Dyess AFB	112	7 MDG	112	Medical Counter-CBRN	7 MDG - Medical Logistics, RMO, Patient Decon, Pharmacy, Lab, Bio, Public Health, Medical Response Teams
Dyess AFB	112	7 MDG	112	Personnel Reliability Program	7 MDG - Flight Medicine, Mental Health, Dental

Part A: 7th MDG Data Call (3 of 4)

Line Mission Elements

		Personnel Assigned Personnel A		Personnel Assigned			MTF Support to Line Medical Staff			
Line Units Served	Unit Mission	Officer	Enlisted	RC	CIV	Officer	Enlisted	RC	CIV	
7 Bomb Wing	USAF B-1B Wing	290	2,799	0	350	2	4	0		Currency, readiness training, backfill, logistics, pharamcy, lab, radiology, credentialing
317 Airlift Wing	USAF C-130 Wing	184	959	0	34	2	4	0		Currency, readiness training, backfill, logistics, pharamcy, lab, radiology, credentialing
489 Bomb Group	USAFR B-1B Group	0	0	62	63	0	0	8	15	Facilities, credentialing, logistics, systems, equipment
77 WPS	USAF Weapons Squadron	16	10	0	1	0	0	0		Currency, readiness training, backfill, logistics, pharamcy, lab, radiology, credentialing
337 TES	USAF Test Evaluation Squadron	13	18	_	7			_	-	
DET/ 53 TMG	USAF Test Management Group	5	0		1	0				
DET 14 ACC TSS	USAF Training Systems Squadron	0	2		2	0	0	_		
DET 20/ 372 TS	USAF Training Squadron	0	21	0	0	0	0	0	0	
DET 4/ 29 TSS	USAF Training Systems Squadron	2	1	0	2	0	0	0	0	
436 TS	USAF Training Squadron	4	26	0	3	0	0		_	
AF LEGAL	USAF Area Defense Council	2	1	0	0	0	0		_	
DET 1	USMC Maintenance Company	0	9	0	0	0	0		_	
111 EN BT	ANG Engineering Battalion	3	11	9	0	0	0			
3 ASOG	Air Support Operations Group	8	14	0	0	0	0			
3 WS	Weather Squadron	8	69	0	0	0	0	0	0	
9 ASOS	Air Support Operations Group	27	161	0	0	0	0	0	0	
Total	Total		4,101	71	463	4	8	8	15	

Part A: 7th MDG Data Call (4 of 4)

Medical Education and Training

Name of Program	Certified DOD New Starts	ONumber in Program	Program Length	Non-Military Users	Associated locations	Comments
Family Practice GME	5	7	2 Years	0	General Hopsital, Luck, New State	N/A
Pharmacy Phase 2	2	4	6 Months	0	Private Hospital, Luck, New State	N/A
Surgery SIM Center	0	0	1 Week	0		N/A
Supporting VA Hospital Surgical Residency	0	2	3 Months	2	Supporting VA Hospital	N/A

Exceptional Family Member Program Summary Report

Cases Summary

MTF Medical Specialties Supporting EMF	Network Specialties Supporting EMF	Number of EFM Supported
Family Health		120
Pediatrics		155
	Pulmonology, Neurology, Surgical Services, Cardiology and Mental Health	367 Families, 472 Patients
	Primary Care	197

Part B: Network Insight Assessment Summary (Independent Government Assessment)



MHS Section 703 Workgroup

Leavenworth Network Assessment Discussion

12 July 2019

Network Assessment: Leavenworth (1 of 2)

Scenario: AHC MUNSON-LEAVENWORTH is an outpatient facility with ambulatory surgery center being evaluated for conversion to a Significant Specialty Outpatient only clinic



Shading is based on population within the zip code and map scale

 100% of Prime, Reliant & Medicare Eligible beneficiaries are living within the 60-minute drive-time boundary for Specialty Care, concentrated around the MTF location

Impacted Beneficiaries:*

Specialty OP: All Prime + Reliant + Medicare Eligible (OP Workload) (MTF Service Area ID)

Specialty OP Beneficiary Category			Outside 60-min*
Prime ¹	15,484	8,566	0
Reliant	675	446	0
Medicare Eligible	2,119	6,746	0
Total	18,279	15,757	0

1: Includes 173 Medicare Eligible Prime beneficiaries

Note: To estimate the geographic market within a 30-minute drive time of the MTF, an average driving speed of 30 MPH was assumed, and thus a 15 mile radius around the Zip code of the MTF was determined as the geographic market

Network Assessment: Leavenworth (2 of 2)

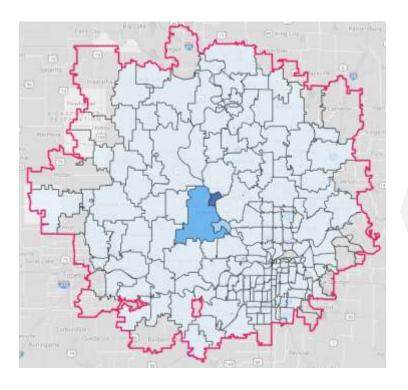
The potential impact of new MHS Beneficiaries on the total population is well below the 10% threshold for both population groups and thus will not materially impact supply and demand of services in the market

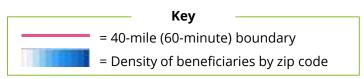
Specialty OP: Prime, Reliant, and Medicare Eligible Population

	Age Group	MHS Target Population	% of Total MHS Target Population	Population Total	% of Population Total	Target Population Introduced
	0 to 4	1,976	5.8%	140,957	6.7%	1.4%
	5 to 14	1,332	3.9%	280,443	13.2%	0.5%
٦	15 to 17	2,699	7.9%	80,982	3.8%	3.3%
ı	18 to 24	3,156	9.3%	191,238	9.0%	1.7%
ı	25 to 34	3,930	11.5%	317,887	15.0%	1.2%
ı	35 to 44	7,815	23.0%	263,677	12.4%	3.0%
_	45 to 64	8,535	25.1%	544,465	25.7%	1.6%
	65 and over	4,593	13.5%	299,775	14.1%	1.5%
	Total	34,036	100.0%	2,119,424	100.00%	1.6%

Leavenworth: Network Adequacy Analysis (1 of 2)

Specialty Care



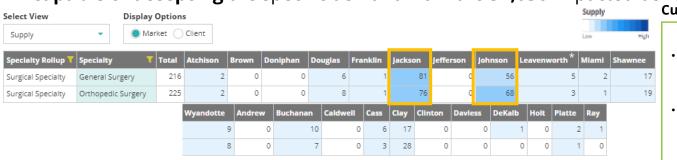


- The above geography represents a 40 mile radius, which was used due to this geography being an urban area
- The identified drive time includes 224 zip codes, eight complete counties (Atchison, Buchanan, Clay, Clinton, Jefferson, Leavenworth, Platte, Wyandotte), and sixteen partial counties (Andrew, Brown, Caldwell, Cass, Daviess, Dekalb, Doniphan, Douglas, Franklin, Holt, Jackson (KS), Jackson (MO), Johnson, Ray, Shawnee)
- Of the 34,036 impacted Specialty care beneficiaries attributed to Leavenworth, 100% are represented within the 40-mile radius boundary around the MTF

Specialty		Number of Physicians
General Surgery	60	106
Orthopedic Surgery	50	126
Grand Total	110	232

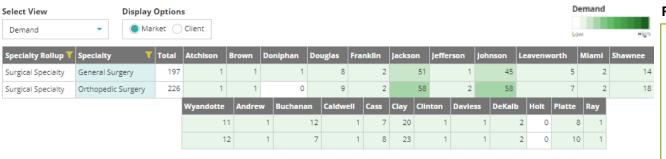
Leavenworth: Network Adequacy Analysis (2 of 2)

The **commercial specialty care network** within the 60-minute drive-time standard **should be capable of accepting** the specific demand from the **34,036** impacted beneficiaries



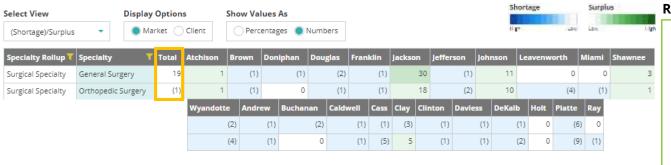
Current Supply (Not Limited to TRICARE)

- The majority of Specialty Care providers in the market are concentrated in Jackson (MO) and Johnson counties
- The MTF is located in Leavenworth county, where ~45% of impacted beneficiaries reside



Forecasted Demand

- Population growth has averaged 6.6% over the last five years (2014 to 2018), but it is projected to only grow 3.3% over the next five years
- Impacted beneficiaries account for 1.6% of the population, and should not drastically affect demand



Resulting Shortage/Surplus

- Across the counties within the 60-minute drive time radius, there is an observed surplus in General Surgery and a slight projected shortage in Orthopedic Surgery
- Given the moderate project growth over the next five years and the minor shortage against current supply, new entrants will likely enter the market for Orthopedic Surgery to reduce the shortage, while General Surgery will likely level off or shrink to adjust for the measurable surplus

Pre-Decisional Document - For Official Use Only

Leavenworth: Targeted Practice Profiles (1 of 3)

Based on the number of General Surgery practices accepting TRICARE or other government-sponsored insurance and limited extended hours of service, only a few providers should meet MHS access standards

General Surgery Practice Profiles

		Average Physicians per Site
Small (1-4)	54	2.4
Medium (5-9)	6	6.2
Grand Total	60	3.0

Practice Name	Monthly Extended Hours
Herman Watson MD PC	3.0
Joseph B Petelin MD Chartered	3.0
,	6.0

Health System Alignment		Number of Physicians
Other	12	50
(Aligned to Multiple Health Systems)	48	56
Grand Total	60	106

Practices without a physician count have either opted to not participate in data.medicare.gov or have declined not to answer survey questions

Hospital Alignment	Number of Practice Sites F	
(Aligned to Multiple Hospitals)	9	15
North Kansas City Hospital	4	14
Mosaic Life Care	3	10
Saint Luke'S Hospital Of Kansas City	1	g
Shawnee Mission Medical Center	5	7
Providence Medical Center	2	7
Centerpoint Medical Center	2	7
Olathe Medical Center	1	(
Menorah Medical Center	6	6
St Mary'S Medical Center	1	5
Saint Lukes North Hospital Barry Road Cam	2	4
Lawrence Memorial Hospital	2	2
Liberty Hospital	1	۷
St Joseph Medical Center	3	۷
Anderson County Hospital	1	2
Sabetha Community Hospital	1	2
Research Medical Center	1	
St Lukes Hospital Of Kansas City	2	
Miami County Medical Center	1	
Mosaic Life Care At St Joseph	1	
University Of Kansas Hospital	1	
Truman Medical Center Hospital Hill	1	
Truman Medical Center Lakewood	1	
Saint Luke'S East Hospital	2	
Overland Park Reg Med Ctr	1	
New Liberty Hospital District	1	
Saint Lukes North Hospital	1	
Cameron Regional Medical Center	1	
Lee'S Summit Medical Center	2	
Grand Total	60	106

Leavenworth: Targeted Practice Profiles (2 of 3)

Based on the number of Orthopedic Surgery practices accepting TRICARE or other governmentsponsored insurance and limited extended hours of service, only a few providers should meet MHS access standards

Orthopedic Surgery Practice Profiles

Practice Site Size	Number of Practice Sites	Average Physicians per Site
Small (1-4)	39	1.7
Medium (5-9)	10	6.8
Large (10+)	1	17.0
Grand Total	50	3.6

Practice Name	Monthly Extended Hours
Army Munson Family Health Ambulatory Surgery	
Center	8.0
Childrens Mercy Hospital Orthopedics	3.0
Gregory L Hummel MD	1.0
Grand Total	12.0

		Number of Physicians
Other	13	55
(Aligned to Multiple Health		
Systems)	37	71
Grand Total	50	126

Hospital Alignment	Number of Practice Sites	Number of Physicians	
North Kansas City Hospital	Tractice Sites	9	31
(Aligned to Multiple Hospitals)		9	18
University Of Kansas Health Sytem		1	17
Shawnee Mission Medical Center		5	14
Ransom Memorial Hospital		1	9
Children'S Mercy Hospital		1	7
Saint Luke'S North Hospital-Smithville		1	6
Kansas City Orthopaedics Institute		1	5
Mosaic Life Care		1	5
Providence Medical Center		2	4
Menorah Medical Center		3	2
Cameron Regional Medical Center		2	2
Research Medical Center		1	2
St Joseph Medical Center		1	1
Centerpoint Medical Center		2	1
Lee'S Summit Medical Center		1	1
Liberty Hospital		1	1
Saint Luke'S Cushing Hospital		1	
University Of Kansas Hospital		1	
Doctors Hospital Llc		1	
Truman Medical Center Hospital Hill		1	
Cabell Huntington Hospital Inc		1	
Overland Park Reg Med Ctr		1	
Kansas City Orthopaedic Institute		2	
Grand Total		50	126

Practices without a physician count have either opted to not participate in data.medicare.gov or have declined not to answer survey questions

Leavenworth: Targeted Practice Profiles (3 of 3)

While ability and willingness to accept TRICARE patients must be confirmed, over half of General Surgery and Orthopedic practitioners in the Leavenworth market are accepting government-sponsored insurance, and many are already contracted to provide services to TRICARE beneficiaries

General Surgery Providers

Likelihood of offering services to	Number of	Sum of
TRICARE members	Sites	Physicians
Contracted with TRICARE	21	31
High Likelihood*	3	3 14
Medium Likelihood	23	60
Low Likelihood	13	3 1
Grand Total	60	106

Orthopedic Surgery Providers

Likelihood of offering services to TRICARE members	Number of Sites	Sum of Physicians
Contracted with TRICARE	2′	67
High Likelihood*	7	7 20
Medium Likelihood	17	7 39
Low Likelihood		5
Grand Total	50	126

Contracted Practice Sample	Specialty
St Joseph Surgical Associates	General Surgery
Dickson-Diveley Orthopaedics	Orthopedic Surgery
The Orthopedic & Sports Medicine Center	Orthopedic Surgery
Mosaic Life Care General Surgery	General Surgery
Lawrence General Surgery	General Surgery
United Surgical Associates	General Surgery
Surgeons Clinic At Liberty Hospital	General Surgery
Mosaic Life Care Breast Care	General Surgery
Surgical Weight Loss Institute Of Kansas City	General Surgery
Surgical Medical Group Of Kansas City	General Surgery
Independence Surgical Clinic	General Surgery
Saint Lukes Northland Surgical Associates	General Surgery
Cameron Regional Medical Center Orthopedics	Orthopedic Surgery
Orthopedics KC Medical Group	Orthopedic Surgery
Mid-America Orthopedics	Orthopedic Surgery
Surgical Associates North East Kansas	General Surgery
Lowe & Freyaldenhoven Mds	General Surgery

Practices without a physician count have either opted to not participate in data.medicare.gov or have declined not to answer survey questions

Currently Contracted - The provider organization has a history of submitting In-Network claims to TRICARE
 High Likelihood* - The provider organization has a history of submitting Out-of-Network claims to TRICARE
 Medium Likelihood - Providers are accepting Medicare and/or Medicaid
 Low Likelihood - The provider organization has a history of not accepting Government Sponsored Health Plan patients

^{*}Note: The current TPA providing claims processing services for the TRICARE FOR LIFE beneficiary designation do not provide and "In-Network" designation during the claims process. These provider claims are marked as Out-of-Network by default

Appendix A

1. Alternate Slides

Network Assessment: Leavenworth

The table below breaks out the potentially impacted TRICARE beneficiaries by county of residence that could potentially be impacted by facility closure

		Kansas							
County	Douglas	Jackson	Jefferson	Brown	Johnson	Leavenworth	Wyandotte	Atchison	Doniphan
Specialty OP (Prime, Reliant,	1,107	33	378	17	5,117	15,401	1,130	199	113
Medicare Eligible)	3%	0%	1%	0%	15%	45%	3%	1%	0%

				Missouri			
County	Clay	Clinton	DeKalb	Jackson	Platte	Andrew	Buchanan
Specialty OP (Prime, Reliant,	2,612	153	50	3,337	2,475	191	1,723
Medicare Eligible)	8%	0%	0%	10%	8%	1%	5%

Primary Geography for Evaluation:

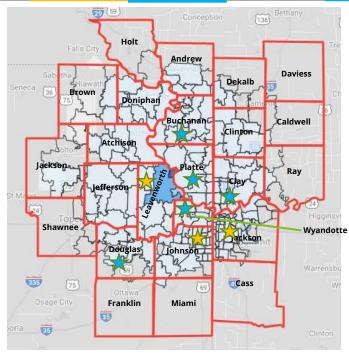
Specialty Care Services:

 Johnson, Leavenworth, Jackson (MO)

Secondary Geography for Evaluation:

Specialty Care Services:

 Douglas, Wyandotte, Clay, Platte, Buchanan



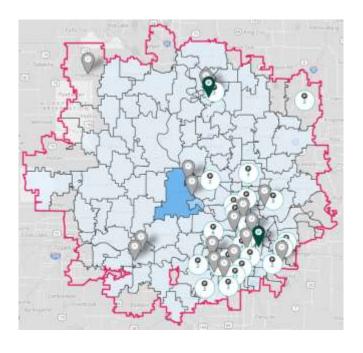
Drive time boundary is the county that encompasses zip codes within drive time radius from MTF

Primary Network Adequacy Evaluation



Leavenworth: Network Adequacy Analysis (1 of 2)

Specialty Care (Option 2)

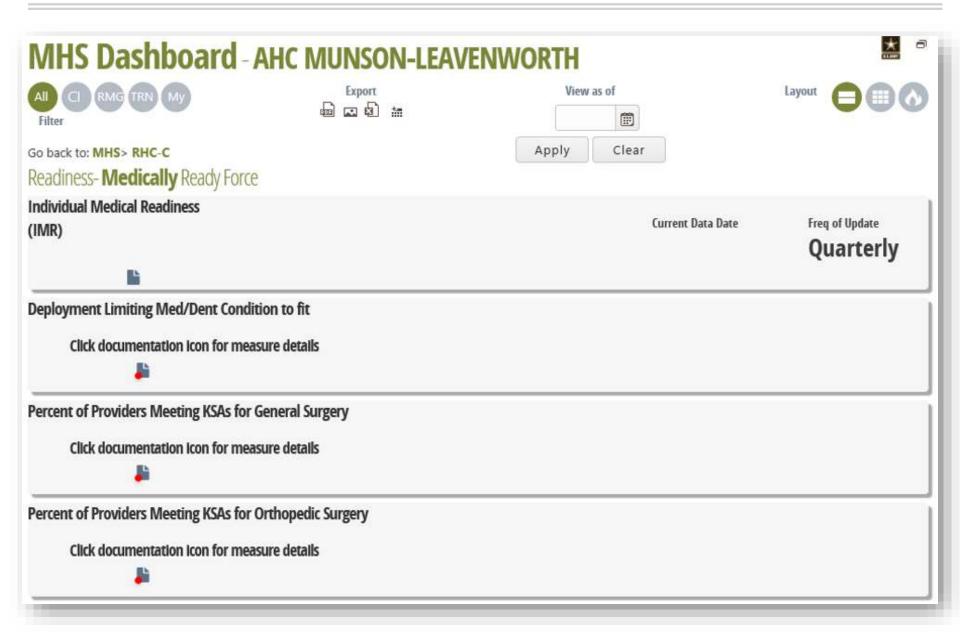


= 40-mile (60-minute) boundary
= Density of beneficiaries by zip code

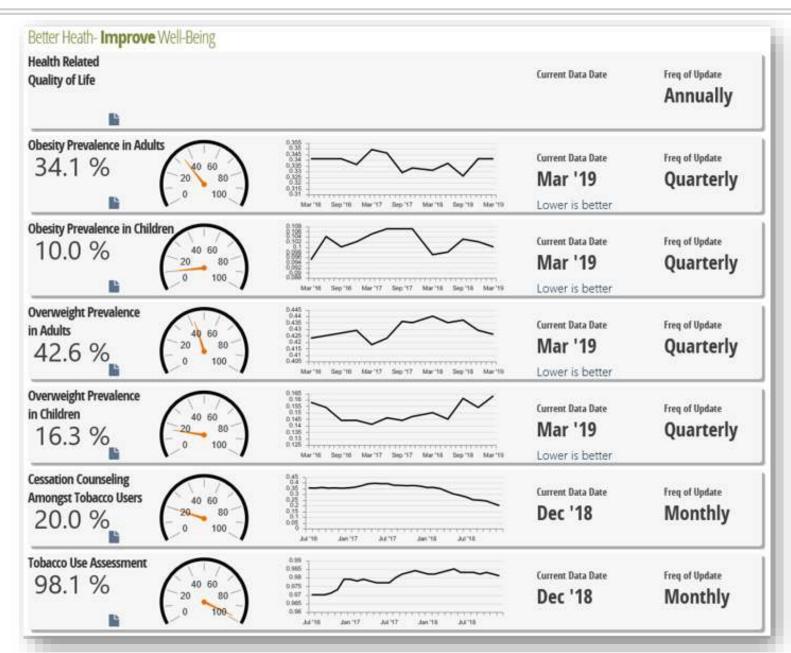
- The above geography represents a 40 mile radius, which was used due to this geography being an urban area
- The identified drive time includes 224 zip codes, eight complete counties (Atchison, Buchanan, Clay, Clinton, Jefferson, Leavenworth, Platte, Wyandotte), and sixteen partial counties (Andrew, Brown, Caldwell, Cass, Daviess, Dekalb, Doniphan, Douglas, Franklin, Holt, Jackson (KS), Jackson (MO), Johnson, Ray, Shawnee)
- Of the 34,036 impacted Specialty care beneficiaries attributed to Leavenworth, 100% are represented within the 40-mile radius boundary around the MTF

		Number of Physicians
General Surgery	60	106
Orthopedic Surgery	50	126
Grand Total	110	232

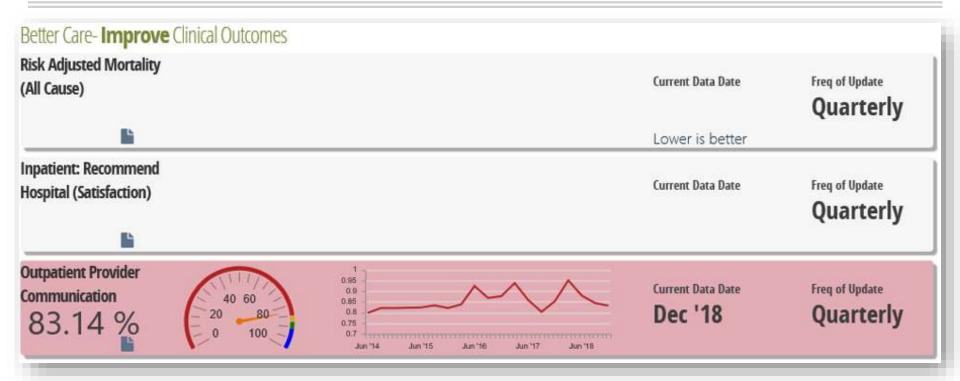
Part C: P4I Measures (1 of 17)



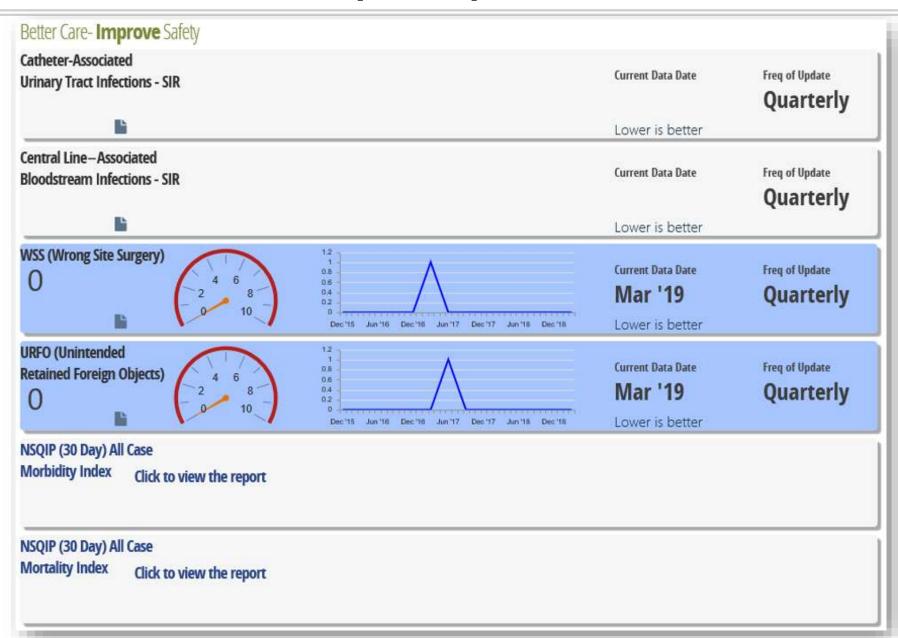
Part C: P4I Measures (2 of 17)



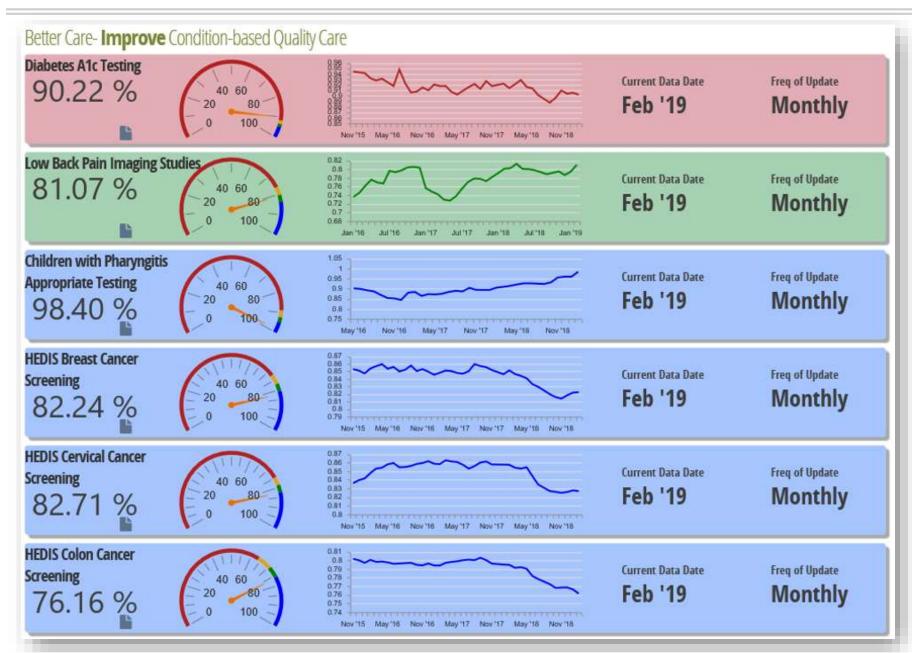
Part C: P4I Measures (3 of 17)



Part C: P4I Measures (4 of 17)



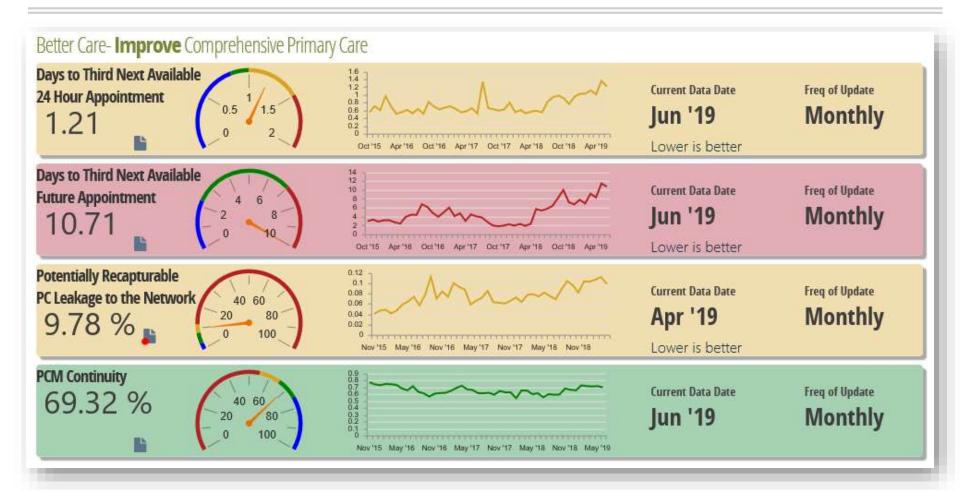
Part C: P4I Measures (5 of 17)



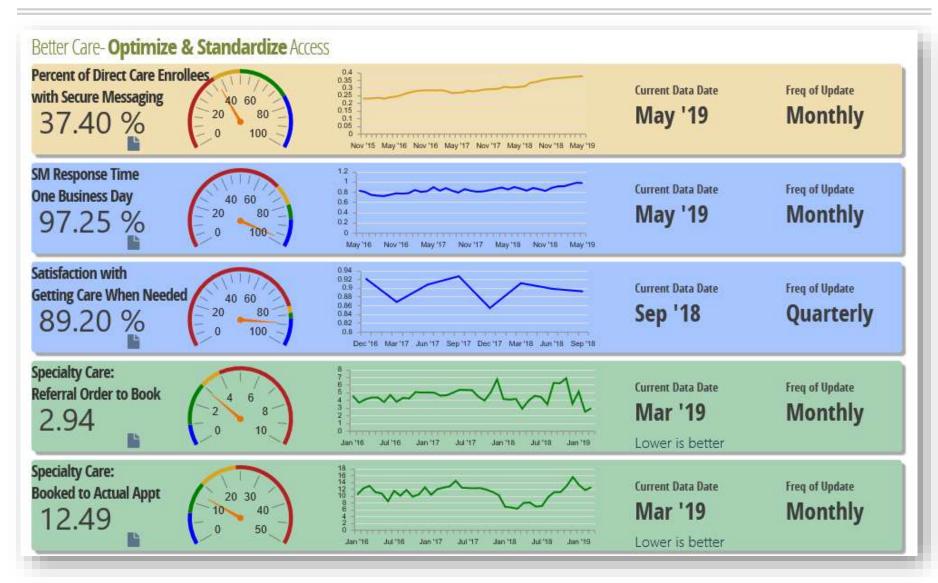
Part C: P4I Measures (6 of 17)



Part C: P4I Measures (7 of 17)



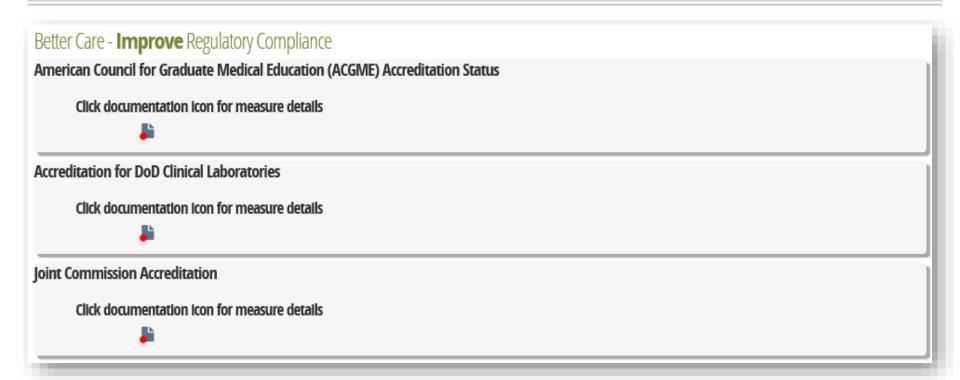
Part C: P4I Measures (8 of 17)



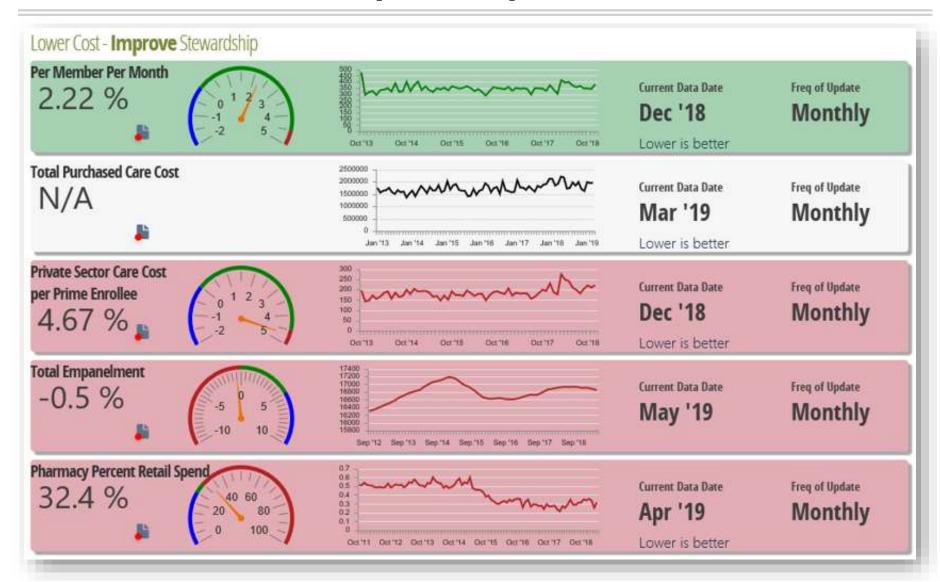
Part C: P4I Measures (9 of 17)



Part C: P4I Measures (10 of 17)



Part C: P4I Measures (11 of 17)



Part C: P4I Measures (12 of 17)



Part C: P4I Measures (13 of 17)

MHS Dashboard - AHC MUNSON-LEAVENWORTH









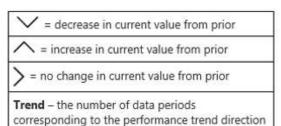
Layout







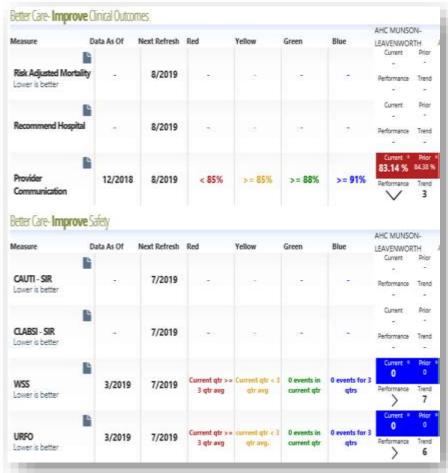
Go back to: MHS> RHC-C



							AHC MUNSO	N-
Measure	Data As Of	Next Refresh	Red	Yellow	Green	Blue	LEAVENWOR	HTS
	D.						Current	Prior
_							53	-
IMR		7/2019	177	-	-	150	Performance	Tren
							-	
	D.						Current	Prio
							75	97.
Deployment Limiting		7/2019	(*)	18	*:	·	Performance	Tren
Med/Dent Condition							4	
	<u> </u>						Current	Prio
							*	
Percent Meeting KSAs	-	7/2019		9	- 5	-	Performance	Tren
General Surgery							51	17.
							Current	Prio
est communication and a second	-							-
Percent Meeting KSAs		7/2019		-	22	- 2	Performance	Tren
Orthopedic Surgery							40	540

Part C: P4I Measures (14 of 17)





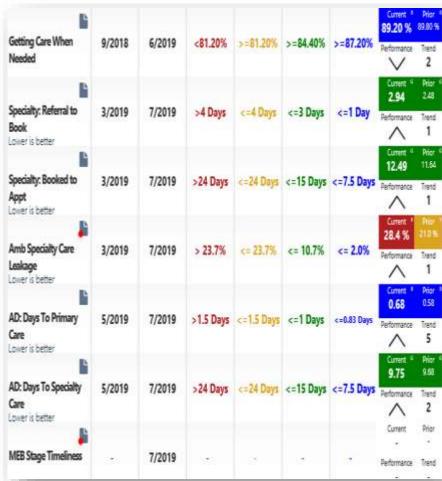
Part C: P4I Measures (15 of 17)

Measure	Data As Of	Next Refresh	Red	Yellow	Green	Blue	AHC MUNSO LEAVENWOR	
Diabetes A1c Testing	2/2019	7/2019	< 91.61%	>= 91.61%	>= 93.43%	>= 94.89%	90.22 % Performance	
Low Back Pain	2/2019	7/2019	< 76.51%	>= 76.51%	>= 80.51%	>= 83.92%	81.07 % Performance	Trend
Children w/Pharyngit	is 2/2019	7/2019	< 88.89%	>= 88.89%	>= 92.32%	>= 94.88%	98.40 % Performance	Trend
Breast Cancer Screening	2/2019	7/2019	< 72.61%	>= 72.61%	>= 77.4%	>= 81.04%	Performance	B2.18 Trend
Cervical Cancer Screening	2/2019	7/2019	< 75.16%	>= 75.16%	>= 79.08%	>= 82.64%	Performance	Trend 1
Colon Cancer Screeni	ng 2/2019	7/2019	< 63.92%	>= 63.92%	>= 70.83%	>= 76.01%	76.16 %	76.64 Trend

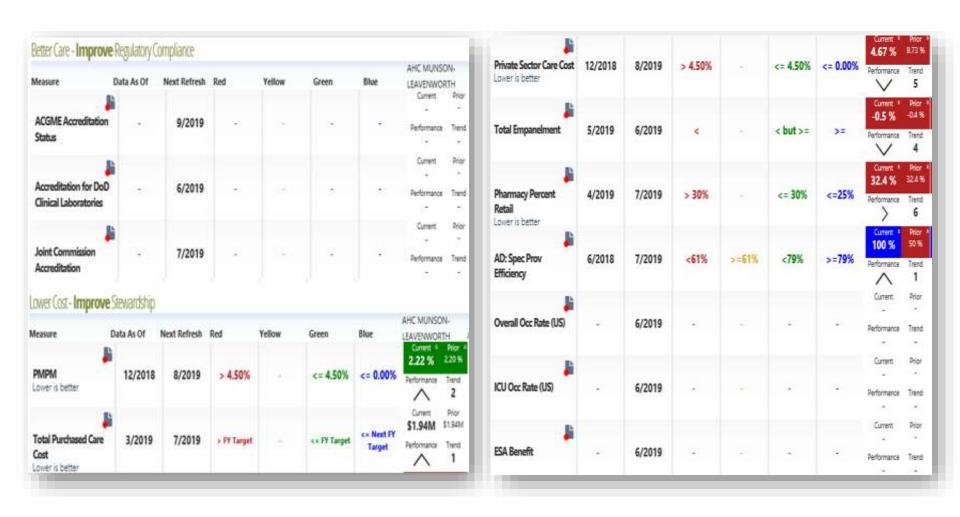
								Š.
7-Day Mental Health	2/2019	7/2019	< 47.17%	>= 47.17%	>= 57.27%	>= 64.46%	Performance	Tren
								*
B							Current	Prio
Acres Constitution							4	÷
All Cause Readmissions Lower is better		7/2019	*	7	-	- 52	Performance	Tren
							Ē.	Ī
l l	2/2042	7/2019	<82.57%	>= 82.57%	>= 87.39%	>= 90.41%	31130 10	Pric 92.61
Well Child	2/2019						Performance	Tren
							\vee	1
-							Current	Prio
_		200						-
QI #33 Primary		7/2019	*		*	- 47	Performance	Îrer
Cesarean Section Lower is better							\$3	2
L.							Current	Prio
-0		22000					*	*
Postpartum		7/2019		*	*	*	Performance	Ter
Hemorrhage ower is better							9	3
-							Current	Pric
							*	-
Unexpected Newborn Complication #716	٠	7/2019		- 4	•	- (%	Performance	Tres
Lower is better							2	Ť

Part C: P4I Measures (16 of 17)





Part C: P4I Measures (17 of 17)



Part E: Base Mission Brief

CAC Overview Briefing



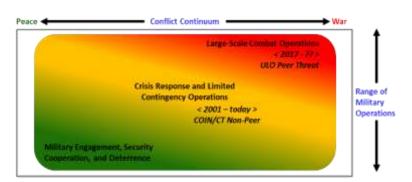
Changing Character of War

Limited Contingency Operations

- Start Position Advantage
- Methodical
- Sporadic Tempo
- Domain Superiority
- Episodic Lethality
- EAB Fight Opnl/Strategic
- Mitigating Risk
- JIM at the Small Unit
- Platoons at Risk

Nature of War

- Political Dimension
- Human Dimension
 - Uncertainty
- Contest of Wills



Large Scale Combat Operations

- Start Position Disadvantage
- Hyper Active Chaos
- Accelerated Tempo
- Contested All Domains
- Exponential Lethality
- EAB Fight Tactical/Opnl
- Taking Necessary Risk
- JIM at Echelon
- Nations at Risk



Preclusion – Isolation – Systems Warfare – Information Warfare - Sanctuary



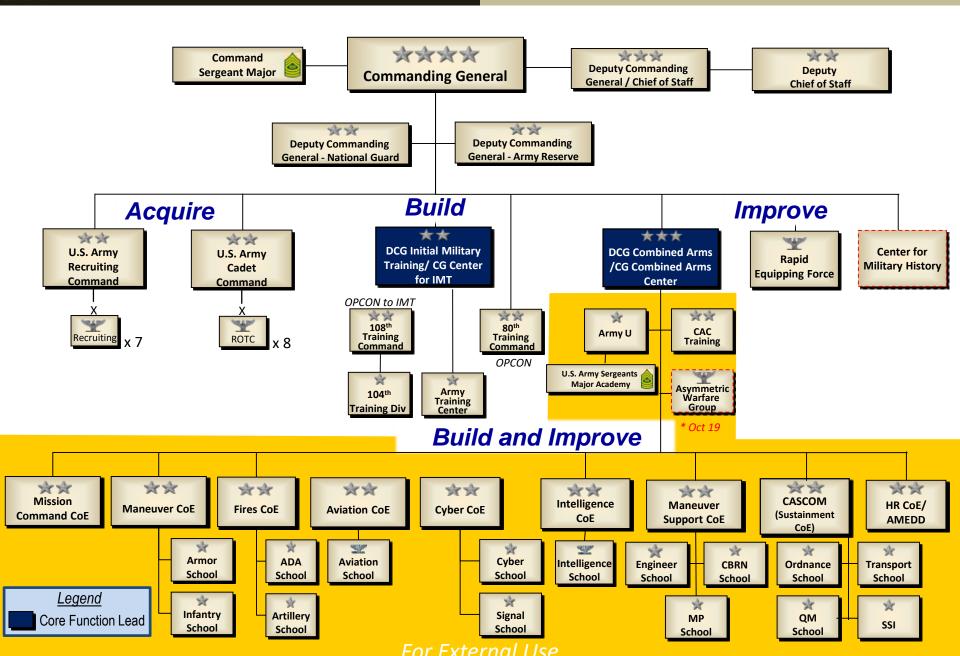








TRADOC Organizational Chart



Many Organizational Hats, One End State

CG, US Army Combined Arms Center

DCG, TRADOC Training and Education

Force Modernization Proponent

Army University Executive Vice-Chancellor,
Training and Education

Commandant, Command and General
Staff College

Senior Commander, Fort Leavenworth

Senior Commander, Presidio of Monterey

Each role contains a series of specified and implied tasks — often overlapping those of another role but from a different perspective.

This is true for most that serve in CAC.

Roles and responsibilities are complimentary and interdependent.

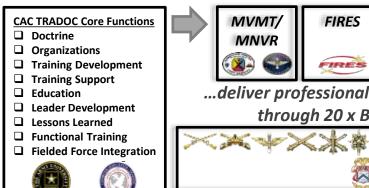


CAC provides the Army agile, adaptive, innovative, and expert professional Soldiers and leaders, and DOTmLPF-P solutions for highly capable combined arms formations to be ready and able to conduct Unified Land Operations to shape, prevent, prevail in large scale combat operations, and consolidate gains in complex and contested OEs.



What CAC's For and How We Do It ...

What we do... Airspace Control ...as the AR 5-22 Force Modernization Proponent for... Information Opns (one foot in today and one in tomorrow) OPSEC **Knowledge Management Unified Land Operations** Military Deception **Security Force Assistance** Combined Arms Operations - (Divisions, Corps, Armies) ...and... Irregular Warfare Mission Command Personnel Recovery **Army Profession** ...develop full DOTMLPF-P requirements for Divisions, Corps and Theater Armies... **UAP Interoperability** ... develop, synchronize, and integrate Doctrine, Organization, Training, Education, and Leader Development solutions across the combined arms team, joint force, and multi-national partners...







...deliver individual and collective training and education support through enabling capabilities...



What we're for...

...to provide the Army...

...agile, adaptive, and expert professional Soldiers and leaders, and DOTMLPF solutions for highly capable combined arms formations to successfully conduct Unified Land Operations to shape, prevent, prevail in large scale ground combat operations (LSGCO), and consolidate gains against peer threats in complex and contested environments.

US Army Combined Arms Center

SOLDIERS AND LEADERS - OUR ASYMMETRIC ADVANTAGE

Where is CAC...



By the Numbers...

- ☐ 34,000 permanent party and over 40,000 students throughout the US, Europe, Korea, and SW Asia
- ☐ 9 x Centers of Excellence, 17 x Branch Schools, and 7 x Non-Branch Schools
- 25 x Language Training Dets (CONUS / OCONUS)
- ☐ Over 5000 International Students (over 130 Countries)
- ☐ Manage 900K TADSS and over 100 training facilities

- 37 x Army Schools synchronized by Army University
- ☐ Educating/Training over 300,000 Army, Joint, and International Students Annually
- ☐ Affiliated with 94 x US Civilian Universities
- ☐ Manages the CTC program (NTC, JRTC, JMRC, MCTP)
- ☐ Trains over 54 x units annually (TA, Corps, Div, F/MF BDEs)
- 8 x Home Station EAB Exercises Annually

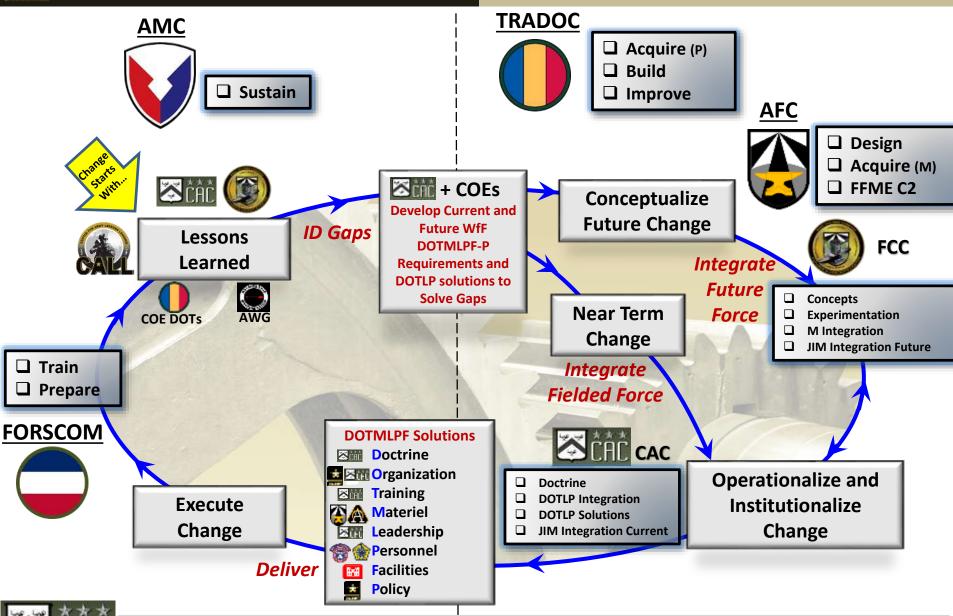




US Army Combined Arms Center

SOLDIERS AND LEADERS - OUR ASYMMETRIC ADVANTAGE

How the Army Changes...



FY19 CAC Commander's Guidance

FY19 <u>main effort</u> is to develop DOTmLPF-P requirements, deliver combined arms solutions, and evolve the Army culture to enable and make the Army ready to prevail in large scale combat operations against peer threats in complex and contested multi-domain environments.

Vision

As a learning organization, CAC is a team of highly skilled and innovative professionals exercising disciplined initiative, with shared understanding, to develop and deliver the Army the best combined arms Soldiers, leaders, and capabilities for the fielded force while bridging to the future force.

CAC Core Competencies

Execute Force Modernization Proponent responsibilities across CAC and the CoEs to develop DOTMLPF-P

requirements for assigned WfFs, functions, and formation proponent areas of responsibility, and DOT_LPF-P
combined arms proponent area solutions for the fielded force.
Execute Army lead role responsibilities to enable the total force to execute realistic and rigorous individual,
functional, and collective training to achieve and sustain objective warfighting readiness.
Execute TRADOC core function responsibilities to educate and develop expert professional Soldiers, Army Civilians,
and leaders that are agile and innovative warfighters able to prevail against peer threats in contested multi-domain
environments.
Develop CAC and subordinate unit leaders and teams that are experts in their roles and responsibilities and are
fully committed to driving innovation and change to improve the fielded force and bridge to the future Army.
Maintain an environment that takes care of our team, enables the TRADOC and Army mission, and contributes to
personal and professional growth.

End State

CAC provides the Army agile, adaptive, innovative, and expert professional Soldiers and leaders, and DOTmLPF-P solutions for highly capable combined arms formations to be ready and able to conduct Unified Land Operations to shape, prevent, prevail in large scale combat operations, and consolidate gains in complex and contested OEs.



US Army Combined Arms Center

SOLDIERS AND LEADERS - OUR ASYMMETRIC ADVANTAGE

Doctrine

- Nest current doctrine w/3-0 Series ASCC/Field Army Redesign
- Update EAB doctrine (3-94, 3-90)
- Publish ADP/FM 5-0 & 6-0
- Consolidate ADRP/ADPs
- Incorporate MDO Tenants



Organization

- DIV/Corps Redesign Pilot
- EAB Concept LOEs
- WfF Gap Analysis (LSCO Study)
- IW & UAP Proponent FOC
- Fielded Force Integration
- Integrate HR COE



Leadership

- Credentialing
- Character Development
- Increase PME Rigor (all levels)
- Revise SBS & TWI
- **Faculty Development**
- USASMA Degree Comp
- LSCO Documentaries
- ASEP-C (FVEY)
- Ldr Dev White Paper
- Transition MSAF
- Reshape APLDF
- Army Combat Fitness Test

Training

- Synthetic Training Environment
- Increase Rigor at the CTCs
- MN Interoperability WFX 19-4
- CTC Modernization (CBRN/CYBER/EW)
- Force on Force Strategy
- Functional Training

Material

- Support Modernization Priorities and CFTs
- All Things Network
- CP/COE Portfolio

Looking Forward to FY 19

- Complete SVCT Fielding
- Radio Strategy/Thicken Transport



Facilities

- Cyber COE
- CTC BCT LFX
- COE TADSS
- MCBL Upgrade



Policy

- MPE
- Cyber Authorities
- Scatterable Mines
- FDO
- AR 5-22 Update
- TR 10-5-4
- AMS 1.5



Personnel

- MCTP OC/T Manning (100%)

- Talent Management TF

- Update AR 600-3

- Assessments

- DLI to 2+/2+



...agile, adaptive, innovative, and expert professional Soldiers and leaders in highly capable combined arms formations ready and able to prevail in large scale ground combat and consolidate gains to win against peer threats in contested operational environments.



Discussion



The Army must be manned, equipped, and trained to operate across the range of military operations, starting with the most lethal conditions first—large-scale combat against a regional peer – FM 3-0



Part F: Garrison Mission Brief

History

Named for Colonel Henry Leavenworth

- **1827** ➤ Post established
 - Oldest active Army post west of the Mississippi River
 - · 30 miles northwest of Kansas City, MO
 - 5,634 Acres (8.8 square miles)
- **1846** ➤ Launch point for the Mormon Battalion
 - Mexican-American War (1846-1848)
- **1861-1865** ➤ Fort Sully established
 - Artillery emplacement on Hancock Hill overlooking Fort Leavenworth
 - **1866** ➤ U.S. Congress authorized formation of four black regiments
 - 10th U.S. Cavalry Regiment established at Fort Leavenworth
- **1870-1890** ➤ Support base for westward expansion
 - 1875 > The U.S. Disciplinary Barracks (USDB) established
 - 1881 ➤ Gen. William T. Sherman established the School of Application for Cavalry and Infantry
- **1941-1945** ➤ Reception Station for WWII Mobilization and Demobilization
 - 1946 ➤ School evolved in the current U.S. Army Command and General Staff College (CGSC)
 - 2015 > Army University established



History

National Historic Landmark District (NHLD)

- Established In 1974 And Included Approximately 110 Buildings
- In 1994, A New Boundary Was Formed By The National Park Service And Included 231 Buildings Within 213 Acres And 6 Historic Buildings Outside The NHLD
- Considered One Of The Most Significant NHLDs In The U.S. Army
- Voted by the Kansas Sampler Organization in 2010 as:
 - One of the "8 Wonders of Kansas" for Places
 - One of the "8 Wonders of Kansas" for People (Buffalo Soldiers)

Source: http://www.kansassampler.org/



Mission and Vision

MISSION

United States Army Garrison
Fort Leavenworth sustains,
integrates and delivers
infrastructure, facilities, and
essential community services to
enable readiness for a globallyresponsive Army.

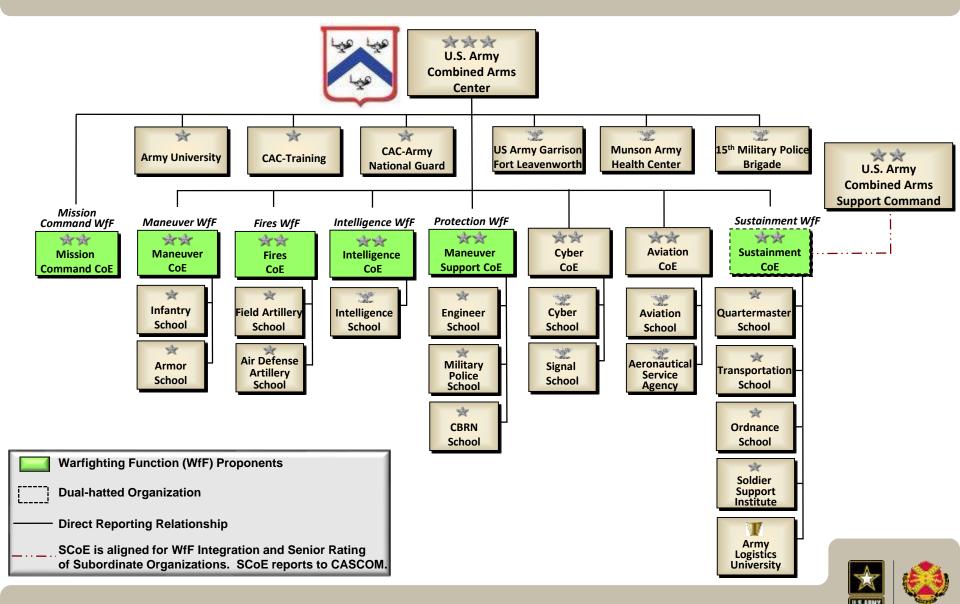


VISION

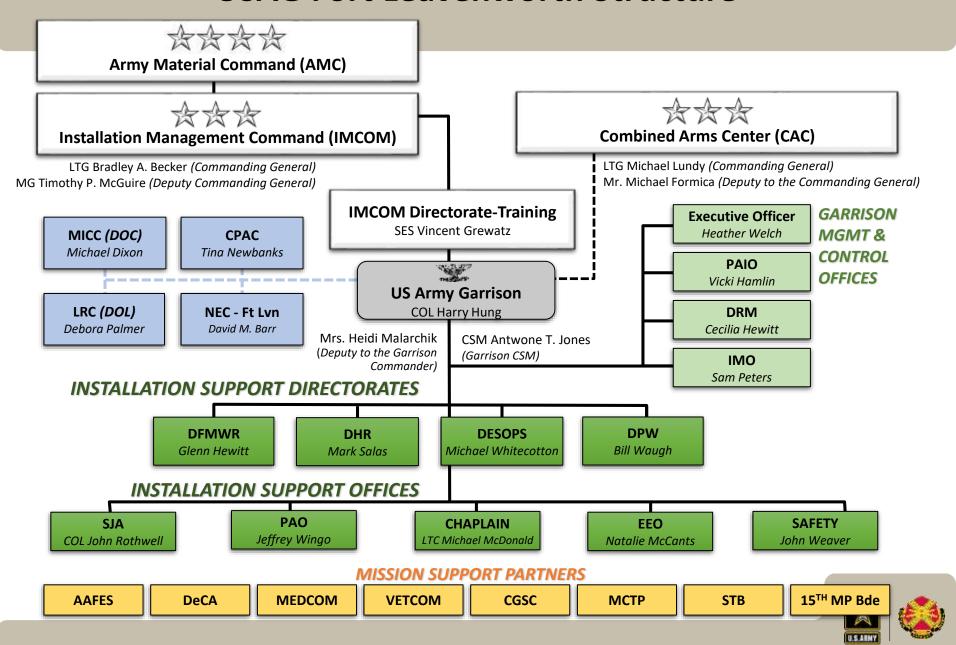
The Best Hometown in the Army



Combined Arms Center Structure



USAG Fort Leavenworth Structure



Demographics and Impact

2,388

46,395

Population Impact

Fort Leavenworth supports a population equivalent to a small city (like Albany, NY or College Station, TX)

- ☐ Residents Living On-Post
- ☐ Military Service members Residing Off-Post
- ☐ Family Members Residing Off-Post
- ☐ DoD Civilians Working at Fort Leavenworth
- ☐ Inmates
- ☐ Transient Students (1-18 Weeks)
- ☐ Retirees in Fort Leavenworth's **County Service Areas**

Total Supported Population FY2018

Fort Leavenworth's contribution to the Kansas City Metro area: \$2.3 Billion annually.

Economic Impact

- 5,907 ☐ DoD Payroll (Military & Civilian)
- 2,206 ☐ General Expenditures 5,515 ☐ Travel Expenditures
 - □USD 207 School Budget (non DoD)
- □ Construction Contracts (MCA) 7,805

Sub Total 21,953

Economic Multiplier

Overall Economic Impact FY2018

X2.75

\$560,884,160

\$320,720,046

\$ 33,589,393

\$ 28,307,009

\$ 23,200,000

\$966,700,608

\$2,658,426,672





Demographics

Leadership Education

Command and General Staff Officer course (CGSOC)
Intermediate Level Education (ILE) Student Population*

Students	Class 2019
Army	772
National Guard	38
Army Reserve	38
Air Force	79
Navy	27
Marines	25
Coast Guard	1
Inter Agency / DA Civilians	26
International Military (IMS)	110
Total	1116

NOTE: The Above Figures Are Included Within Overall Population Statistics

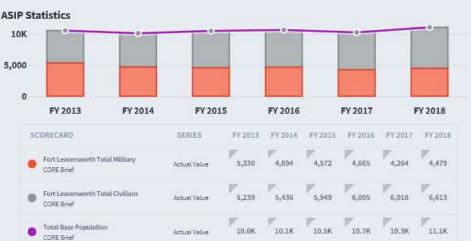
*CGSOC ILE Class Starting Population August 2018





Garrison Resources





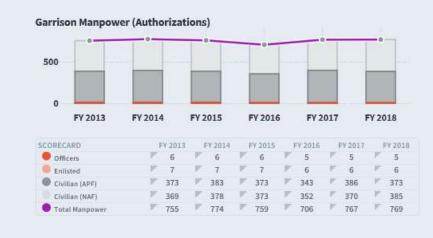
Travel 0.196 — 0.196 Supplies/Equipment/Other 5.58% — 5.58% Contracts/Utilities 52.09% — 52.09% SCORECARD Labor Labor

Garrison Budget - Where did it go?

Contracts/Utilities

Travel

Supplies/Equipment/Other







Community Relations

Key Linkages and External Partnerships

- Kansas City Metro:
 - Kansas City Chiefs
 - Kansas City Royals
 - Sporting Kansas City
 - T-Bones
- Regional:
 - Freedom's Frontier National Heritage Site
 - Veterans Salute (annual event)
- State:
 - · Kansas Dept of Education (KDOE) Initiatives:
 - ✓ High School busing
 - ✓ Semi-annual student count
 - ✓ Degree programs with KU & KSU
 - Kansas Dept of Transportation (KDOT):
 - ✓ Park & Ride Initiative
 - Kansas Sampler:
 - ✓ People Buffalo Soldiers
 - ✓ Places Fort Leavenworth
 - Governor Brownback signed Army Community Covenant
 - Leadership Kansas
 - Kansas Agricultural & Rural Leadership Program
 - University of Kansas (KU) and Kansas State University (KSU)
 - ✓ Student Intern Program
- County:
 - Emergency communications support
 - Reciprocal fire and emergency services support
 - Health Department

- City/Chamber/Main Street:
 - "Leadership Leavenworth-Lansing (LLL)" program
 - Main Street "Shop Local First"
 - H2O "Hometown Heroes Opportunities"
 - Community job link
 - Parades (St. Patrick's, Veterans Day, Christmas)
 - Ceremonies (Tree lightings, mixers, etc.)
 - Military Affairs Council
 - Community Cost-Sharing Partnership
- Veterans Affairs:
 - Memorial Day ceremonies (Leavenworth & on post)
- Leavenworth/Lansing Schools:
 - Sponsorship programs
- Scottish Rite Masonic Lodge
 - Autism Diagnostics
- Richard Allen Cultural Center:
 - · ROCKS adopted for mentorship and tutoring
 - CGSC student involvement
- Truman Presidential Library and Museum:
 - Wreath laying ceremony
- Visitors & interested groups:
 - Tours
 - Speakers
- Friends of the Frontier Army Museum:
 - · Historic Homes Tour
 - Haunted Leavenworth Tour





End of Brief



Optional Slides



Garrison Functions

What We Provide

US Army Garrison



Directorate Resource Management

Finances \$65 M Annual Budget Directorate Family and Morale, Welfare, Recreation

- Parks & Recreation
- Child Care
- Youth Services
- Food Services

Directorate Human Resources

Human
 Resources
 (Over 700
 employees)

Directorate Plans, Training, Mobilization, Security

- **Plans**
- Security
- Emergency Mgmt.
- Airfield Operations
- Public Safety
 - Police
 - Fire
- Physical Security

Directorate Public Works

- Public Works
 - Solid Waste
 - Surface Water
 - Wastewater Utility
 - Equipment Maint.
 - Engineering
 - Street Dept.
 - Capital Projects
- Economic

Development

- Building
- Planning
- Code Enforcement

Staff
Judge Advocate

- Claims
- Legal Assistance
- Tax
- Administrative, Civil and Labor Law
- Military Justice

Information Management

- Information Services
 - Computer
 - Phones
 - Cell Phones
 - VTC

Plans, Analysis and Integration

- Strategy
- Surveys
- Analytical Collection
- Reporting
- Briefings

Public Affairs
Office

- Newspaper
- Marquee
- Website
- Public Relations

Religious Services

- 4 Major Congregations
- Family Life Counseling
- VBS

Garrison Safety

- Safety & Occupational Health
- Motorcycle Safety
- Inspections
- Accident Reporting

Equal Employment Opportunity

- Disability Program
- EEO Assistance





USD 207 Fort Leavenworth School District

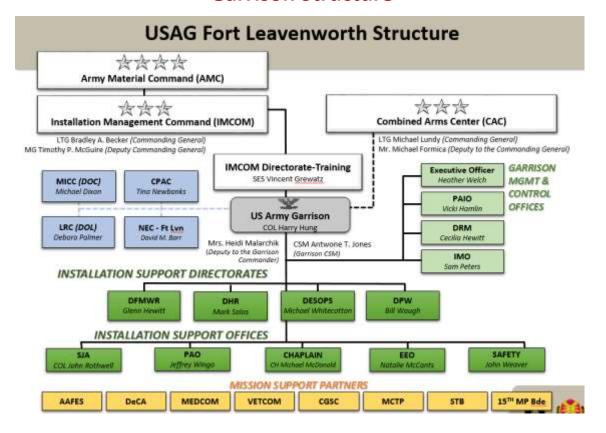
- Kansas Unified Public School District with district boundaries comprised of the Federal Land of Fort Leavenworth and the Federal Penitentiary Housing on Metropolitan Ave.
- 4 Schools (3 Elementary, 1 Junior High), Central Office Building, Bus/Maintenance Facility
- Current Enrollment for grades PreK-9th grade is approximately 1,900
- USD 207 experiences an average student turnover of 50% each year due to mobile military family assignments.
- By Kansas Law, USD 207 is not allowed to offer grades 10-12
- No Tax base from district patrons because of Federal Land property. USD 207 receives Federal Impact Aid from the Department of Education (DoE) because of high concentration of military. This Federal Impact Aid funding is subject to the Kansas Equalization Law (70% of Impact Aid goes to KSDE, 30% retained by USD 207)
- USD 207 is rated the #1 school district on Schooldigger.com
- USD 207 is touted as one of the best school districts across the US Army in the United States.
- USD 207 performs in the top 5% of the 286 school districts on Kansas State
 Assessments in the areas of Math and English Language Arts for grades 3-8



Handout Version



Garrison Structure



Mission Supported Units

Combined Arms Center HQ

- Army University
- Mission Command Community of Excellence
- Mission Command Training Program Special Troops Battalion
- Sexual Harassment/Assault Response
 & Prevention Program Academy

15th MP Brigade

- US Disciplinary Barracks
- · Joint Regional Corrections Facility

Munson Army Health Clinic

35th Infantry Division, National Guard

Economic Impact



Economic Multiplier x2.75

Overall Economic Impact FY18 \$2.658B

Population Impact

Residents Living On-Post	5,907
Military Service members Residing Off-Post	2,206
Family Members Residing Off-Post	5,515
DoD Civilians	2,388
Inmates	621
Transient Students (1-18 weeks)	7,805

Total Supported Population FY18 46,395

Retirees in Ft Leavenworth's

County Service Areas



21.953

Part G: MTF Mission Brief



Munson Army Health Center



Commander's Overview Brief



Mission and Vision



Our Mission

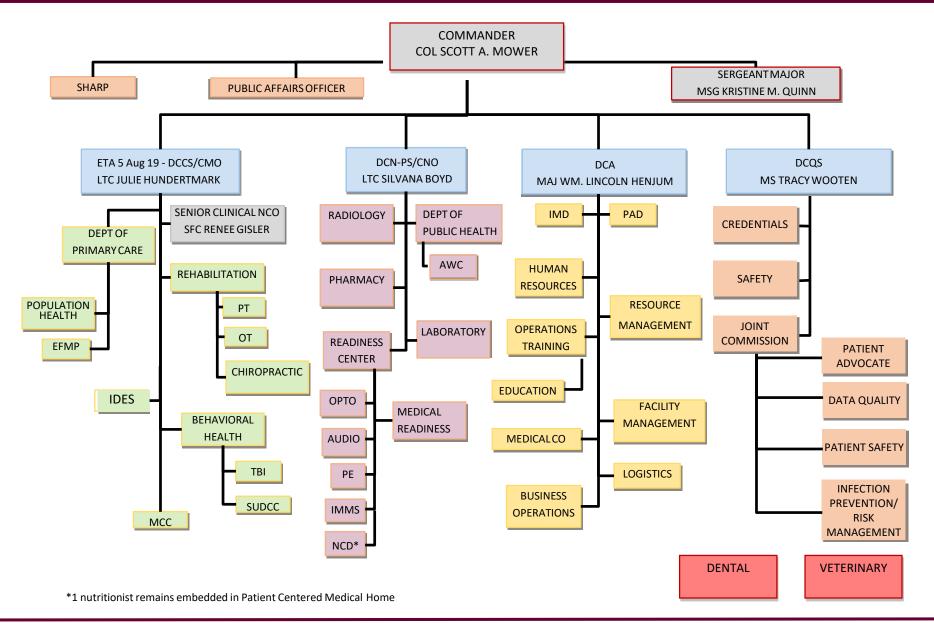
Generate readiness through patient-focused care to those we serve.

Our Vision

A dedicated Family caring for Family.



MAHC Organization Chart 1 Jul 19





Munson at a glance



Average Daily Encounters		
Clinic Visits	583	
Laboratory Procedures	432	
Radiology Procedures	90	
Pharmacy Prescriptions	958	
Inmate visits (MCC)	56	

Staffing	Authorized	Assigned			
Military	104	83			
Civilians	257	248			
Population Served					
Eligible Ber Population	23,814				
Inmates (2	s) 642				
Annual Bud	\$38.3M				



Munson Army Health Center Munson Services

Primary Care

Clinical Pharmacist

Pediatrics

Exceptional Family Member

Program (EFMP)

Auricular Acupuncture Clinic

*PHA (Virtual/Face-to-Face)

Rehabilitation Center

Physical Therapy (direct access)

Occupational Therapy

(referral needed)

Chiropractic Care

(active duty only)

POSE Running Clinic

Pelvic Floor Therapy

Pharmacy

Lab

Radiology

X-ray

Ultrasound

Mammography

Department of Public Health

Community Health Nursing

Industrial Hygiene

Drive-Thru Flu Clinic (Fall)

Environmental Health

Readiness Center

Optometry

Physical Exams

Audiology

Immunizations

Nutrition Care



Munson Army Health Center Behavioral Health Services

Telephone number: 684-6771

No Referral Needed Active Duty:

7:00 a.m. - 5:00 p.m. M-Th

7:00 a.m. - 4.00 p.m. Friday

Walk in hours are:

10:00 a.m.- 2:00 p.m. M-F



Psychology (AD only)
Psychiatry (AD only)
Social Work
Family Advocacy
Concussion/ Traumatic Brain Injury (TBI)
Substance Abuse (AD only)

Family Members may Self-Refer to the Network.



Our External Network

Local Partners in Healthcare

Specialty/Subspecialty Care

- Cardiology
- Oncology
- Pulmonology

Inpatient Care

- Medical/Surgical
- Obstetric
- Psychiatric

Emergency Care

VA Medical Center

St. John Hospital



St Luke's Cushing Hospital



Our TRICARE Network

Multiple Specialties across the Kansas City Metropolitan Area



Training Capabilities



Training Conducted

 Monthly American Red Cross Certified BLS



- Annual Skills Fair Rodeo
 - Annual training of skills and competencies of staff to include IV certification, EKG validation, medication administration, blood draws and other critical nursing and medical skills



- Medical Interagency Satellite Training
 - Subscription and partnership with DoD sponsored education training network providing distance learning through interactive television and satellite transmissions.





Training Capabilities



Training Conducted

- 68W Medic Sustainment Training
 - MAHC is a certified training site through Military Training Network. This allows us to maintain our BLS program as well as training our EMT's for their biennial recertification's.
 - IV certification
 - Inter Osseous application
 - Major Trauma and Hemorrhage Control
 - Environmental illness/injury

- PT Assessment
- OB
- Triage
- Patient Evacuation
- Air way Management
- Medical Treatment non-Trauma related injury/illness



Sim Man

- IV Access
- IO Access
- Advanced Airway Management



Moulage Kit for realistic hand on exercise and training



Public Affairs Outreach



Includes Fort Leavenworth and Surrounding Communities

- (PAIR) Post Activities Information Registration Day
- Quarterly Job Fairs
- Post Newcomers
- Retiree Appreciation Day (Once a Year)
- Monthly Mayors Meetings (Munson Hosts Once a Year)
- LAMP Articles/Munson Notes Weekly Corner
- Monthly Munson Notes Newsletter (currently 121 Subscribers)
 - Keeping subscribers informed on events, closures, health observances and health related articles/information
 - Note: Subscribers are Community Leaders, Beneficiaries and Retirees
- Quarterly Patient Advisory Council Meetings (PAC)
 - In person and Facebook Live Events
- Social Media Platforms to include Facebook, Twitter and YouTube for Video Programming to include Smith Dental Clinic and FTLV Veterinary Treatment Facility
- Chamber of Commerce meetings to include Women's Division Networking events
- Leavenworth/Lansing Rotary Club speaking engagements





Munson Army Health Center Public Affairs



Stay Informed on Munson Events, Closures and Health Related Information

- Changes in services and hours of operation are posted on Munson Facebook, website, LAMP newspaper, monthly "Munson Notes" and our Marquee.
- Munson follows Fort Leavenworth inclement weather closures. For the most up- to- date information "Like" our Facebook Page.
- Subscribe to our monthly "Munson Notes" by sending an e-mail to tracy.s.mcclung.civ@mail.mil with 'Subscribe' in the subject line.
- FACEBOOK

https://www.facebook.com/munsonhealth/

Munson Webpage- Includes all services that we provide.

https://www.munson.health.mil/



Smith Dental Clinic



520 Pope Ave. Fort Leavenworth, KS 66027 913-684-5516

Hours of Operation

M-F: 0730-1600

Sick Call

M-F: 0730-0900

After Hours
Emergency Care
913-684-6000

ACTIVE DUTY APPOINTMENTS

 To support the Going First Class initiative, annual exams and cleanings are performed together and done by appointment only.

* WALK-INS ARE NOT AVAILABLE *



FAMILY MEMBER DENTAL CARE

- * NO APPOINTMENTS ARE GIVEN *
- Enroll in Active Duty Family Members
 Dental Plan via UNITED CONCORDIA:

 www.uccitdp.com or 1-844-653-4061

RETIREE CARE

- * NO APPOINTMENTS ARE GIVEN *
- Enroll in Tricare Retiree Dental Program via www.trdp.org or 1-888-838-8737



Veterinary Treatment Facility



831 McClellan Ave Fort Leavenworth 913-684-6510

Hours of Operation

M-F: 7 a.m.- 4 p.m.

Services Offered

- Wellness Exams
- Vaccinations
 - Dog
 - Rabies
 - Distemper
 - Leptospirosis
 - Bordetella
 - Influenza
 - * Cat
 - * Rabies
 - *** FVRCP**
 - Feline
 - Leukemia
- Flea, Tick & Heartworm Prevention
- Surgery
- Dental Cleaning
- Food Inspection
 - Commissary Food Inspections
 - **❖ Shopette Food and Beverage Inspections**
 - School Food Inspections
 - Audits at factories that make food brought into the commissary.

Part H: MTF Portfolio (Full)



Rock Island Army Health Clinic Volume II

Table of Contents

Contents	Page
A. Relevant Section 703 Report Detail	3
B. DHA TRICARE Health Plan Overview	5
C. Network Insight Assessment Summary (Independent Government Assessment)	10
D. P4I Measures	20
E. Base Mission Brief	37
F. MTF Mission Brief	66
G. MTF Portfolio	77

Part A: Relevant Section 703 Report Detail

Facility	Clinic Specialty	Encounters	Evaluated Visits	RVU	Estimated Network Ability to Absorb Workload
AHC REYNOLDS-SILL	GENERAL SURGERY CLINIC	3,120	2,035	7,874	Green
AHC REYNOLDS-SILL	OTOLARYNGOLOGY CLINIC	2	0	0	Green
AHC ROCK ISLAND ARSENAL	PRIMARY CARE CLINIC	15,824	7,682	17,979	Green
AHC YUMA PROVING GROUND	PRIMARY CARE CLINIC	2,257	1,283	3,355	Red
AHC-GREELY	PRIMARY CARE CLINIC	427	358	600	Yellow
BMC COLTS NECK EARLE	PRIMARY CARE CLINIC	5,267	3,618	9,081	Green
BMC COLTS NECK EARLE	GASTROENTEROLOGY CLINIC	1	1	0	Green
BMC LAKEHURST	PRIMARY CARE CLINIC	5,177	3,335	7,687	Green

Facility	Military Service	Product Line	Direct Care Full Cost	Direct Care SRVU (GPCI)	Direct Care Full Cost / SRVU	Direct Care SRVU Cost Ratio
	A	OPTOM	\$728,558	\$12,412	\$59	1.6
	A	ORTHO	\$2,682,309	\$28,322	\$95	2.6
	A	OTHER	\$518,915	\$2,143	\$242	6.8
	A	DERM	\$584,353	\$9,928	\$59	1.6
	A	ENT	\$173,479	\$2,537	\$68	1.9
	A	IMSUB	\$1,770,710	\$31,724	\$56	1.6
	A	MH	\$6,441,165	\$56,798	\$113	3.2
AHC REYNOLDS-SILL	A	OBGYN	\$3,004,554	\$27,032	\$111	3.1
	A	OPTOM	\$3,967,569	\$100,628	\$39	1.1
	A	ORTHO	\$9,388,141	\$156,169	\$60	1.7
	A	OTHER	\$666,260	\$6,765	\$98	2.8
	A	SURG	\$3.813.708	\$33,240	\$115	3.2
AHC ROCK ISLAND ARSENAL	A	OPTOM	\$50,091	\$587	\$85	2.4
AIC ROCK ISLAND ARSENAL	A	OTHER	\$268,281	\$2,493	\$108	3.0
AHC YUMA PROVING GROUND	A	OTHER	\$167,084	\$967	\$173	4.8
SOUTHCOM CLINIC-GORDON	A	MH	\$335,935	\$3,380	\$99	2.8
BMC COLTS NECK EARLE	N	OTHER	\$304,571	\$2,070	\$147	4.1
BMC LAKEHURST	N	OTHER	\$230,688	\$1,220	\$189	5.3

Part A: Relevant Section 703 Report Detail

	Inpatie	ıt.	3 - A - A - A - A - A - A - A - A - A -			der Workload djustment	
Markets	Reported wRVU	Adjusted w/RVU	Reported wRVU	Adjusted w/RVU	Inpatient only	Combined Amb & Inpt	
0084 – AF-C-49th MED GRP-HOLLOMAN	661	763	65,456	65,456	16%	0.2%	
0085 – AF-C-27th SPCLOPS MDGRP-CANNON	425	515	78,112	78,112	21%	0.1%	
0090 - AF-C-4th MED GRP-SJ	437	519	61,787	61,787	19%	0.1%	
0093 – AF-C-319th MED GRP-GRAND FORKS	97	112	26,174	26,174	16%	0.1%	
0094 - AF-C-5 th MED GRP-MINOT	158	185	73,783	73,783	17%	0.0%	
0096 - AF-C-72nd MED GRP-TINKER	443	514	108,643	108,643	16%	0.1%	
0097 - AF-C-97th MED GRP-ALTUS	132	155	35,009	35,009	17%	0.1%	
0100 - NHC NEW ENGLAND	301	337	69,680	69,680	12%	0.1%	
0106 - AF-C-28th MED GRP-ELLSWORTH	176	210	64,911	64,911	20%	0.1%	
0112 - AF-C-7th MED GRP-DYESS	409	466	80,355	80,355	14%	0.1%	
0113 - AF-C-82 nd MED GRP-SHEPPARD	173	197	75,620	75,620	14%	0.0%	
0114 - AF-C-47th MED GRP-LAUGHLIN	2,191	3,166	27,781	27,781	45%	3.3%	
0119 - AF-C-75th MED GRP-HILL	637	854	105,428	105,428	34%	0.2%	
0128 - AF-C-92 nd MED GRP-FAIRCHILD	429	503	58,067	58,067	17%	0.1%	
0129 - AF-C-90th MED GRP-FE WARREN	52	56	54,553	54,553	8%	0.0%	
0206 – Yuma	976	1,131	47,219	47,219	16%	0.3%	
0247 – AHC MONTEREY	577	653	72,496	72,496	13%	0.1%	
0248 – AF-C-61st MED GRP-LOS ANGELES	1,116	1,295	51,033	51,033	16%	0.3%	
0250 - AF-CB-60th MED FLT-MCCLELLAN	1,747	2,007	23,743	23,743	15%	1.0%	
0272 – AHC TUTTLE-HUNTER ARMY AIRFLD			153	153		0.0%	
0290 – AHC ROCK ISLAND ARSENAL	140	163	11,352	11,352	16%	0.2%	
0308 – AHC KIRK-ABERDEEN PRVNG GD	1,039	1,214	39,904	39,904	17%	0.4%	
0310 – AF-C-66th MED GRP-HANSCOM	295	341	31,494	31,494	16%	0.1%	
0326 – McGuire-Dix	704	875	113,920	113,920	24%	0.1%	

Part B: DHA TRICARE Health Plan Overview



Information Briefing Network Capabilities AHC Rock Island Arsenal

23 April 2019















Problem Statement



Request by NDAA 703 Workgroup to provide an assessment of the capability of the purchased care network to absorb clinic workload and enrollment currently being provided at AHC Rock Island Arsenal, IL.

Methodology Overview



- Using M2/DHA Portfolios workload data, THP quantifies MTF capabilities /capacity/enrollment projected to shift to Purchased Sector Care (PSC) Market
 - Specialty care is defined as a 60-minute drive from physical address to specialist location. Assuming most beneficiaries live
 on post that are enrolled to the MTF, the network assessments will use 40 miles (urban) and 55 miles (rural) to approximate
 drive-time.
 - Primary care is defined as a 30-minute drive from physical address to address of PCM location. Assuming most beneficiaries live on post that are enrolled to the MTF, the network assessments will use 15 miles (urban) and 30 miles (rural) to approximate drive-time. PCPs generally have relatively full panels. Assuming the MCSC could contract 50% of the community non-network PCMs within the respective mile radius, an additional empanelment per provider is calculated.
- Utilizing workload data provided by THP, MCSC identifies/quantifies current PSC capabilities/capacity to absorb MTF workload
- THP summarizes ability of PSC to meet the new demand for services projected to shift from the MTF to PSC

Specialty Legend:

- Green: No anticipated problems meeting workload with ATC standards.
- Yellow: Current or Potential for increased appointment wait time and/or drive time.
- **Red**: Anticipate exceeding appointment wait time and/or drive time standards.

Primary Care Legend:

- Green: Up to 2.5% more enrollees (<49) easily
- Yellow: 2.5% 5% (50-99) with moderate difficulty
- Red: > 5% (100+) with great difficulty

PSC Assessment AHC Rock Island Arsenal

Civilian Network Capabilities



MCSC ASSESSMENT OF CIVILIAN NETWORK CAPABILITIES

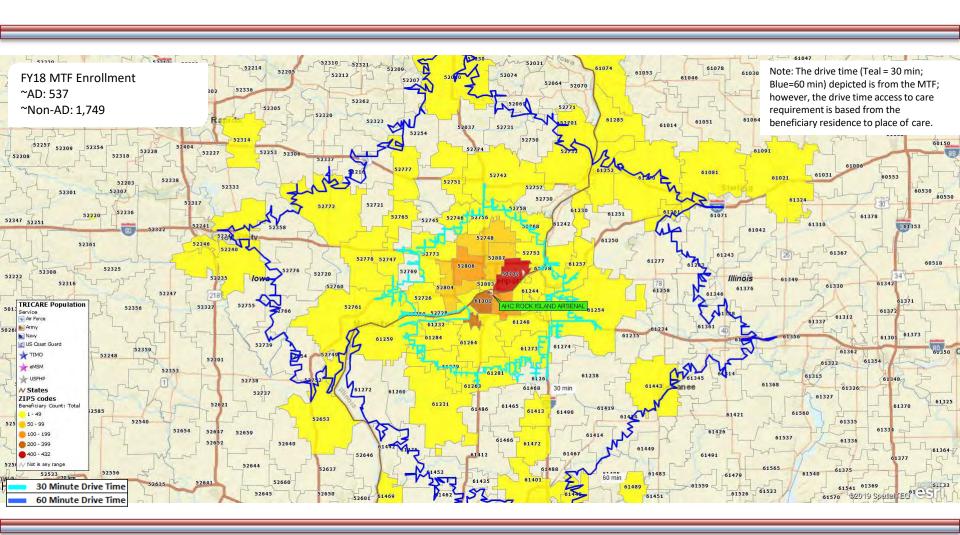
• Primary Care: Current capabilities: (green). Capabilities with absorbed workload: (green)

Considerations:

- Within a 15-mile radius of AHC Rock Island Arsenal, 22 TRICARE Primary Care Managers (PCMs) are currently accepting new patients. Assuming the MCSC could contract 50% of the 88 non-network PCMs within the 15-mile radius, each PCM would have to empanel 26 beneficiaries.
- There are eight network facilities within drive time of AHC Rock Island Arsenal that offer like services currently provided by the MTF with more than adequate access to care.
- There are four urgent care centers within 25 miles of the AHC Rock Island Arsenal.
- When shifting workload to the network, a phased approach should be developed.
- Case managed enrollees should have a warm hand-off to the MCSC.

AHC Rock Island Arsenal TRICARE MTF Enrollees





Part C: Network Insight Assessment Summary (Independent Government Assessment)



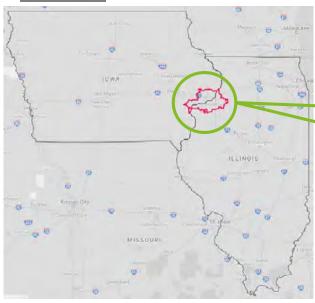
MHS Section 703 Workgroup

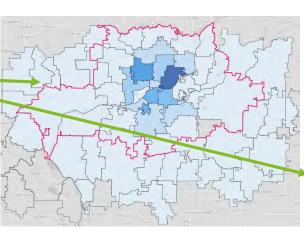
Rock Island Arsenal Network Assessment Discussion

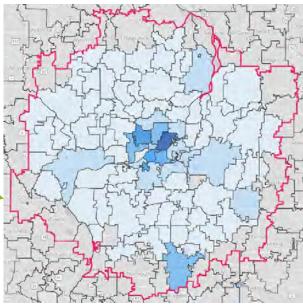
17 April 2019

Network Assessment: Rock Island Arsenal (1 of 2)

Scenario: AHC Rock Island Arsenal is an outpatient facility being evaluated for closure







- 100% of MTF Prime, Plus and Reliant beneficiaries are living within the 30minute drive-time boundary for Primary Care, concentrated around the MTF location
- 100% of MTF Prime, Reliant & Medicare Eligible beneficiaries are living within the 60-minute drive-time boundary for Specialty Care, concentrated around the MTF location

Beneficiary Category	Within 30-min	Within 60-min	
MTF Prime ¹	2,101	0	0
Plus	9	0	0
Reliant	136	0	0
Total	2,246	0	0

1: Includes 9 Medicare Eligible MTF Prime beneficiaries

Beneficiary Category		Within 60-min	
MTF Prime ²	2,114	69	0
Reliant	138	63	0
Medicare Eligible	1,196	518	0
Total	3,448	650	0

2: Includes 10 Medicare Eligible MTF Prime beneficiaries

Impacted Beneficiaries:

<u>Specialty OP (if applicable):</u> MTF Prime + Reliant + Medicare Eligible (OP Workload) (MTF Service Area ID)

PC: MTF Prime + Plus + Reliant (PRISM Area ID)

Note: To estimate the geographic market within a 30-minute, and 60-minute, drive time of the MTF, we assumed an average driving speed of 30 MPH, and thus a 15-mile radius for the 30-minute standard, and a 40-mile radius for the 60-minute standard, around the zip code of the MTF was determined as the geographic market

Network Assessment: Rock Island Arsenal (2 of 2)

The potential impact of new MHS Beneficiaries on the total population is well below the 10% threshold for both population groups and thus will not materially impact supply and demand of services in the Rock Island Arsenal market

Primary Care: MTF Prime, Reliant, and Plus Population

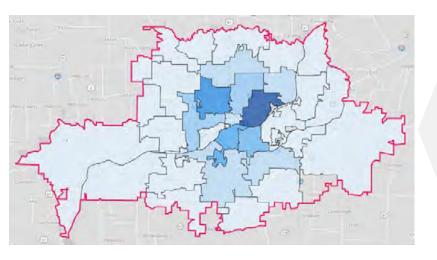
Age Group	MHS Impacted Population	% of Total MHS Impacted Population	Population Total	% of Population Total	Target Population Introduced
0 to 4	116	5.2%	23,320	6.2%	0.5%
5 to 14	408	18.2%	47,244	12.6%	0.9%
15 to 17	131	5.9%	14,074	3.8%	0.9%
18 to 24	222	9.9%	31,428	8.4%	0.7%
25 to 34	269	12.0%	49,656	13.2%	0.5%
35 to 44	441	19.6%	42,652	11.4%	1.0%
45 to 64	654	29.1%	101,743	27.1%	0.6%
65 and over	5	0.2%	64,657	17.3%	0.0%
Total	2,246	100.0%	374,774	100.0%	0.6%

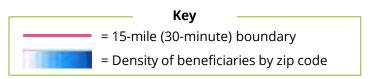
Specialty OP: MTF Prime, Reliant, and Medicare Eligible Population

Age Group	MHS Impacted Population	% of Total MHS Impacted Population	Population Total	% of Population Total	Target Population Introduced
0 to 4	123	3.0%	37,886	6.0%	0.3%
5 to 14	425	10.4%	79,375	12.5%	0.5%
15 to 17	140	3.4%	24,220	3.8%	0.6%
18 to 24	284	6.9%	52,155	8.2%	0.5%
25 to 34	297	7.2%	78,991	12.5%	0.4%
35 to 44	460	11.2%	70,902	11.2%	0.6%
45 to 64	737	18.0%	172,980	27.3%	0.4%
65 and over	1,632	39.8%	117,645	18.6%	1.4%
Total	4,098	100.0%	634,154	100.0%	0.6%

Rock Island Arsenal: Network Adequacy Analysis (1 of 2)

Primary Care



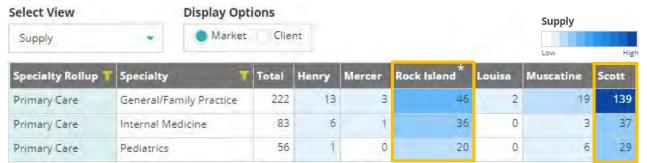


- The above geography represents a 15-mile radius, which was used due to this geography being an **urban area**
- The identified drive time includes 50 zip codes, one complete county (Rock Island) and five partial county (Henry, Louisa, Mercer, Muscatine and Scott)
- Of the 2,246 impacted primary care beneficiaries attributed to Rock Island Arsenal, 100% are represented within the 15-mile radius boundary

		Number of Physicians
Family Practice	49	102
General Practice	1	
Internal Medicine	30	30
Pediatrics	12	30
Grand Total	92	162

Rock Island Arsenal: Network Adequacy Analysis (2 of 2)

The **commercial primary care providers** within the 30-minute drive-time standard **may be capable** of accepting the specific demand from the **2,246** impacted beneficiaries



Current Supply (Not Limited to TRICARE)

 The supply of primary care physicians is concentrated in Rock Island county, where the MTF is located, and Scott counties, which is located directly adjacent to the MTF

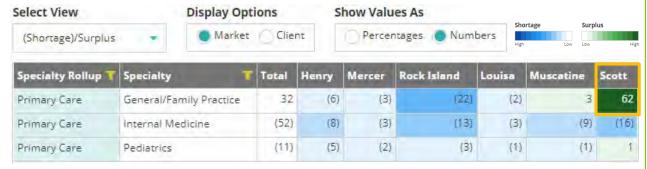


Forecasted Demand

- Population growth over the last five years (2014 to 2018) has been stagnant at 0.8%
- Over the next five years (2019 to 2023) growth is forecasted to increase slightly to 1.9%

Resulting Shortage/Surplus

- Shortages of Internal Medicine and Pediatric physicians are projected across the market area, although a large surplus of General / Family Practice physicians is expected in Scott county
- The large surplus in Scott county may help feel gaps in counties where most beneficiaries reside (Scott & Rock Island)
- The market may be capable of accepting increased demand from impacted beneficiaries however, should be monitored to ensure adequacy over time



^{*}County in which MTF is located

Rock Island Arsenal: Targeted Practice Profiles (1 of 2)

Based on the number of primary care practices accepting TRICARE or other government-sponsored insurance and offering after hours care, we expect a large number of providers to meet MHS access standards

Primary Care Practice Profiles

Practice Site Size	Number of Practice Sites Average Physic	ians per Site
Small (1-4)	81	2.0
Medium (5-9)	10	5.5
Large (10+)	1	29.0
Grand Total	92	3.2

Practice Name	Monthly Extended Hours
Trinity Hospitalist Program	105.0
Genesis Healthplex Moline Lab	23.0
UnityPoint Clinic Express Care - North Port	13.0
Quad Cities Pediatrics	9.0
Familycare Partners Of The Quad Cities PC	5.0
Sound Physicians	5.0
Quad City Family Physicians PC	5.0
UnityPoint Clinic Internal Medicine At Mulberry	4.0
Genesis Health Group	3.0
Grand Total	172.0

HS Alignment	Number of Practices	Number of Physicians
Other		1
(Aligned to Multiple Health Systems)	6	1 4
Unitypoint health	1	4 3
Genesis Health System	1	6 7
Grand Total	9	2 16

Hospital Alignment		Number of Physicians
Genesis Medical Center Davenport West	5	49
Genesis Medical Center-East	10	30
(Aligned to Multiple Hospitals)	17	26
Unitypoint Health Trinity Rock Island	7	15
Genesis Medical Center Silvis	5	12
Unitypoint Health Trinity Bettendorf	4	11
Unitypoint Health Trinity Muscatine	3	8
Trinity Medical Center Moline	2	6
Genesis Medical Center De Witt	1	3
Hammond Henry Hospital	1	1
University Of Iowa Hospitals & Clinics	1	1
Practices without a Physician Count	36	
Grand Total	92	162

Practices without a physician count have either opted to not participate in data.medicare.gov or have declined not to answer survey questions

Rock Island Arsenal: Targeted Practice Profiles (2 of 2)

While ability and willingness to accept TRICARE patients must be confirmed, the vast majority of providers in the Rock Island Arsenal market are accepting government-sponsored insurance, and many are already contracted to provide services to TRICARE beneficiaries

Primary Care Providers

Likelihood of offering services to TRICARE	Number of	Number of
members	Sites	Physicians
Contracted with TRICARE	5.	4 93
High Likelihood*		3 2
Medium Likelihood	3	4 66
Low Likelihood		1 1
Grand Total	9.	2 162

<u> </u>
actice
;
;
1edicine
actice
actice
1
actice
actice
actice
actice
actice
actice

Currently Contracted - The provider organization has a history of submitting In-Network claims to TRICARE
 High Likelihood* - The provider organization has a history of submitting Out-of-Network claims to TRICARE
 Medium Likelihood - Providers are accepting Medicare and/or Medicaid
 Low Likelihood - The provider organization has a history of not accepting Government Sponsored Health Planpatients

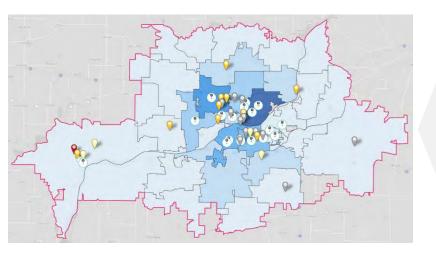
^{*}Note: The current TPA providing claims processing services for the TRICARE FOR LIFE beneficiary designation do not provide and "In-Network" designation during the claims process. These provider claims are marked as Out-of-Network by default

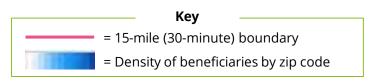
Appendix A

1. Alternate Slides

Rock Island Arsenal: Network Adequacy Analysis (1 of 2)

Primary Care





- The above geography represents a 15-mile radius, which was used due to this geography being an **urban area**
- The identified drive time includes 50 zip codes, one complete county (Rock Island) and five partial county (Henry, Louisa, Mercer, Muscatine and Scott)
- Of the 2,246 impacted primary care beneficiaries attributed to Rock Island Arsenal, 100% are represented within the 15-mile radius boundary

		Number of Physicians
Family Practice	49	102
General Practice	1	
Internal Medicine	30	30
Pediatrics	12	30
Grand Total	92	162

Network Assessment: Rock Island Arsenal

The table below breaks out the potentially impacted TRICARE beneficiaries by county of residence to determine the geography for a network adequacy analysis that conservatively estimates the appropriate drive-time standards for the specific scenario under evaluation

lowa					Illinois							
County	Cedar	Clinton	Louisa M	luscatine	Scott	Bureau	Henry	Knox	Mercer	Rock Island	Warren	Whiteside
Primary Care (MTF	0	0	0	0	1,199	0	57	0	15	974	0	0
Prime, Reliant & Medicare Eligible)	0.0%	0.0%	0.0%	0.0%	53.4%	0.0%	2.5%	0.0%	0.7%	43.4%	0.0%	0.0%
Specialty OP (MTF	41	129	4	98	1,762	1	253	207	79	1,445	6	73
Prime, Reliant, Medicare Eligible)	1.0%	3.2%	0.1%	2.4%	43.0%	0.0%	6.2%	5.0%	1.9%	35.3%	0.1%	1.8%

Primary Geography for Evaluation:

Primary Care Services:

Rock Island and Scott Counties

<u>Specialty Care Services:</u>

Henry, Mercer, Muscatine, Rock Island, and Scott counties

Secondary Geography for Evaluation:

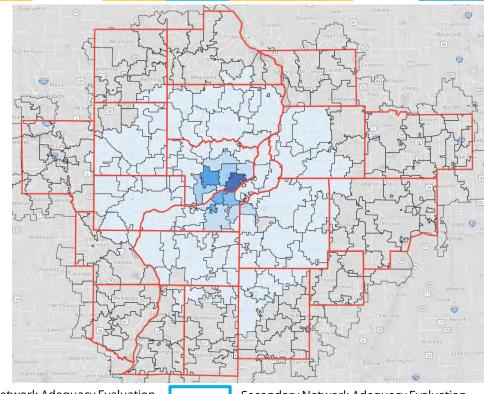
Primary Care Services:

Henry and Mercer Counties

Specialty Care Services:

Cedar, Clinton, Knox, and Whiteside counties

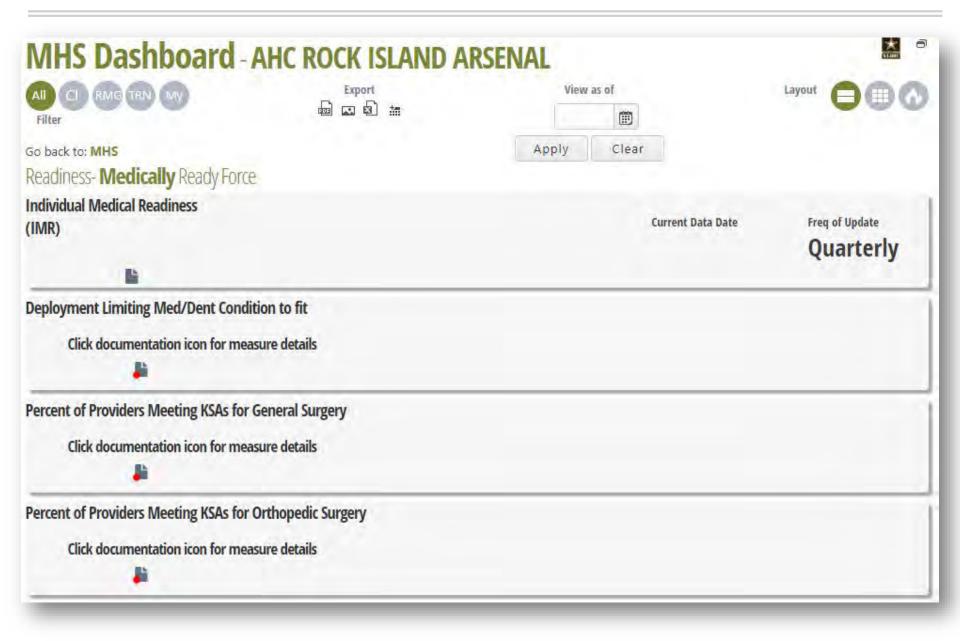
Drive-time boundary is the county that encompasses zip codes within drive time radius from MTF



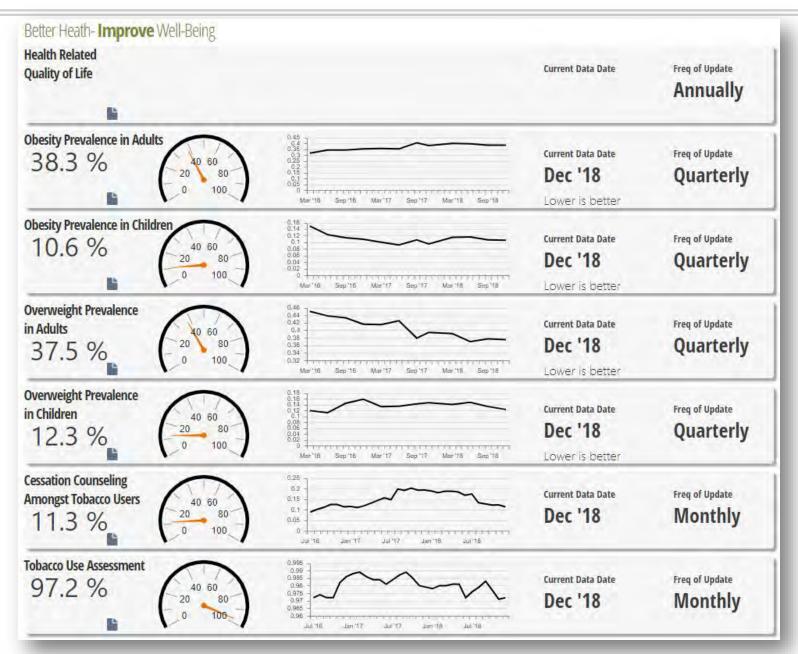
Primary Network Adequacy Evaluation

Secondary Network Adequacy Evaluation

Part D: P4I Measures (1 of 17)



Part D: P4I Measures (2 of 17)



Part D: P4I Measures (3 of 17)



Part D: P4I Measures (4 of 17)

Better Care- Improve Safety	
Catheter-Associated Urinary Tract Infections - SIR	Current Data Date Freq of Update Quarter
In the second se	Lower is better
Central Line-Associated Bloodstream Infections - SIR	Current Data Date Freq of Update Quarter
là la	Lower is better
WSS (Wrong Site Surgery)	Current Data Date Freq of Update Quarter
	Lower is better
URFO (Unintended Retained Foreign Objects)	Current Data Date Freq of Update Quarter
- I	Lower is better
NSQIP (30 Day) All Case Morbidity Index Click to view the report	
NSQIP (30 Day) All Case	
Mortality Index Click to view the report	

Part D: P4I Measures (5 of 17)



Part D: P4I Measures (6 of 17)



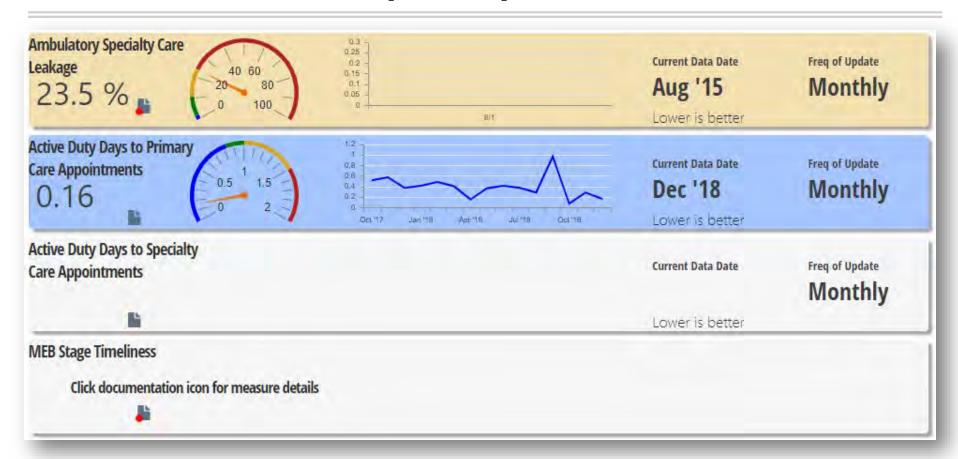
Part D: P4I Measures (7 of 17)



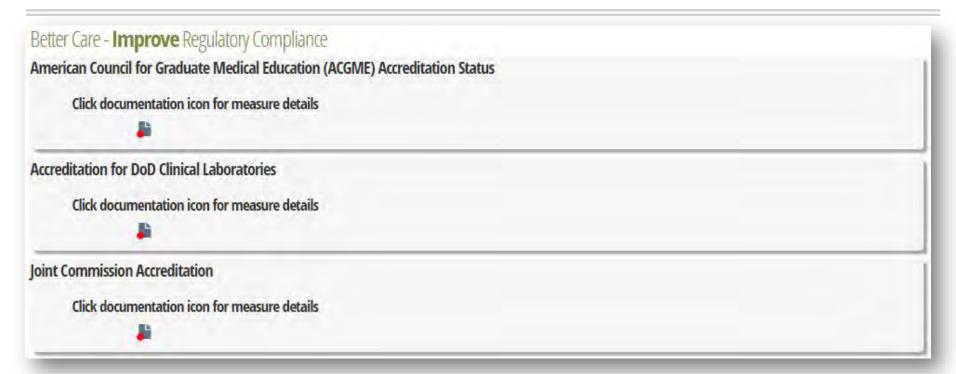
Part D: P4I Measures (8 of 17)



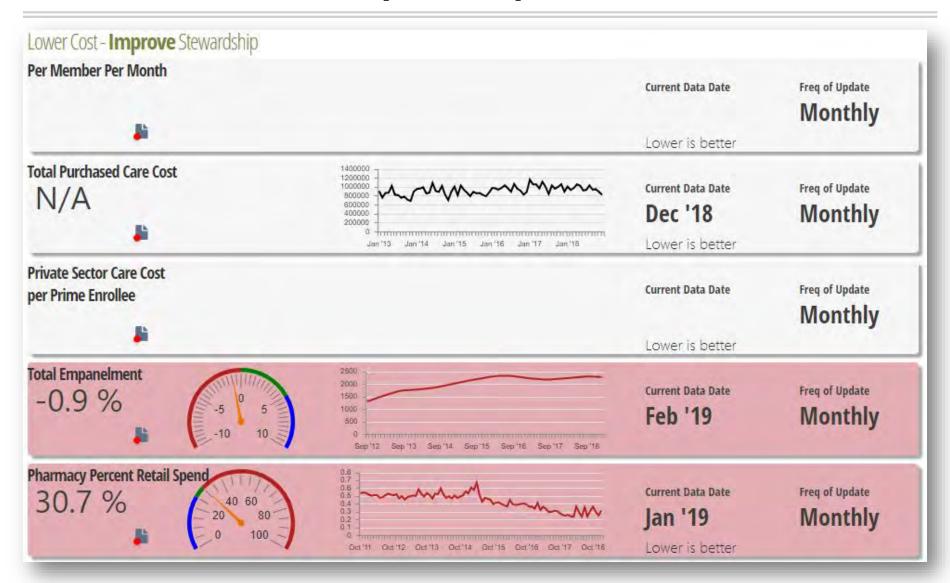
Part D: P4I Measures (9 of 17)



Part D: P4I Measures (10 of 17)



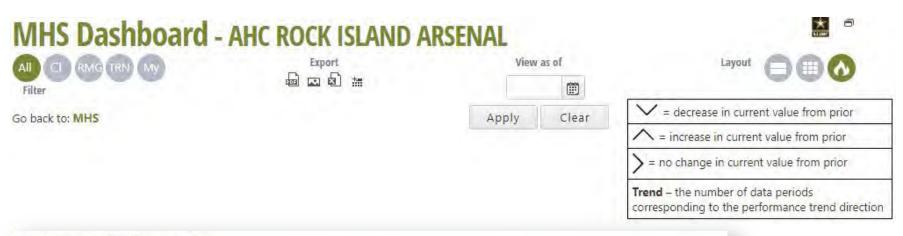
Part D: P4I Measures (11 of 17)



Part D: P4I Measures (12 of 17)



Part D: P4I Measures (13 of 17)



Measure	Data As Of	Next Refresh	Red	Yellow	Green	Blue	ARSENAL	CISLAND
IMR	-	4/2019	-	÷	4	-	Current - Performance -	Prior - Trend -
Deployment Limiting Med/Dent Condition		7/2019	2	÷	14.0	-	Current - Parformance -	Prior - Trend -
Percent Meeting KSA General Surgery	-	5/2019		-			Current - Performance -	Prior - Trend
Percent Meeting KSAs Orthopedic Surgery		5/2019	ls/			*	Current - Performance	Prior - Trend

Part D: P4I Measures (14 of 17)

Measure	Data As Of	Next Refresh	Red	Yellow	Green	Blue	AHC ROCI	ISI ANI
incusure	Data A3 OI	NEAT NEITESII	neu	TCHOW	diceii	Dide	ARSENAL	LIDEALINE
	1						Current	Prior
All and the second							+	+
HRQOL	18	9/2019	-	-	1,87	75.0	Performance	Trend
							9	-
	IN.						Current	Prior
AL DESCRIPTION OF THE PROPERTY							38.3 %	38,4 %
Obesity in Adults	12/2018	5/2019	+	-	- 4	3	Performance	Trend
Lower is better							V	3
-	IK.						Current	Prior
A STATE OF THE STA							10.6 %	10.7 %
Obesity in Children	12/2018	5/2019				+	Performance	Trend
Lower is better							V	2
							Current	Prior
of the second state of the second							37.5 %	37.7 %
Overweight in Adults	12/2018	5/2019		-	-	1	Performance	Trend
Lower is better							V	1
-	-						Current	Prior
THE RESERVE OF THE PARTY OF THE	77.55.55						12.3 %	13.3 %
Overweight in Children Lower is better	n 12/2018	5/2019	~	3	9	-	Performance	Trend
rower is better							V	2
	L						Current	Prior
Lean Real Asia	45.000						11.3 %	12.2 %
Tobacco Counseling	12/2018	4/2019	1	-	0+0	(3)	Performance	Trend
							V	1
1/2	L.						Current	Prior
A STATE OF THE STA	NO						97.2 %	97.1 %
Tobacco Use	12/2018	4/2019	1	-			Performance	Trend
Assessment							^	1

ata As Of	Next Refresh	Red	Yellow	Green	Blue	AHC ROCK ARSENAL	CISLANE
						Current	Prior
						н	
-	5/2019		-			Performance -	Trend -
						Current	Prior
-	3/2019						
	7,510					Performance -	Trend -
						Current * 53.80 %	Prior ⁶ 93.39 %
6/2018	3/2019	< 85%	>= 85%	>= 88%	>= 91%	Performance	Trend
						V	3
ata AS OT	Next Refresh	Ked	Yellow	Green	Blue	ARSENAL	7.17
							Prior
						Current	-
-	4/2019	*	-	1.00	+	Performance -	Trend -
						Current	Prior
						2	*
-	4/2019	-	-	1-1		Performance	Trend
						-	-
						Current	Prior
1	4/2019	-	-	-	44	Performance	Trend
						-	-
						Current	Prior
	4/2019					Current -	Prior
	6/2018 fety ata As Of	- 3/2019 6/2018 3/2019 fety ata As Of Next Refresh - 4/2019	- 3/2019 - 85% 6/2018 3/2019 < 85% fety ata As Of Next Refresh Red - 4/2019 - 4/2019 -	- 3/2019	- 3/2019	- 3/2019	- 3/2019

Part D: P4I Measures (15 of 17)

Measure	Data As Of	Next Refresh	Red	Yellow	Green	Blue	AHC ROCI ARSENAL	C ISLANI Prior
Diabetes A1c Testing	12/2018	4/2019	< 90.54%	>= 90.54%	>= 93.37%	>= 94.89%	94.55 % Performance	87.72 % Trend 2
Low Back Pain	12/2018	4/2019	< 73.91%	>= 73.91%	>= 78.57%	>= 82.98%	70.21 % Performance	Prior 68.00 % Trend
Children w/Pharyngitis	10000000	4/2019	< 86.86%	>= 86.86%	>= 90.61%	>= 94.12%	Current ⁸ 97.92 % Performance	Prior 98.11 % Trend 2
Breast Cancer Screening	12/2018	4/2019	< 73.55%	>= 73.55%	>= 77.49%	>= 81.04%	75.42 % Performance	75,00 % Trend
Cervical Cancer Screening	12/2018	4/2019	< 75.91%	>= 75.91%	>= 79.02%	>= 82.48%	79.50 % Performance	Prior 78.65 % Trend 2
Colon Cancer Screenin	1 1 7 1	4/2019	< 63.34%	>= 63.34%	>= 70.21%	>= 74.7%	Current ^a 83.33 %	Prior 82.07 % Trend 2

							Current * 37.50 %	Prior *44.44 %
7-Day Mental Health	12/2018	4/2019	< 51.72%	>= 51.72%	>= 62.9%	>= 69.68%	Performance	Trend
All Cause Readmissions Lower is better		5/2019	i		y		Current - Performance	Prior - Trend -
Well Child	12/2018	4/2019	< 81.9%	>= 81,9%	>= 86.59%	>= 89.81%	87.50 % Performance	Prior 6 92.86 % Trend 1
IQI#33 Primary Cesarean Section Lower is better	,	4/2019	Ţ	à	,	,	Current - Performance -	Prior - Trend
Postpartum Hemorrhage Lower is better		4/2019				4	Current - Performance -	Prior - Trend -
Unexpected Newborn Complication #716 Lower is better	ı	4/2019	T.		2		Current - Performance -	Prior - Trend

Part D: P4I Measures (16 of 17)

Measure	Data As Of	Next Refresh	Red	Yellow	Green	Blue	ARSENAL	(ISLAND
							Current ^a	Prior 6 0.65
24 Hour Appts Lower is better	3/20	19 5/2019	>1.50 Days	<=1.5 Days	<=1 Days	<=0.83 Days	Performance	Trend 2
Future Appts	là .						Current ⁸ 2.18	Prior 4 2.53
Lower is better	3/20	19 5/2019	>8 Days	<=8 Days	<=7 Days	<=2.3 Days	Performance	Trend 1
PC Leakage (Recap)	12/20	18 5/2019	>= 12.00%	< 12.00%	<= 8.00%	<= 3.00%	Current * 15.85 %	Prior * 12.41 %
Lower is better	12/20	10 5/2019	>= 12.00%	< 12.00%	<= 0.00%	<= 3.00%	Performance	Trend 1
PCM Continuity	1/20	. F/2010	< 55%	een	>= 65%	>= 75%	Current * 92.27 %	Prior 95.88 %
PCW Continuity	3/20	19 5/2019	< 55%	>= 55%	>= 65%	>= 75%	Performance	Trend 1
Better Care- Optimi	ze & Stand	lardize Access						
Measure	Data As Of	Next Refresh	Red	Yellow	Green	Blue	AHC ROCK	CISLAN
	là						Current	Prior
SM Enrollment	-	4/2019		-	1.0		Performance	Trend -
	E .						Current	Prior
SM Response Time 1 Day		4/2019	-			9	Performance	Trend

1							Current *	Prior
Getting Care When Needed	9/2018	3/2019	<81.20%	>=81.20%	>=84.40%	>=87.20%	81.12 % Performance	95.01 % Trend 1
Specialty: Referral to Book Lower is better	12/2017	4/2019	>4 Days	<=4 Days	<=3 Days	<=1 Day	Current ⁴ 2.14 Performance	Prior 5.79 Trend 2
Specialty: Booked to Appt Lower is better	12/2017	4/2019	>24 Days	<=24 Days	<=15 Days	<=7.5 Days	28.79 Performance	Prior 1 32.02 Trend
Amb Specialty Care Leakage Lower is better	8/2015	4/2019	> 23.7%	<= 23.7%	<= 10.7%	<= 2.0%	23.5 % Performance	Prior Trend
AD: Days To Primary Care Lower is better	12/2018	3/2019	>1.5 Days	<=1.5 Days	<=1 Days	<=0.83 Days	O.16 Performance	Prior 0.28 Trend
AD: Days To Specialty Care Lower is better	-	3/2019			(;)		Current Performance	Prior - Trend
MEB Stage Timeliness		5/2019				31	Current - Performance	Prior - Trend

Part D: P4I Measures (17 of 17)

Measure	Data As Of	Next Refresh	Red	Yellow	Green	Blue	AHC ROCK	ISLAND
							ARSENAL	
1							Current	Prior
ACGME Accreditation		9/2019						
Status		9/2019		-	1.4		Performance	Trend
Status							*	-
1	4						Current	Prior
All and the second second							- 2	*
Accreditation for DoD	121	3/2019	4	-	1.	21	Performance	Trend
Clinical Laboratories							-	-
_							Current	Prior
J.	ì						Curent	enor
Joint Commission		3/2019	-			100	2.1	
Accreditation		-,					Performance	Trend
ower Cost- Improve	Stewardship							
	Stewardship Data As Of	Next Refresh	Red	Yellow	Green	Blue	AHC ROCK	(ISLAN
Measure	Data As Of	Next Refresh	Red	Yellow	Green	Blue	ARSENAL	
	Data As Of	Next Refresh	Red	Yellow	Green	Blue		(ISLAN
Measure	Data As Of	Next Refresh	Red	Yellow	Green	Blue	ARSENAL Current -	Prior -
Measure PMPM	Data As Of		Red	Yellow	Green	Blue -	ARSENAL	Prior
Measure PMPM Lower is better	Data As Of		Red	Yellow	Green -	Blue -	ARSENAL Current - Performance -	Prior - Trend -
Measure PMPM	Data As Of		Red	Yellow -	Green -	Blue	ARSENAL Current - Performance - Current	Prior - Trend - Prior
Measure PMPM Lower is better	Data As Of	5/2019		Yellow		- <= Next FY	ARSENAL Current - Performance - Current: \$820,88k	Prior - Trend - Prior \$887.65k
PMPM Lower is better Total Purchased Care	Data As Of		Red > FY Target	Yellow	Green <= FY Target	÷	ARSENAL Current - Performance - Current	Prior - Trend - Prior \$887.65k
PMPM Lower is better Total Purchased Care Cost	Data As Of	5/2019		Yellow		- <= Next FY	ARSENAL Current - Performance - Current \$820.88k Performance	Prior - Trend - Prior \$887.65k Trend 2
PMPM Lower is better Total Purchased Care Cost Lower is better	Data As Of 12/2018	5/2019		Yellow		- <= Next FY	ARSENAL Current - Performance - Current: \$820,88k	Prior - Trend - Prior \$887.65k Trend 2 Prior
PMPM Lower is better Total Purchased Care Cost Lower is better	Data As Of - 12/2018	5/2019		Yellow		- <= Next FY	ARSENAL Current - Performance - Current \$820.88k Performance	Prior - Trend - Prior \$887.65k Trend 2
PMPM Lower is better Total Purchased Care Cost Lower is better	Data As Of - 12/2018	5/2019		Yellow		- <= Next FY	ARSENAL Current - Performance - Current \$820.88k Performance	Prior - Trend - Prior \$887.65 Trend 2 Prior

	L WOLD						Current * -0.9 %	Prior * -0.6 %
Total Empanelment	2/2019	4/2019	<	-	< but >=	>=	Performance	Trend 5
	1,000	Sast			200	11 0000	Current * 30.7 %	Prior * 30.7 %
Pharmacy Percent Retail Lower is better	1/2019	5/2019	> 30%	-	<= 30%	<=25%	Performance	Trend
1							Current	Prior
AD: Spec Prov Efficiency	1	4/2019	÷	-	-	1	Performance	Trend
Th.							Current	Prior
0 110 04 110		111112					7	9
Overall Occ Rate (US)	(2)	4/2019			t	Ø	Performance -	Trend
10.00							Current	Prior
1010 0 100							+	
ICU Occ Rate (US)	19	4/2019		8		•	Performance -	Trend
-							Current	Prior
li li							- Current	7
ESA Benefit	14	6/2019	4	0	(1)	4	Performance	Trend
							6	4

Part E: Base Mission Brief





US ARMY GARRISON ROCK ISLAND ARSENAL

Installation Management Command integrates and delivers base support to enable readiness for a globally-responsive Army









We are the Army's Home

Serving the Rugged Professional

USAG RIA Vision and Mission

Garrison Vision

An innovative, professional workforce providing sustainable facilities and efficient, effective services and support for our Nation's Warfighters

IMCOM and Garrison Mission
IMCOM integrates and delivers base
support to enable readiness for a
globally-responsive Army



IMCOM Commanding General Priorities

E S 9

IMCOM TOP 5

- 1. Infrastructure
- 2. Protection
- 3. Support to Training
- 4. Soldier/Civilian Employee Programs
- 5. Family Programs







A Global Command and Control Installation



Local economic impact over \$1.2B per year

> Impacts over 14K community jobs

Civilians 4,891 **Contractors** 459 **532** 516

Active Military Reserve Military

- The only full service Army installation in lowa, Illinois and Minnesota
- Supports more than 54K Active, Reserve and Retired Military, Civilian Employees and Family Members within a 150 mile radius
- Home to over 60 DoD Organizations and Private Companies with a global impact

RIA workforce residence **IA 48% IL 52%**

Education Levels Associate's+ 46% Bachelor's+ 54% Master's 19% **Veterans comprise 42%** of the workforce

> **Average Salary** \$75,989 **Average Length of** Service 17 years

Since 1865, RIA has been a National Treasure & a cornerstone in the Quad City Community







Special Aspects






















Since 1862, RIA has been a National Treasure & a cornerstone in the Quad City Community





Rock Island Arsenal History

1814 Furthest West battles of the War of 1812

1816 Fort Armstrong Established

1832 Admin/Log center for Blackhawk War

1836-45 Supply Depot for frontier

1856 First Bridge over Mississippi

1862 RIA Established

1863 to 1865 Confederate POW Camp

1866 to 1893 Stone Shops Built. Largest public works project of the 19th Century

1870 to Present Manufacturing for Army in the field

1898-1901 Spanish/American War -- Shipments to Cuba and Philippines

1917-19 WWI Rifles, ammo, artillery for AEF

1920-38 Army's tank development center


1938-45 WWII Artillery, machine guns, RI Ordnance Depot

Cold War Support to Soldiers; REARM; growing office complex

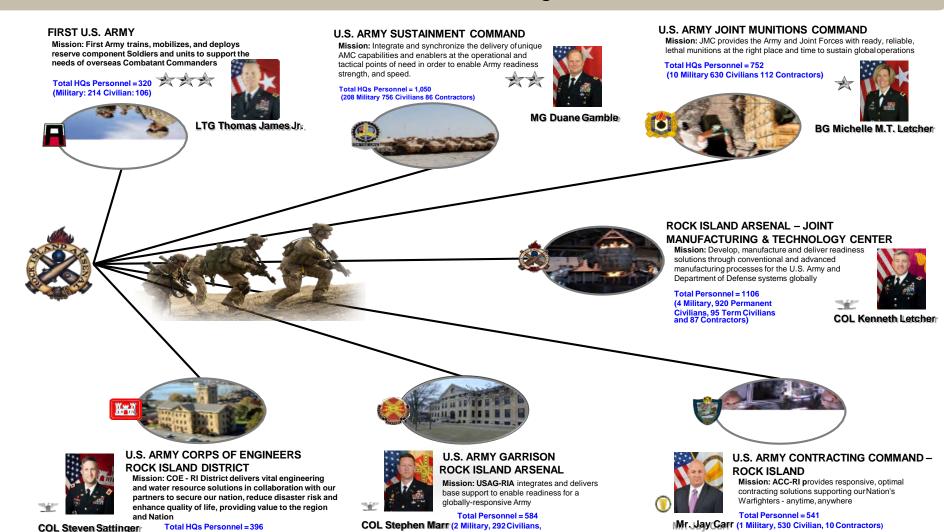
2001 to Present OIF/OEF - M119 / Armor Kits / M7 Forward Repair Sets; global management of logistics

7 July 2012 150th Anniversary Celebration

Present Continuing to support Army Readiness



Rock Island Arsenal Major Commands







96 Non-Appropriated Funds, 194 Contractor)

(4 Military 392 Civilians)

A Global Command and Control Installation



Army Sustainment Command



Joint Munitions Command



Army Contracting Command – Rock Island



First Army



Corps of Engineers





Installation Organizations

DoD/Army

"Big Ten"

Army Sustainment Command First Army Headquarters

Army Joint Munitions Command

Joint Manufacturing & Technology Center Army Contracting Command-Rock Island

Army Corps of Engineers- Rock Island District

Army Civilian Human Resources Agency

Combat Capabilities Development Command

- Armaments Center
- Chemical Biological Center USAG Rock Island Arsenal

Army Audit Agency

Army Civilian Data Center

Army Corps of Engineers Louisville District

Army Health Clinic

Army Reserve Element – ASC ARE

Army TMDE Support Center

Civil Support Readiness Group-East

Defense Acquisition University

Defense Commissary Agency

Defense Logistics Agency Document Services

Defense Logistics Agency Liaison Office

Defense Logistics Agency Disposition Services

Logistics Readiness Center-Rock Island Arsenal Network Enterprise Center-Rock Island Arsenal

Network Operations Center

Network Operations Center

Program Executive Office Enterprise Information Systems

Public Health Command

Reserve Component Support Team

RI Resident Office (902d MI Group)

Small Business Administration Liaison

Joint Services

Air Force Liaison Office Army & Air Force Exchange Service Marine Corps Liaison Office

(Ammo and Supply)

Marine Corps Reserve

Marine Safety Detachment

Navy Liaison Office

Naval Surface Warfare Center

Naval Operational Support Center

United States Coast Guard

Illinois Army National Guard

Veterans Administration

Rock Island National Cemetery

JMTC Partnership Agreements

Quad City Manufacturing Laboratory

Non-Governmental Organizations

Day & Zimmermann Inc.

DynCorp

Flint Cliffs Manufacturing

Hancock Management, LLC

John Kraft Building Specialists

KBR

Northrup Grumman

RIA Development Group

Spirit Partners

Vectrus Systems Corporation

Vista International

URS Federal (AECOM)

Rock Island Arsenal Federal Credit Union

Thrift Shop/Welcome Club

AMI Vending

United Services Organization

as of 3 Apr 19





Quad City Congressional Delegation









Quad City Mayors





Reggie Freeman East Moline, IL

- Elected Mayor in 2017
- Former Police Chief of East Moline (ret. 2004)
- Former regional manager for IL Sec. of State Driver Services
- New mayor that brings a law enforcement and State of Illinois background to position



Mike Thoms Rock Island, IL

- Elected Mayor in 2017
- Former Renaissance Rock Island President
- Former Executive of Thoms-Prostler Co (TPC food services)
- Co-owner of Fyre Lake Golf Course
- No previous public service positions
- New mayor that brings a business background



Stephanie Acri Moline, IL

- Elected Mayor in 2017
- BS in Mechanical Engineering
- Served as Alderman at Large for Moline from 2011-2017
- Serves on Junior Achievement Board
- New Mayor who has advanced experience in manufacturing
- Owner of Evans
 Premium Manufacturing



Bob Gallagher Bettendorf, IA

- Elected Mayor in 2011
- BA in Communications and Psychology, University of Iowa; JD Marquette Law School
- Serves on the Eastern lowa Community
 College Board and RIADG
- Partner in law firm



Frank Klipsh Davenport, IA

- Elected Mayor in 2015
- BS in Health and Physical Education, SW Missouri St.; Masters in Education, University of Arizona
- Serves on Palmer College of Chiropractic
- Bring new business mindset to group of mayors
- Former CEO of Scott County YMCAs

Integrated RIA-QCA Community

Contribute to the Quad Cities Community

QC School District Engagement and Opportunities

Promote RIA
Within the Quad Cities

21st Century Workforce

Expand Volunteer, Intern and NPWE Opportunities

Maximize Installation Health, Wellness, & Resiliency

Partner with
Academia on
Education & Training

Quality of Life

Integrate
Military Childreninto
Quad Cities Schools

Innovative FMWR
Programs that support
the Arsenal Team

Provide Quality Child & Youth Services

Transformation

Cost Reduction Campaign – Preserve Future Buying Power

Tri-Garrison and
Bi-State Collaboration

Develop Quarters 1 into an Asset Shared With the Community

Infrastructure & Sustainability

Prioritize Infrastructure Sustainment

Provide Space to DOD & Federal Entities

Utility System Security, Efficiency, and Resilience

Outcomes

... Continue to build sustained community relations capitalizing on already strong relationships to maximize involvement

... Educated, trained, healthy, and productive workers and leaders

... A desirable, family-oriented community to live, play, and work with standard and equitable services and support to Service Members, Families, Retirees, Veterans, and DOD Civilians

... A collaborative Federal, Public, Private environment contributing to the economic prosperity of the Quad Cities

... Infrastructure that supports tenant missions, secure utilities, and an energy self-sufficient installation End-State RIA 2040

...A collaborative Federal, Public, Private environment

...Meet the readiness needs of the Army

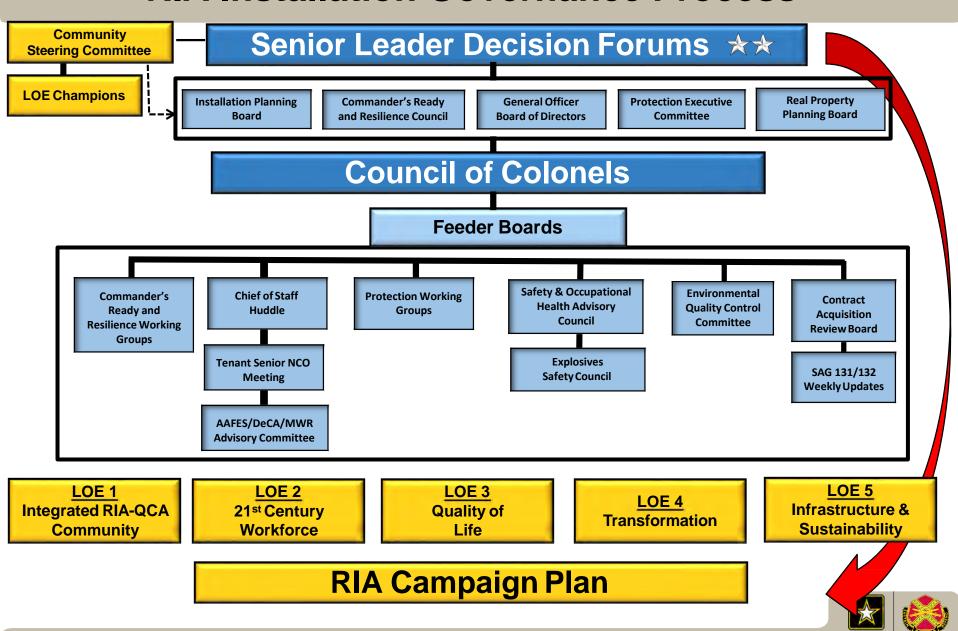
...Joined with our Quad Cities Community to participate in the Q2030 Vision

...Strategic partnerships focused on the future





RIA Installation Governance Process



61

Rock Island Arsenal Initiatives

Rock Island Arsenal Initiatives



Expand Educational Partnerships with QCA School Districts



Quarters One/Golf Course and Associated Facilities Enhanced Use Lease



Army Family Housing



Cost Reduction Campaign

(Energy, Acquisition, IGSA's, Services)





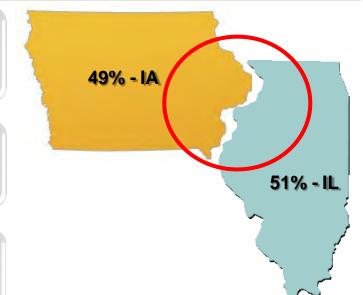
US Army Garrison Rock Island Arsenal





PERSONNEL

•	Military	2
•	DA Civilians	224
•	Non Appropriated Funds	175
•	Contractors	130




AVERAGE AGE OF WORKFORCE

•	Age	46
•	Retirement Eligible	12%



EDUCATION LEVELS

•	Bachelor's	26%
•	Master's or above	11%



 Military 	\$ 278.0K
 Civilian 	\$ 22.6M
NAF	\$ 6.0M



SERVICE CONTRACTS

 Annual Value \$22.6M

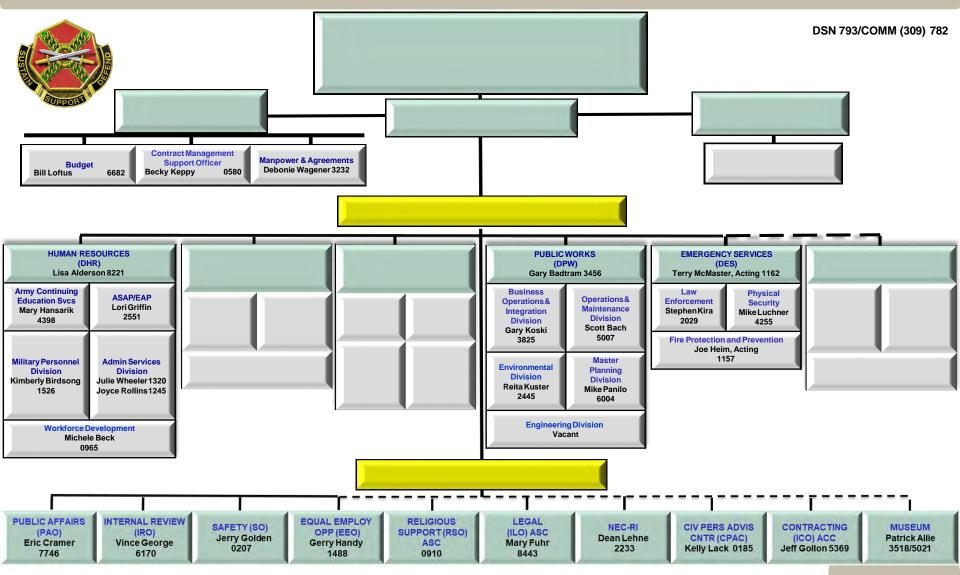


Providing sustainable facilities and services to support our Nation's Warfighters





USAG RIA ORGANIZATIONAL STRUCTURE







School Support Services

School Districts Served Rural Area:

Metropolitan Area:

* Moline-Coal Valley

* Rock Island-Milan

United TWP

Silvis

East Moline

* Bettendorf

* Davenport

* Pleasant Valley
North Scott

* Servicing School Districts

POC: David VanderHeyden DSN 793-2828

Rufal Area.

Mercer County

Orion

Rockridge

Geneseo

Sherrard

Cambridge



Private Schools:

Alleman

Assumption

Seton Catholic

QC Christian

East Moline Christian

Rivermont Collegiate

Trinity Lutheran

Jordan Catholic

Temple Christian

J.F. Kennedy Catholic

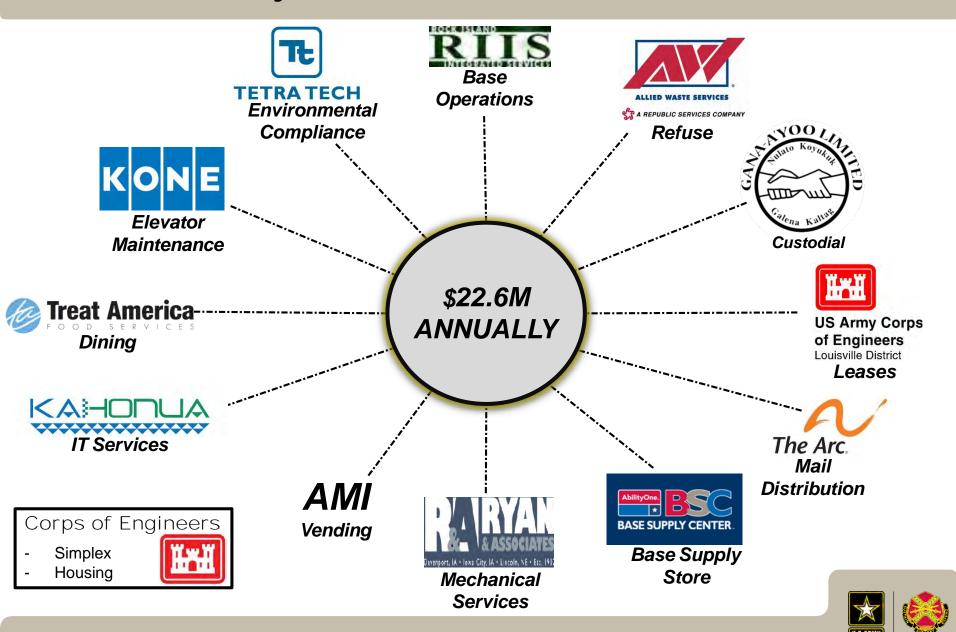
Lourdes Catholic

Bridging between Military youth and local schools





Major Contractors & Services



Community Services



















Family and Morale, Welfare and Recreation







Local Partnerships

SERVICE	ORGANIZATION	
Medical & Behavioral Health	Unity Point/Genesis	
Fire Truck Maintenance	City of Moline, IL	
E-911	County of Rock Island, IL	
Sewage Treatment	City of Rock Island, IL	
Law Enforcement Agencies Data System	State of Illinois	
Sexual Assault Nurse Examiner	Trinity/Genesis	
Military Comfort Support	USO	
DANTES Subject Standardized Test & College- Level Examination Program	Western Illinois University	
Materials, Programming, Youth Programming	Boys & Girls Club of America	
Sports Programs – T-ball, Soccer, Flag Football, Basketball	Two Rivers YMCA	

Working with Quad Cities Chamber to expand into other areas





Local Partnerships

SERVICE	ORGANIZATION
Curriculum & Programming	4-H
US Army Corps of Engineers – Louisville District	Leases
Library Services	City of Davenport, IA
Snacks and Drinks Vending Services	Illinois Committee of Blind Vendors
Computers for Schools	Various organizations through LRC
Presentations & Tours	QC Paranormal Society

Working with Quad Cities Chamber to expand into other areas





Army Family Housing



FY16 Project

Completed October 2018 - 30 duplexes on Rodman Ave and 8 single family homes on west end of RIA

FY15 Project

Completed September 2018 - 33 single family homes on west end of RIA



End State = 80 AFH (New = 71, Existing = 9)





Partially Furnished Administrative Space

BUILDING #	FLOOR	CURRENT TYPE OF SPACE	SQ FT	CAT CODE DESCRIPTION
62	В	Admin Vacant	6,426	Admin GP
90	3	Admin Vacant	9,293	Admin GP
108	1	Admin Vacant	43,347	Admin GP
108	2	Admin Vacant	43,377	Admin GP
109	1	Admin Vacant	5,347	Admin GP
109	2	Admin Vacant	5,313	Admin GP
109	3	Conference Vacant	5,278	Org Classroom
110	2	Admin Vacant	44,137	Admin GP
110	3	Admin Vacant	12,767	Admin GP
131	1	Admin Vacant	2,599	Admin GP
131	2	Admin Vacant	5,903	Admin GP
131	3	Admin Vacant	9,259	Admin GP

193,046 GSF

MOVE IN READY

Adequate space for approximately 850 personnel Space includes cubicles, private offices, conference rooms, secure VTC and ample parking


IN ADDITION

Re-purpose/expansion capability = 239K GSF = 1,039 people





Swing-Span Bridge Structure 320



- Appropriated under Congressional Acts 14 Statute 485, March 2, 1867 and 15 Statute 48, July 20, 1878
- Constructed in 1895
- The 122 year old bridge spans the Mississippi River adjacent to Lock and Dam 15
- Combination highway, railroad, trail and pedestrian structure
- 1,549 foot long roadway deck
- 1,848 foot long railroad deck
- 366 foot long swing span allows passage to river traffic
- 2016 replacement value of \$92M
- Annual Operating Cost ~ \$1.818M
- Annual Sustainment Funding ~ \$358.5K





Rock Island Arsenal Museum

- SECARMY signed an Army Directive on
 Dec 16 forming the Army Museum
 Enterprise (AME), creating executive control of Army Museums under a single Headquarters
- In Feb 17 Center of Military History (CMH) decided to keep the RIA Museum open under the AME
- The RIA Museum transferred from IMCOM/RIA Garrison to the AME on 1 Oct 18
- Garrison will provide the basic infrastructure and municipal services
- CMH hired a Museum Director as of 6 Aug 18, and will hire an assistant





- ASC History Office assumed responsibility for the Museum Resource Center in Jun 17, providing support and access to the archival/photo collection
- RIA Garrison continues to assist in the way forward for the Museum





Closing Thoughts

- RIA is approximately a 1.5 square mile island on the Mississippi River that is absolutely critical to supporting our worldwide forces
- An Installation with a strategic global reach
- If RIA units collectively were a corporation, it would be a Fortune 100 company comparable to John Deere and Alcoa



- Committed to being a collaborative federal, public-private Center of Excellence to meet the readiness needs of the Army and support the economic prosperity of the greater Quad Cities region
- The workforce is highly talented, professional, versatile and experienced. They are critical to the Army and the Defense of our nation





End of Brief



Part F: MTF Mission Brief

USAMEDDAC– Fort Campbell

Command Brief



For The NDAA 17 Section 703 Site Visit

29 April 2019



Pre-decisional – FOUO – Pre-decisional

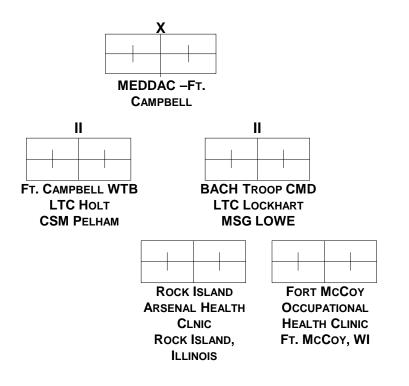
101st MISSION and VISION

- 101st MISSION: The 101st Airborne Division (Air Assault) provides our Nation an unmatched expeditionary Air Assault capability to conduct forcible entry and other worldwide unified land operations in support of combatant commanders.
- FORT CAMPBELL MISSION: Fort Campbell sets the standard for integrating and delivering installation services and base support to ensure readiness, empower resiliency, and enable our Soldiers, families, and civilians, retirees, and community partners to remain...unmatched!
- **VISION:** The 101st Airborne Division (Air Assault) and Fort Campbell provide a premier force projection platform and the best trained, most highly disciplined, and agile and adaptable units that give our Army an unmatched capability to conduct forcible entry Air Assault operations in any environment, and win decisively. Our inspired Soldiers, leaders, and civilians are renowned for physical and mental toughness, innovation, unwavering character, competence, and commitment to our team a team that takes care of one another, is strengthened by our families, and is a superb partner with our community.

As of 01OCT18 UNCLASSIFIED//FOUO Slide 78



MEDDAC – Fort Campbell, KY Command Structure



Mission: USA MEDDAC-Ft. Campbell supports ready Soldiers and healthy Families through high quality, safe, accessible health care; while relentlessly pursuing improvement, providing outstanding service, leveraging innovative technology and developing the next generation of Army healthcare leaders.

Vision: "A Team that delivers Medical Readiness and ensures Ultimate Experiences by providing Optimal Outcomes"





COL McQueen

CSM Earle

BACH Daily Stats

Outpatient Clinic Visits	2,339			
Inpatient Census	27			
Bed Capacity	43			
SRP Soldiers per month	3,500			
Prescriptions	2,270			
Radiology Procedures	489			
Laboratory Procedures	1,643			
<u>Staffing</u>				
Military	433			
Civilian	1,372			
Contract	60			
WTB Cadre	106			
Borrowed Manpower	84			
Students	37			
Total	2092			

MEDDAC – Fort Campbell

• BASIC FACTS MEDDAC-Campbell

- Large Community Hospital
- Warrior Transition Battalion
- Intrepid Spirit Center/ DVBIC
- 72,000+ Enrolled Patient Population
- 2,000 Staff
- 39 Operational Beds
- \$219 Million Annual Operating Budget
- IPAP Phase 2, Lab Tech, Rad Tech, ENT Tech training site
- Major units support: 101st Airborne Division (Air Assault), 586th Hospital Center, 5th SFG, 160th SOAR

Strategic Concerns:

- Medical Readiness
 - Decreasing Musculoskeletal injuries
 - Decreasing overdue PHAs
 - Inpatient Behavioral Health Operational
 - Anthrax vaccination at unit level
 - Integrated Disability Evaluation System Processing
- 2. MTOE-Assigned Personnel
 - Establish Relationships and Processes to Manage MAP
 - VUMC Trauma MTA
 - Army Medicine Individual Critical Task List (ICTL)
- 3. DHA/ NDAA Transition
- 4. Health Service Area Transition
 - Rock Island Arsenal
 - MFGI-Ft. McCoy

Fort Campbell / Rock Island Arsenal Key Leaders

MEDDAC Leaders

- COL Steven Richter, Deputy Commander for Administration
- LTC James Brown, Deputy Commander for Clinical Services
- COL Amanda Forristal, Deputy Commander for Nursing
- Mr. Jim Nix, Deputy to the Commander for Quality and Safety

Fort Campbell Installation Leaders

- MG Brian E. Winski, Commanding General, 101st Airborne Division (Air Assault)
- BG John Brennan, Deputy Commanding General (Operations)
- BG Kenneth Royar, Deputy Commanding General (Support)
- CSM Todd W. Sims, Division Command Sergeant Major
- COL Joseph Kuchan, Garrison Commander
- CSM Jason Osborne, Garrison Command Sergeant Major

Rock Island Arsenal Installation Leaders

- MG Duane A. Gamble, Commanding General, Rock Island Arsenal and Commanding General, Army Sustainment Command
- CSM Joe M. Ulloth, Rock Island Arsenal Command Sergeant Major
- LTG Thomas S. James, Jr., Commanding General, First Army Command
- CSM Todd W. Sims, Command Sergeant Major, First Army Command
- BG Michelle T. Letcher, Commanding General, Joint Munitions Command
- CSM Brian J. Morrison, Command Sergeant Major, Joint Munitions Command
- COL Stephen C. Marr, Garrison Commander
- CSM Brian D. Heffernan, Garrison Command Sergeant Major



Capabilities & Services - BACH

Staffing – BACH :

- AD/Reserve: 433

DAC: 1,372Contract: 60

- WTB Cadre: 106

Borrowed Manpower: 84

Military Students: 37

Bed Capacity:

- Staffed: 43

- Bed Days: 27

Beneficiaries Served:

Eligible: 92,315

MTF Enrolled: 70,619

AD: 25,622

ADFM: 29,154 Ret/Other: 15,843

Network Enrolled: 11,125

ADFM: 2,233 Ret/Other: 8.892

Funding:

- Budget: \$219 Million

- Purchased Care: \$66 Million

Facilities:

- 34 Buildings

- 1,014,510 square feet

- Allergy
- Cardiology
- Dermatology
- Educational and Developmental Intervention
- Exceptional Family Member
- Family Practice
- Internal Medicine
- Ophthalmology
- Occupational Health
- Pain Management
- Pediatrics
- Pharmacy Services
- Physical Therapy / Chiropractic
- Preventive Medicine
- Soldier Health Services
- ➤ SRP
- Traumatic Brain Injury Care
- Warrior Transition Care

- Behavioral Health
- Laboratory Services
- Radiology
- Family Advocacy
- Gastroenterology
- General Surgery
- Neurology
- Nuclear Medicine
- Nutrition Therapy
- Obstetrics / Gynecology
- Occupational Therapy
- Optometry
- Oral Surgery
- Orthopedics
- Otolaryngology
- Podiatry
- Urology
- Sleep Studies
- Aviation / Aerospace Medicine
- > Tele-Endocrinology

A Typical Day at BACH:

- 4 births
- 14 discharges
- 10 surgeries
- 111 ER visits (AD=40)
- 2,270 prescriptions filled
- 137 vaccines
- 489 radiology services
- 1,643 lab services
- 16-20 virtual encounters
- 2,296 outpatient encounters
- 1,300 meals served
- 15 staff members deployed
- 3,500 Soldiers per month processed through SRP Site

Major Units Supported

101st Airborne Division (Air Assault) 5th Special Forces Group 160th Special Operations

Aviation Regiment

44th Medical Brigade US Army Installation

Management Command TN Army National Guard

Capabilities & Services - RIAHC

RIAHC Services Provided

- ➤ Primary Care
- ➤ Behavioral Health
- ➤ Laboratory (Limited)
- ➤ Hearing /Vision Conservation (Limited)
- ▶Pharmacy
- ➤ Health Benefits Advisor

Staffing – RIAHC :

AD/Reserve: 3

- DAC: 21

Beneficiaries Served:

Eligible: 6,730

MTF Enrolled: 2,240

AD: 542 ADFM: 880 Ret/Other: 818

Major Units Supported

Army Sustainment Command First Army Command Joint Munitions Command US Army Installation Management Command

HOW BACH SUPPORTS THE MEDICALLY READY FORCE

SOLDIER and FAMILY / PRIMARY CARE SERVICES

- SCMH Management & Support staff IAW IHSP: Chief, SHS, manages medical staff and schedules to ensure successful delivery of these services. Includes nursing and medical staff assistance support to FORSCOM providers
 - Aviation Medicine heavy with 160th SOAR and 101st CAB
 - 5th SFG transition from SCMH to own clinic. Still requires BACH resources
 - Specialty care through Physical Therapists and 68F/ PT Specialists, Embedded/Integrated Behavioral Health, Clinical Nursing Case Management (RN), Clinical Pharmacist, Dietician, Physical Evaluation Liaison Officer (PEBLO) Assistant, IM/IT network and CHCS/AHLTA platform support, and Joint Commission survey of eligible Cat 500 buildings in support of SCMH.
 - Laboratory, pharmacy, optometry, audiology, physical therapy, and radiology services sufficient to meet active duty demand
- Physical Therapy: Embedded and RPRT
- Fit for Duty Clinic: PT and Ortho provide immediate determination
- **EFMP:** 1,807 Active Duty SM currently enrolled. Dependents managed ~2,600. 102 specialties in the Network (of which we provide 36 in house)

HOW BACH SUPPORTS THE MEDICALLY READY FORCE

SPECIALTY CARE/ ADDITIONAL SERVICES

- Inpatient Behavioral Health: 8 of 12 beds, 15 of 22 Civ. Staff. Demand keeping both in-house and network full
- SUDCC integrated within EBH
- WTU: population 160 w/capacity of 235, supported by 105 staff
- IDES: 8 providers supporting over 1,300 cases per year. Co-located IDES DOD, VHA, VBA, and SMEBC personnel in same facility as best practice
- SRP Support: 66,000 Soldiers annually. All readiness, pre/post-deployment-related immunizations for the installation and virtual PHA for Solders inprocessing FTCKY, significantly reducing the number of Soldiers in MRC 4
- Virtual Health / PHA / Tele Sub Specialty
- INTREPID Spirit: Pain, TBI, Neuro-Psych/Opt., Sleep Lab
- Nutrition Care: ABCP counseling; Enterprise Menu pilot; Health Promotion/ Performance Nutrition
- LOG: CLVIII and Immunizations (Anthrax at unit level)
 - Installation Medical Support Activity (IMSA)
 - Installation Medical Maintenance Activity (IMMA)
- HSA Rock Island, IL and Ft. McCoy, WI. Primary Care, Occ Health and Annual Training Site Spt
- MFGI mission support Ft. McCoy, WI

HOW BACH SUPPORTS THE READY MEDICAL FORCE

- Credentialing, privileging, and primary source verification of licensure of all medical and dental providers IAW AR 40-68
- Vanderbilt Trauma Center Partnership
- MTOE Assigned Support: 50 of 60 are assigned to 531st HC
- MED Augment: 18 staff for an average 200 days (not including ROTC Cadet Summer: 5 staff, average 108 days)
- MEDCOM Directed BACKFILL: 8 staff, total of 227 days
- IPAP Phase II. 15-18 students annually
- MOS Phase II Training courses: LAB Tech (5), RAD Tech (6), OR, OT, OPTHO, ENT Techs (1-2) each)
- VA Resource Sharing Agreement. TVHS growth is in Clarksville. Capacity leakage to BACH for PC, BH and surgeries, to include total joint surgeries
- Social Worker Internship Program (SWIP): 6 students, 2 staff
- 68W Sustainment, ACLS, PALS, BLS Courses: 800 students per month.
- Trauma Nurse (TNCC): 20 students quarterly
- Paramedic Program: 5 per course, overseen by Fayetteville Technical Community College (Ft. Bragg, NC), 9 month program
- 18D Medical Proficiency Training: 1 SM in course of 2-5 weeks
- Special Operations Clinical Training: 4 SM, 2 week course



HOW RIAHC SUPPORTS THE MEDICALLY READY / READY MEDICAL FORCE

Medically Ready Force

Medical Readiness: Maintain a consistent deployability rate of over 99% for installation Soldier population of approximately 550 Soldiers.

- Screen and provide medical clearance for approximately 24 civilian employees annually
- Same day access provides Soldiers an opportunity to return to duty within 90 minutes

Installation Support: Presents access and patient satisfaction data for Installation CR2C

Ready Medical Force

Virtual Health: Since the transition from Fort Knox to Fort Campbell in October 2018, RIAHC is working on initiatives to incorporate virtual health at Rock Island.

Part G: MTF Portfolio (Full)

IRELAND ARMY COMMUNITY HOSPITAL – FT KNOX

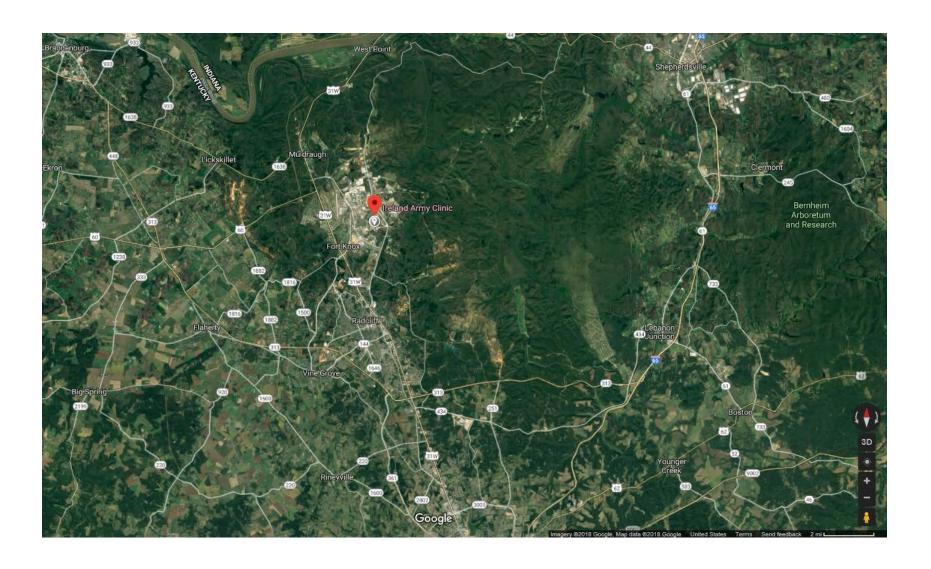


Table of Contents

<u>Section</u>	<u>Slide #</u>
Overview	<u>3</u>
Inpatient Care	<u>4</u>
Ambulatory Care	<u>7</u>
Pharmacy	<u>22</u>
Radiology	<u>32</u>
Laboratory	<u>41</u>
Staffing	<u>50</u>
Eligible Population and Enrollment	<u>59</u>

ACH Ireland – Overview

□# of Buildings and Min/Max Age¹: 1, 61

 \square Avg # of Encounters per day²:

Tmt DMIS ID	Tmt DMIS ID Name	2014	2015	2016	2017	2018
0061	AHC IRELAND-KNOX	1,504	1,243	1,265	1,215	1,059
0290	AHC ROCK ISLAND ARSENAL	66	62	76	75	64
0296	OHC-BLUE GRASS DEPOT	17	18	16	15	13
1544	OHC-MCCOY	4	5	6	7	5
1545	OHC-TACOM	8	8	6	6	5
7198	NELSON MEDICAL CLINIC-KNOX	80	128		67	53

☐ER or Immediate Care³: None

³ Source: M2 CAPER, ER (BIA) or Immediate Care (BHI) coded

¹ Source: DHA / Facilities Management Division

² Source: M2 CAPER, MEPRS B only, ER (BIA) and Immediate Care (BHI) omitted, Monday-Friday only

Inpatient Care



ACH Ireland – Prime/Plus Enrollment Inpatient Care¹

	0061 AHC IREL	AND-KNOX	Prime/P	lus Enrollee	s Treated i	n Direct (Care			
			FY 2016			FY 2017	1		FY 2018	3
				DC Cost			DC Cost			DC Cost
Product Line	Tmt DMIS ID Name	DC Disps	рс смі	per RWP ³	DC Disps	рс смі	per RWP ³	DC Disps	DC CMI	per RWP ³
MED	AHC IRELAND-KNOX	127	0.6943	\$ 18,286						
	AMC BAMC-FSH	2	1.0616	\$ 16,269				1	0.9492	\$ 25,055
	AMC TRIPLER-SHAFTER	2	0.6245	\$ 17,659						
	WALTER REED NATL MIL MED CNTR	2	0.8102	\$ 18,908	1	0.5906	\$ 8,875	2	1.7735	\$ 34,443
SURG	ACH BLANCHFIELD-CAMPBELL	3	1.7033	\$ 8,717	3	1.5390	\$ 11,576	4	1.7485	\$ 9,362
	AF-MC-88th MEDGRP-WRIGHT-PAT	4	1.9079	\$ 7,163						
	AHC IRELAND-KNOX	126	1.3578	\$ 17,496						
	AMC BAMC-FSH	1	1.3630	\$ 9,424				2	1.4304	\$ 8,732
	AMC WOMACK-BRAGG				2	1.3344	\$ 13,384			
	WALTER REED NATL MIL MED CNTR	1	1.6451	\$ 12,481	2	2.8788	\$ 13,786			
ОВ	ACH WEED-IRWIN							2	0.9186	\$ 5,586
	AHC IRELAND-KNOX	177	0.5475	\$ 34,684						
NEWBORN	AHC IRELAND-KNOX	163	0.1834	\$ 21,104						
MH	AMC EISENHOWER-GORDON	3	0.6197	\$ 36,137						
	AMC WOMACK-BRAGG	2	0.7173	\$ 18,095						
	WALTER REED NATL MIL MED CNTR				2	0.9608	\$ 35,707			
Total/Overall		630	0.6747	\$ 21,461	20	1.0673	\$ 14,496	21	1.0506	\$ 16,375

	0061 A	HC IRELAN	D-K	(NOX Pri	me/Plus	Enrollees T	rea	ted in Pu	urchased	Care		
		FY 2016				FY 2017				FY 2018		
	PC		P	C Paid	PC		P	C Paid	PC		P	C Paid
Product Line	Adms	PC CMI	pe	r RWP ²	Adms	PC CMI	pe	r RWP ²	Adms	PC CMI	ре	r RWP ²
MED	396	1.0804	\$	7,145	359	1.0177	\$	9,747	305	1.0147	\$	9,694
SURG	378	2.8301	\$	8,425	409	2.5213	\$	8,968	271	2.5102	\$	8,591
ОВ	103	0.5979	\$	8,389	262	0.5640	\$	9,390	239	0.5754	\$	8,907
NEWBORN	90	0.4569	\$	7,206	223	0.3201	\$	7,395	209	0.4976	\$	8,175
MH	23	0.5958	\$	6,815	21	0.4804	\$	8,320	17	0.5141	\$	10,068
Total/Overall	990	1.6304	\$	8,039	1,274	1.2761	\$	9,108	1,041	1.1912	\$	8,877

¹ Source: Direct Care: MDR SIDR (Detail truncated for low volume; Total/Overall includes truncated volume); Purchased Care: MDR TED-Institutional. Prime/Plus enrolled to the Parent Site. Includes "fix" to newborn enrollment information.

² Purchased Care includes 13% increase for overhead burdening.

³ FY16-17 Direct Care costs based on respective FY MEPRS expenses; FY18 based on FY17 costs, adjusted for inflation.

ACH Ireland – Prime/Plus Enrollment Inpatient Care¹ – AD Only

			FY 2016			FY 2017			FY 2018	
				DC Cost			DC Cost			DC Cost
Product Line	Tmt DMIS ID Name	DC Disps	DC CMI	per RWP ³	DC Disps	DC CMI	per RWP ³	DC Disps	DC CMI	per RWP ³
MED	AHC IRELAND-KNOX	27	0.6832	\$ 18,279						
	AMC BAMC-FSH	2	1.0616	\$ 16,269				1	0.9492	\$ 25,055
	WALTER REED NATL MIL MED CNTR	2	0.8102	\$ 18,908	1	0.5906	\$ 8,875	1	0.5308	\$ 29,140
SURG	ACH BLANCHFIELD-CAMPBELL	2	1.6239	\$ 8,198	3	1.5390	\$ 11,576	4	1.7485	\$ 9,362
	AF-MC-88th MEDGRP-WRIGHT-PAT	3	2.3561	\$ 6,799						
	AHC IRELAND-KNOX	41	1.2876	\$ 18,058						
	AMC WOMACK-BRAGG				2	1.3344	\$ 13,384			
ОВ	ACH WEED-IRWIN							2	0.9186	\$ 5,586
	AHC IRELAND-KNOX	36	0.5327	\$ 37,252						
MH	AMC EISENHOWER-GORDON	3	0.6197	\$ 36,137						
	AMC WOMACK-BRAGG	2	0.7173	\$ 18,095						
	WALTER REED NATL MIL MED CNTR				2	0.9608	\$ 35,707			
Total/Overall		128	0.9204	\$ 20,070	13	1.0839	\$ 14,475	13	1.1491	\$ 14,093

006	51 AHC IR	ELAND-KN	OX Prime/	Plus Enrol	lees Treate	<mark>d in Purch</mark> a	sed Care -	- AD ONLY	
		FY 2016			FY 2017			FY 2018	
	PC		PC Paid	PC		PC Paid	PC		PC Paid
Product Line	Adms	PC CMI	per RWP ²	Adms	PC CMI	per RWP ²	Adms	PC CMI	per RWP ²
MED	47	0.8423	\$ 7,536	43	0.8726	\$ 7,182	40	0.8563	\$ 7,016
SURG	90	2.7753	\$ 8,223	68	2.2910	\$ 7,767	60	2.3779	\$ 8,271
ОВ	24	0.7238	\$ 8,150	57	0.5671	\$ 9,038	53	0.6046	\$ 9,037
MH	3	0.5853	\$ 6,883	2	0.4780	\$ 7,884	0	0.0000	\$ 0
Total/Overall	164	1.8810	\$ 8,123	170	1.3329	\$ 7,852	153	1.3658	\$ 8,182

¹ Source: Direct Care: MDR SIDR (Detail truncated for low volume; Total/Overall includes truncated volume); Purchased Care: MDR TED-Institutional. Prime/Plus enrolled to the Parent Site. Includes "fix" to newborn enrollment information.

² Purchased Care includes 13% increase for overhead burdening.

³ FY16-17 Direct Care costs based on respective FY MEPRS expenses; FY18 based on FY17 costs, adjusted for inflation.

Ambulatory Care



ACH Ireland – Direct Care Appointments by Appointment Status¹

		006	1 - AHC IR	ELAND-KI	VOX			0290 - A	HC ROCK	ISLAND A	RSENAL			0296 -	OHC-BLUI	E GRASS I	DEPOT	
Appointment	2016 - #	2016 - %	2017 - #	2017 - %	2018 - #	2018 - %	2016 - #	2016 - %	2017 - #	2017 - %	2018 - #	2018 - %	2016 - #	2016 - %	2017 - #	2017 - %	2018 - #	2018 - %
Status	Appts	Total	Appts	Total	Appts	Total	Appts	Total	Appts	Total	Appts	Total	Appts	Total	Appts	Total	Appts	Total
2 Kept	202,240	48%	174,023	44%	144,766	42%	8,527	35%	8,057	34%	6,817	33%	944	21%	899	21%	960	25%
3 Canceled	56,474	13%	51,968	13%	47,339	14%	1,999	8%	1,898	8%	1,913	9%	261	6%	311	7%	311	8%
4 No Show	10,563	2%	10,393	3%	9,588	3%	1,056	4%	1,021	4%	641	3%	106	2%	143	3%	137	4%
5 Walk In	65,070	15%	55,008	14%	56,534	16%	3,749	15%	3,604	15%	3,799	19%	3,057	68%	2,774	66%	2,358	61%
6 Sick Call	32	0%	442	0%	247	0%												
7 Telcon	87,811	21%	98,045	25%	85,555	25%	8,936	37%	8,872	38%	7,226	35%	67	1%	29	1%	55	1%
8 LWOBS	431	0%	210	0%	176	0%	35	0%	30	0%	21	0%	6	0%	26	1%	17	0%
9 Admin	1,801	0%	827	0%	986	0%	30	0%	5	0%	3	0%	48	1%	22	1%	18	0%
10 Occ-Svc	264	0%	507	0%	410	0%	36	0%	35	0%	25	0%	(0%	2	0%	6	0%
Grand Total	424,686		391,423		345,601		24,368		23,522		20,445		4,495	5	4,206		3,862	

			1544 - OH	C-MCCOY						1545 - OH	C-TACOM				7198 - NE	LSON MED	DICAL CLI	NIC-KNOX	
Appointment	2016 - #	2016 - %	2017 - #	2017 - %	2018 - #	2018 - %	2	2016 - #	2016 - %	2017 - #	2017 - %	2018 - #	2018 - %	2016 -	# 2016 - %	2017 - #	2017 - %	2018 - #	2018 - %
Status	Appts	Total	Appts	Total	Appts	Total		Appts	Total	Appts	Total	Appts	Total	Appt	s Total	Appts	Total	Appts	Total
2 Kept	733	47%	946	51%	767	61%				11	1%	4	0%						
3 Canceled	184	12%	269	14%	246	20%		16	1%	36	3%	21	2%			51	1%	374	4%
4 No Show	28	2%	76	4%	62	5%				1	0%								
5 Walk In	588	38%	545	29%	170	14%		1,241	98%	1,075	87%	892	90%			3,214	50%	5,968	71%
6 Sick Call	21	1%	18	1%	1	0%										2,921	46%	1,571	19%
7 Telcon	1	0%						5	0%	113	9%	77	8%			96	1%	429	5%
8 LWOBS	1	0%	2	0%												17	0%	13	0%
9 Admin	7	0%			2	0%				3	0%					112	2%	61	1%
10 Occ-Svc								1	0%	2	0%					1	0%	17	0%
Grand Total	1,563		1,856		1,248			1,263		1,241		994			0	6,412		8,433	

ACH Ireland – Direct Care Appointments by Appointment Type¹

		006	1 - AHC IR	ELAND-KI	NOX			0290 - Al	HC ROCK	ISLAND A	RSENAL				0296 - (OHC-BLUI	GRASS I	DEPOT	
Appt Type	2016 - #	2016 - %	2017 - #	2017 - %	2018 - #	2018 - %	2016 - #	2016 - %	2017 - #	2017 - %	2018 - #	2018 - %	2	016 - #	2016 - %	2017 - #	2017 - %	2018 - #	2018 - %
Group	Appts	Total	Appts	Total	Appts	Total	Appts	Total	Appts	Total	Appts	Total		Appts	Total	Appts	Total	Appts	Total
24HR	37,389	9%	46,351	12%	32,370	9%	2,431	10%	2,277	10%	2,120	10%							
ACUTE	1,677	0%	1,568	0%	734	0%	536	2%	565	2%	304	1%		62	1%	47	1%	160	4%
APV	1,517	0%																	
EROOM	15,984	4%	1	0%															
FTR	159,442	38%	141,469	36%	129,340	37%	5,277	22%	5,600	24%	5,597	27%		242	5%	166	4%	80	2%
GRP	30,252	7%	23,066	6%	19,114	6%													
PCM	9,421	2%	8,438	2%	7,370	2%	99	0%						6	0%				
PROC	15,797	4%	12,266	3%	11,993	3%	865	4%	907	4%	849	4%							
ROUT	18,336	4%	19,017	5%	22,483	7%	2,937	12%	2,514	11%	3,472	17%		2,137	48%	1,125	27%	1,090	28%
SPEC	34,757	8%	28,442	7%	25,571	7%	1	0%											
T-CON*	90,532	21%	100,393	26%	87,727	25%	9,178	38%	9,072	39%	7,391	36%		78	2%	32	1%	61	2%
WELL	9,582	2%	10,412	3%	8,899	3%	3,044	12%	2,587	11%	712	3%		1,970	44%	2,836	67%	2,471	64%
Grand Total	424,686		391,423		345,601		24,368		23,522		20,445			4,495		4,206		3,862	

ACH Ireland – Direct Care Appointments by Appointment Type¹

			1544 - OH	C-MCCOY	1				1545 - OH	IC-TACOM				7198 - NE	LSON MED	DICAL CLIN	NIC-KNOX	
Appt Type	2016 - #	2016 - %	2017 - #	2017 - %	2018 - #	2018 - %	2016 - #	2016 - %	2017 - #	2017 - %	2018 - #	2018 - %	2016 - #	2016 - %	2017 - #	2017 - %	2018 - #	2018 - %
Group	Appts	Total	Appts	Total	Appts	Total	Appts	Total	Appts	Total	Appts	Total	Appts	Total	Appts	Total	Appts	Total
24HR															127	2%	1,514	18%
ACUTE	91	6%	81	4%	20	2%									5,467	85%	6,311	75%
APV																		
EROOM																		
FTR	2	0%	3	0%					1	0%					165	3%	77	1%
GRP																		
PCM	1	0%	61	3%			2	2 0%										
PROC	266	17%	3	0%	2	0%									27	0%	16	0%
ROUT	53	3%	307	17%	14	1%	1,010	80%	309	25%	34	3%			494	8%	38	0%
SPEC																		
T-CON*	1	0%	1	0%			6	0%	119	10%	77	8%			105	2%	459	5%
WELL	1,149	74%	1,400	75%	1,212	97%	245	19%	812	65%	883	89%			27	0%	18	0%
Grand Total	1,563		1,856		1,248		1,263	3	1,241		994		0		6,412		8,433	

ACH Ireland – FY18 Direct Care Ambulatory Encounters (CAPER)¹

PRODUCT	00	61 - AHC IRI	ELAND-KNO	OX	0290 -	AHC ROCK	ISLAND ARS	SENAL	0296	- OHC-BLU	E GRASS DE	POT
LINE	Seen	Telcon	Total	% of Total	Seen	Telcon	Total	% of Total	Seen	Telcon	Total	% of Total
DERM	7,853	1,160	9,013	3.14%								
IMSUB	15,645	1,218	16,863	5.88%								
MH	23,731	6,566	30,297	10.56%								
OBGYN	2,958	1,065	4,023	1.40%								
ОРТОМ	10,767	417	11,184	3.90%								
ORTHO	28,720	104	28,824	10.04%								
OTHER	15,667	1,956	17,623	6.14%	3,953	136	4,089	22.93%	3,318	55	3,373	100.00%
PC	96,028	73,150	169,178	58.95%	6,653	7,091	13,744	77.07%				
TOTAL	201,369	85,636	287,005		10,606	7,227	17,833		3,318	55	3,373	

PRODUCT		1544 - OH	C-MCCOY			1545 - OH	C-TACOM		7198 - N	IELSON MEI	DICAL CLINI	C-KNOX
LINE	Seen	Telcon	Total	% of Total	Seen	Telcon	Total	% of Total	Seen	Telcon	Total	% of Total
DERM												
IMSUB												
MH												
OBGYN												
ОРТОМ												
ORTHO												
OTHER	939	0	939	100.00%	895	77	972	100.00%				
PC									7,524	431	7,955	100.00%
TOTAL	939	0	939		895	77	972		7,524	431	7,955	

ACH Ireland – Direct Care Ambulatory Surgery¹

This facility did not report any workload coded Same Day Surgery.

¹ Source: M2 CAPER, based on the Same Day Surgery Flag. Based on Parent Tmt DMIS ID.

² Based on the Optum grouping (e.g., CPT codes 20000-29999 are for the Musculoskeletal System). Only the 1st procedural CPT investigated.

ACH Ireland – FY18 Direct Care Ambulatory Surgery¹ Top 20 Procedure Codes

This facility did not report any workload coded Same Day Surgery.

¹³ FOUO

ACH Ireland – Ambulatory Workload and Cost¹

DC = work performed in the MTF; PC = work performed by a provider within the site's PRISM (parent)

		Encounter	s/Services	Averag	e RVU	Cost/Paid	d per RVU
	Product	DC	PC	DC	PC	DC	PC ²
	Line	Encounters	Services	RVU / Encounters	RVU / Services	Full Cost / RVU	Amount Paid / RVU
	PC	190,877	235,616	1.15	0.71	\$ 180	\$ 48
FY	OBGYN	4,023	9,047	2.15	1.13	\$ 186	\$ 50
2018 ³	МН	30,297	24,120	2.69	1.27	\$ 106	\$ 56
	OTHER	92,880	186,571	2.13	1.21	\$ 95	\$ 46
	TOTAL	318,077	455,354	1.59	0.95	\$ 135	\$ 48
	PC	214 971	225 542	1 14	0.70	\$ 173	\$ 46
E) (214,871	235,543	1.14	0.70	•	
FY	OBGYN	6,840	17,005	1.96	0.98		\$ 48
2017 ³	MH	34,234	12,272	2.61	2.57	\$ 96	\$ 39
	OTHER	105,268	165,515	2.15	1.17	\$ 100	\$ 48
	TOTAL	361,213	430,335	1.59	0.95	\$ 132	\$ 46
	PC	199,420	216,354	1.14	0.73	\$ 151	\$ 51
FY	OBGYN	9,429	13,096	2.30	0.84	\$ 181	\$ 53
2016 ³	МН	27,296	17,261	2.73	1.86		\$ 53
	OTHER	147,010	143,620	2.06	1.13	\$ 127	\$ 52
	TOTAL	383,155	390,331	1.64	0.93	\$ 134	\$ 52

¹ Source: DC = M2 CAPER; PC = MDR TED Non-Institutional (using "ambulatory" defined by eMSM workgroup; drug costs included; OHI omitted). Includes all beneficiaries. Use caution when making comparisons between DC and PC. Encounters and Services are not comparable. They are provided to give a sense of volume.

² Purchased Care includes 13% increase for overhead burdening.

³ FY16-17 Direct Care costs based on respective FY MEPRS expenses; FY18 based on FY17 costs, adjusted for inflation.

ACH Ireland – FY18 Direct and Purchased Care Ambulatory Workload by Enrollment Category¹

Work performed by ACH Ireland (parent)3:

							AHC IF	RELAND-KN	IOX - FY 20:	18 DIR	ECT CARE	AMBULATO	RY WOR	(LOAD							
		D.:	-		5.5			vivo Otho			DI -						N F II.			- 1	
Product		Prime-Site			Reliant			rime-Othe			Plus			TFL			Not Enrolle	1		Total	
Line	Encs	Avg RVU	Cost/RVI	Encs	Avg RVU	Cost/RVU	Encs	Avg RVU	Cost/RVU	Encs	Avg RVU	Cost/RVU	Encs	Avg RVU	Cost/RVU	Encs	Avg RVU	Cost/RVU	Encs	Avg RVU	Cost/RVU
PC	147,435	1.17	\$ 179	5,193	0.91	\$ 190	15,918	0.93	\$ 165	20	1.00	\$ 175	5,342	1.15	\$ 207	16,969	1.19	\$ 186	190,877	1.15	\$ 180
OBGYN	3,621	2.16	\$ 186	32	2.55	\$ 189	187	2.03	\$ 184	0	0.00	\$ 0	64	2.20	\$ 176	119	1.95	\$ 180	4,023	2.15	\$ 186
MH	24,807	2.74	\$ 106	512	2.93	\$ 95	3,052	2.38	\$ 110	0	0.00	\$ 0	454	2.83	\$ 113	1,472	2.50	\$ 104	30,297	2.69	\$ 106
OTHER	68,231	2.22	\$ 88	1,048	2.29	\$ 83	7,960	1.92	\$ 82	14	0.77	\$ 248	3,598	2.62	\$ 112	12,029	1.59	\$ 157	92,880	2.13	\$ 95
TOTAL	244,094	1.64	\$ 132	6,785	1.29	\$ 145	27,117	1.39	\$ 121	34	0.91	\$ 200	9,458	1.80	\$ 147	30,589	1.41	\$ 166	318,077	1.59	\$ 135

↑ 71% MCSC

Work performed by a provider within ACH Ireland's PRISM (parent)²:

							AHC IREL	AND-KNO	K - FY 2018	PURCI	HASED CAI	RE AMBULA	TORY WO	ORKLOAD							
Product		Prime-Site	2		Reliant	•		rime-Othe	r		Plus			TFL			Not Enrolle	ad		Total	
Line	Svcs	Avg RVU		Svcs		Paid/RVU				Svcs		Paid/RVU	Svcs		Paid/RVU			Paid/RVU	Svcs		Paid/RVU
PC	73,201	0.81	\$ 50	202	1.08	\$ 60	87,031	0.59	\$ 52	10	1.31	\$ 20	12,488	0.74	\$ 47	62,684	0.77	\$ 42	235,616	0.71	\$ 48
OBGYN	3,471	1.64	\$ 49	2	2.86	\$ 48	2,300	0.72	\$ 48	0	0.00	\$ 0	40	2.64	\$ 21	3,234	0.86	\$ 54	9,047	1.13	\$ 50
MH	12,204	1.28	\$ 55	33	2.06	\$ 39	6,069	1.09	\$ 64	0	0.00	\$ 0	53	2.71	\$ 37	5,761	1.40	\$ 51	24,120	1.27	\$ 56
OTHER	120,360	1.24	\$ 48	559	1.50	\$ 52	30,597	1.26	\$ 44	9	1.71	\$ 31	3,721	1.25	\$ 47	31,325	1.04	\$ 40	186,571	1.21	\$ 46
TOTAL	209,236	1.10	\$ 49	796	1.42	\$ 53	125,997	0.78	\$ 50	19	1.50	\$ 26	16,302	0.87	\$ 47	103,004	0.89	\$ 42	455,354	0.95	\$ 48

↑ 98% MCSC

¹Source: DC = M2 CAPER; PC = MDR TED Non-Institutional (using "ambulatory" defined by eMSM workgroup; drug costs included; OHI omitted). Includes all beneficiaries. Use caution when making comparisons between DC and PC. Encounters and Services are not comparable. They are provided to give a sense of volume.

² Purchased Care includes 13% increase for overhead burdening.

³ Direct Care costs based on FY17 MEPRS expenses, adjusted for inflation.

ACH Ireland – FY17 Direct and Purchased Care Ambulatory Workload by Enrollment Category¹

Work performed by ACH Ireland (parent)3:

							AHC II	RELAND-KN	IOX - FY 20	17 DIR	ECT CARE	AMBULATO	RY WOR	KLOAD							
Product		Prime-Site	•		Reliant	<u> </u>	Г	rime-Othe	r		Plus			TFL			Not Enrolle	ed		Total	
Line	Encs	Avg RVU	Cost/RVL	Encs	Avg RVU	Cost/RV	J Encs	Avg RVU	Cost/RVU	Encs	Avg RVU	Cost/RVU	Encs	Avg RVU	Cost/RVU	Encs	Avg RVU	Cost/RVU	Encs	Avg RVU	Cost/RVI
PC	175,140	1.15	\$ 173	4,690	0.67	\$ 16	12,372	1.05	\$ 155	46	1.15	\$ 187	7,396	1.15	\$ 197	15,227	1.17	\$ 166	214,871	1.14	\$ 173
OBGYN	6,262	1.95	\$ 163	29	2.13	\$ 19	283	2.12	\$ 187	0	0.00	\$ 0	83	2.07	\$ 180	183	1.93	\$ 168	6,840	1.96	\$ 164
MH	28,339	2.69	\$ 96	562	2.55	\$ 89	3,072	1.98	\$ 93	3	3.08	\$ 77	543	2.62	\$ 108	1,715	2.32	\$ 98	34,234	2.61	\$ 96
OTHER	77,440	2.27	\$ 94	1,059	1.99	\$ 8	8,699	1.74	\$ 99	22	2.61	\$ 157	3,767	2.65	\$ 106	14,281	1.60	\$ 143	105,268	2.15	\$ 100
TOTAL	287,181	1.62	\$ 131	6,340	1.06	\$ 124	24,426	1.43	\$ 120	71	1.68	\$ 164	11,789	1.70	\$ 146	31,406	1.44	\$ 149	361,213	1.59	\$ 132

60% MCSC

Work performed by a provider within ACH Ireland's PRISM (parent)²:

							AHC IREL	AND-KNO	X - FY 2017	PURC	HASED CAI	RE AMBULA	TORY WO	ORKLOAD							
Product		Prime-Site	e		Reliar	t	F	rime-Othe	r		Plus			TFL			Not Enrolle	ed		Total	
Line	Svcs	Avg RVU	Paid/RV	J Svcs	Avg RVU	Paid/RVU	Svcs	Avg RVU	Paid/RVU	Svcs	Avg RVU	Paid/RVU	Svcs	Avg RVU	Paid/RVU	Svcs	Avg RVU	Paid/RVU	Svcs	Avg RVU	Paid/RVU
PC	81,754	0.81	\$ 4	5 236	1.69	\$ 67	71,879	0.51	\$ 51	21	1.98	\$ 23	16,784	0.83	\$ 51	64,869	0.75	\$ 41	235,543	0.70	\$ 46
OBGYN	6,794	1.45	\$ 5) :	5.54	\$ 48	3,621	0.54	\$ 48	0	0.00	\$ 0	47	2.44	\$ 22	6,542	0.71	\$ 46	17,005	0.98	\$ 48
MH	6,631	2.58	\$ 4	1 :	2.31	\$ 181	2,087	2.71	\$ 41	0	0.00	\$ 0	74	2.46	\$ 46	3,473	2.46	\$ 34	12,272	2.57	\$ 39
OTHER	106,916	1.21	\$ 4	81	1.07	\$ 52	22,071	1.16	\$ 48	46	1.14	\$ 41	4,242	1.30	\$ 50	31,423	1.05	\$ 41	165,515	1.17	\$ 48
TOTAL	202,095	1.10	\$ 4	1,062	1.22	\$ 58	99,658	0.70	\$ 49	67	1.40	\$ 33	21,147	0.93	\$ 51	106,307	0.89	\$ 41	430,335	0.95	\$ 46

ጥ 98% MCSC

¹ Source: DC = M2 CAPER; PC = MDR TED Non-Institutional (using "ambulatory" defined by eMSM workgroup; drug costs included; OHI omitted). Includes all beneficiaries. Use caution when making comparisons between DC and PC. Encounters and Services are not comparable. They are provided to give a sense of volume.

² Purchased Care includes 13% increase for overhead burdening.

³ Direct Care costs based on FY17 MEPRS expenses.

ACH Ireland – Prime Enrollment Ambulatory Care¹ – <u>DIRECT CARE</u>

Tmt Parent	Product				2017						2018		
Knox?	Line	Tmt Parent DMIS ID Name	Encounters	Enh Total RVU	Full Cost ²	Avg RVU	Cost ² /RVU	En	ncounters	Enh Total RVU	Full Cost ²	Avg RVU	Cost ² /RVU
YES	PC	AHC IRELAND-KNOX	175,140	202,209.99	\$ 35,077,023	1.15	\$ 173		147,435	173,106.99	\$ 31,062,408	1.17	\$ 179
	OBGYN	AHC IRELAND-KNOX	6,262	12,205.56	\$ 1,987,077	1.95	\$ 163		3,621	7,805.14	\$ 1,453,661	2.16	\$ 186
	MH	AHC IRELAND-KNOX	28,339	76,262.47	\$ 7,325,217	2.69	\$ 96		24,807	67,899.99	\$ 7,163,960	2.74	\$ 106
	OTHER	AHC IRELAND-KNOX	77,440	175,624.70	\$ 16,589,247	2.27	\$ 94		68,231	151,610.47	\$ 13,330,166	2.22	\$ 88
Yes Total			287,181	466,302.72	\$ 60,978,565	1.62	\$ 131		244,094	400,422.59	\$ 53,010,195	1.64	\$ 132
NO	PC	AMC WILLIAM BEAUMONT-BLISS	175	383.79	\$ 28,127	2.19	\$ 73		148	344.61	\$ 26,001	2.33	\$ 75
	PC	AMC DARNALL-HOOD	109	159.74	\$ 11,003	1.47	\$ 69		147	258.01	\$ 14,546	1.76	\$ 56
	PC	AMC WOMACK-BRAGG	151	216.93	\$ 22,083	1.44	\$ 102		108	141.93	\$ 12,537	1.31	\$ 88
	OTHER	ACH BLANCHFIELD-CAMPBELL	251	1,120.46	\$ 165,191	4.46	\$ 147		296	1,350.60	\$ 154,732	4.56	\$ 115
	OTHER	AMC BAMC-FSH	118	248.38	\$ 38,822	2.10	\$ 156		182	450.66	\$ 41,039	2.48	\$ 91
	OTHER	WALTER REED NATL MIL MED CNTR	290	746.51	\$ 169,292	2.57	\$ 227		177	612.88	\$ 143,022	3.46	\$ 233
	OTHER	AMC DARNALL-HOOD	49	79.06	\$ 8,226	1.61	\$ 104		120	324.76	\$ 36,522	2.71	\$ 112
No Total			3,805	8,567.88	\$ 1,038,668	2.25	\$ 121		3,383	7,887.37	\$ 978,095	2.33	\$ 124
Total/Overall			290,986	474,870.60	\$62,017,233	1.63	\$ 131		247,477	408,309.96	\$ 53,988,289	1.65	\$ 132

¹ Source: Direct Care: M2 CAPER, Prime Enrolled, MEPRS B, FBI, FBN. Data truncated for small volumes. Use caution when making comparisons between DC and PC. Encounters and Services are not comparable. They are provided to give a sense of volume.

² Direct Care costs based on FY17 MEPRS expenses, with FY18 adjusted for inflation.

ACH Ireland – Prime Enrollment Ambulatory Care¹ – <u>PURCHASED CARE</u>

Product			2017						2018		
Line	# Svcs	Enh Total RVU	Amt Paid ²	Avg RVU	Paid ² /R	RVU	# Svcs	Enh Total RVU	Amt Paid ²	Avg RVU	Paid ² / RVU
PC	98,057	88,395.61	\$ 5,233,877	0.90	\$	59	89,285	88,120.80	\$ 4,777,583	0.99	\$ 54
OBGYN	11,211	16,864.49	\$ 1,060,380	1.50	\$	63	6,772	11,156.88	\$ 639,997	1.65	\$ 57
MH	46,781	21,948.54	\$ 3,918,291	0.47	\$ 1	179	50,494	20,361.29	\$ 3,672,369	0.40	\$ 180
OTHER	142,311	198,748.69	\$ 12,245,643	1.40	\$	62	165,081	232,073.88	\$ 12,552,547	1.41	\$ 54
TOTAL	298,360	325,957.33	\$ 22,458,190	1.09	\$	69	311,632	351,712.85	\$ 21,642,496	1.13	\$ 62

¹ Source: Purchased Care: MDR TED Non-institutional, Prime Enrolled to the Parent Site (using "ambulatory" defined by eMSM workgroup; drug costs included; OHI omitted). Use caution when making comparisons between DC and PC. Encounters and Services are not comparable. They are provided to give a sense of volume.

² Purchased Care includes 13% increase for overhead burdening.

ACH Ireland – Direct Care ER/Immed. Care (MEPRS BIA/BHI)¹

This facility did not report any workload in BIA or BHI.

ACH Ireland – Direct Care ER/IC Disposition Code²

This facility did not report any workload in BIA or BHI.

ACH Ireland – Direct Care ER/IC Top 15 Diagnosis Codes¹ (Reason for being seen)

This facility did not report any workload in BIA or BHI.

Pharmacy



ACH Ireland – Direct Care Pharmacy¹ by Enrollment Group

			PARENT	006	51 Al	HC IRELA	ND	-KNOX					
			2017							2	2018		
Enr Group	# Scripts	Days Supply	Full Cost	Co Sci	st / ript	Cost / Day		# Scripts	Days Supply		Full Cost	ost / ript	Cost / Day
Prime-MTF	336,094	15,757,158	\$ 12,833,787	\$	38	\$ 0.81		289,563	14,016,258	\$	10,965,292	\$ 38	\$ 0.78
Prime-MCSC	20,089	1,169,623	\$ 864,242	\$	43	\$ 0.74		35,828	2,073,575	\$	1,488,520	\$ 42	\$ 0.72
Reliant	2,535	67,313	\$ 62,482	\$	25	\$ 0.93		2,056	47,768	\$	48,402	\$ 24	\$ 1.01
Plus	28,414	1,778,355	\$ 1,160,726	\$	41	\$ 0.65		23,345	1,456,674	\$	964,902	\$ 41	\$ 0.66
Overseas Prime	43	1,901	\$ 1,402	\$	33	\$ 0.74		0	0	\$	0	\$ 0	\$ 0.00
Desig Prov	9	276	\$ 210	\$	23	\$ 0.76		21	641	\$	812	\$ 39	\$ 1.27
Other	222,506	14,724,201	\$ 8,948,277	\$	40	\$ 0.61		224,430	15,064,486	\$	8,707,815	\$ 39	\$ 0.58
Grand Total	609,690	33,498,827	\$ 23,871,125	\$	39	\$0.71		575,243	32,659,402	\$	22,175,743	\$ 39	\$0.68

ACH Ireland – Direct Care Pharmacy¹ by Enrollment Group

				006	1 Al	HC IR	ELAND-I	(N(OX					
			2017	•							2	2018		
Enr Group	# Scripts	Days Supply	Full	Cost		ost / ript	Cost / Day		# Scripts	Days Supply		Full Cost	ost / ript	Cost / Day
Prime-MTF	321,180	15,042,216	\$ 12,3	332,975	\$	38	\$ 0.82		273,250	13,229,132	\$	10,455,672	\$ 38	\$ 0.79
Prime-MCSC	17,650	1,031,483	\$ 7	779,528	\$	44	\$ 0.76		33,462	1,934,316	\$	1,404,040	\$ 42	\$ 0.73
Reliant	2,404	63,037	\$	59,994	\$	25	\$ 0.95		2,029	46,744	\$	46,315	\$ 23	\$ 0.99
Plus	28,267	1,768,974	\$ 1,1	155,836	\$	41	\$ 0.65		23,173	1,445,011	\$	960,063	\$ 41	\$ 0.66
Overseas Prime	43	1,901	\$	1,402	\$	33	\$ 0.74		0	0	\$	0	\$ 0	\$ 0.00
Desig Prov	9	276	\$	210	\$	23	\$ 0.76		21	641	\$	812	\$ 39	\$ 1.27
Other	194,478	12,771,731	\$ 7,8	375,924	\$	40	\$ 0.62		197,556	13,169,552	\$	7,723,940	\$ 39	\$ 0.59
Grand Total	564,031	30,679,618	\$ 22,2	205,868	\$	39	\$0.72		529,491	29,825,396	\$	20,590,842	\$ 39	\$0.69

			0290	AHC ROO	K ISLAN	D A	RSENAL				
			2017						2018		
Enr Group	# Scripts	Days Supply	Full Cost	Cost / Script	Cost / Day		# Scripts	Days Supply	Full Cost	Cost / Script	Cost / Day
Prime-MTF	14,914	714,942	\$ 500,812	\$ 34	\$ 0.70		16,313	787,126	\$ 509,619	\$ 31	\$ 0.65
Prime-MCSC	2,439	138,140	\$ 84,714	\$ 35	\$ 0.61		2,366	139,259	\$ 84,480	\$ 36	\$ 0.61
Reliant	131	4,276	\$ 2,488	\$ 19	\$ 0.58		27	1,024	\$ 2,087	\$ 77	\$ 2.04
Plus	147	9,381	\$ 4,891	\$ 33	\$ 0.52		172	11,663	\$ 4,839	\$ 28	\$ 0.41
Other	28,028	1,952,470	\$ 1,072,353	\$ 38	\$ 0.55		26,874	1,894,934	\$ 983,875	\$ 37	\$ 0.52
Grand Total	45,659	2,819,209	\$1,665,257	\$ 36	\$0.59		45,752	2,834,006	\$1,584,901	\$ 35	\$0.56

ACH Ireland – FY18 Direct Care Pharmacy Top 20 Products Dispensed¹ by # of Scripts and Cost/Day

	0061 AHC I	RELAND-KNC	X					
	TOP 20 BAS	ED ON VOLUM	1E					
Product Name	Number of Scripts	Days Supply	-	Full Cost	Cos	t / script	Со	st / Day
ATORVASTATIN CALCIUM	12,192	1,022,701	\$	215,012	\$	18	\$	0.21
SYNTHROID	12,166	975,006	\$	233,763	\$	19	\$	0.24
LISINOPRIL	10,762	864,654	\$	148,936	\$	14	\$	0.17
CETIRIZINE HCL	10,653	799,182	\$	158,319	\$	15	\$	0.20
ASPIRIN EC	10,263	892,983	\$	130,765	\$	13	\$	0.15
FLUTICASONE PROPIONATE	9,486	544,633	\$	176,066	\$	19	\$	0.32
IBUPROFEN	7,842	148,393	\$	112,725	\$	14	\$	0.76
GABAPENTIN	7,654	350,073	\$	184,553	\$	24	\$	0.53
OMEPRAZOLE	7,599	587,848	\$	140,492	\$	18	\$	0.24
PANTOPRAZOLE SODIUM	6,903	532,700	\$	153,958	\$	22	\$	0.29
MONTELUKAST SODIUM	6,316	498,005	\$	142,183	\$	23	\$	0.29
LORATADINE	6,201	456,022	\$	89,962	\$	15	\$	0.20
PROAIR HFA	6,122	255,998	\$	161,973	\$	26	\$	0.63
HYDROCHLOROTHIAZIDE	6,056	488,529	\$	83,703	\$	14	\$	0.17
AMLODIPINE BESYLATE	5,962	477,256	\$	98,226	\$	16	\$	0.21
VITAMIN D2	5,913	473,382	\$	84,117	\$	14	\$	0.18
METOPROLOL SUCCINATE	5,512	450,265	\$	143,529	\$	26	\$	0.32
SIMVASTATIN	5,473	473,383	\$	87,287	\$	16	\$	0.18
HYDROCODONE-ACETAMINOPHEN	5,409	103,362	\$	97,546	\$	18	\$	0.94
METFORMIN HCL	5,032	399,767	\$	76,115	\$	15	\$	0.19

	0061 AHC	: IRELAND-KN	(OI	(
		D ON COST PE	R D	AY				
Product Name	Number of Scripts	Days Supply	ı	ull Cost	Co	ost / script	C	ost / Day
SYNAGIS	9	27	\$	15,412	\$	1,712	\$	570.81
AVONEX	7	312	\$	95,611	\$	13,659	\$	306.45
AVONEX PEN	2	168	\$	49,407	\$	24,704	\$	294.09
IMBRUVICA	4	320	\$	71,693	\$	17,923	\$	224.04
SANDOSTATIN LAR DEPOT	1	30	\$	6,566	\$	6,566	\$	218.86
METHYLERGONOVINE MALEATE	2	3	\$	529	\$	265	\$	176.48
PROMACTA	4	300	\$	44,285	\$	11,071	\$	147.62
AMICAR	3	20	\$	2,892	\$	964	\$	144.61
DUPIXENT	4	56	\$	7,576	\$	1,894	\$	135.28
ZYTIGA	10	300	\$	38,614	\$	3,861	\$	128.71
TECFIDERA	9	517	\$	64,228	\$	7,136	\$	124.23
GILENYA	7	270	\$	25,524	\$	3,646	\$	94.53
GAMUNEX-C	4	84	\$	6,917	\$	1,729	\$	82.34
AUBAGIO	3	258	\$	20,561	\$	6,854	\$	79.69
PRIVIGEN	7	147	\$	11,498	\$	1,643	\$	78.22
GLATOPA	1	30	\$	2,330	\$	2,330	\$	77.67
RABAVERT	32	69	\$	5,109	\$	160	\$	74.05
CARAC	5	150	\$	10,666	\$	2,133	\$	71.10
STELARA	22	1,686	\$	118,375	\$	5,381	\$	70.21
PULMOZYME	2	120	\$	8,058	\$	4,029	\$	67.15

ACH Ireland – FY18 Direct Care Pharmacy Top 20 Products Dispensed¹ by # of Scripts and Cost/Day

0290 AHC ROCK ISLAND ARSENAL												
TOP 20 BASED ON VOLUME												
Product Name	Number of Scripts	Days Supply	Days Supply Full Cost		Cost / script		Cost / Day					
ATORVASTATIN CALCIUM	1,525	129,577	\$	27,171	\$	18	\$	0.21				
SYNTHROID	1,268	103,651	\$	24,997	\$	20	\$	0.24				
LISINOPRIL	1,233	103,021	\$	16,942	\$	14	\$	0.16				
OMEPRAZOLE	1,173	90,939	\$	22,189	\$	19	\$	0.24				
SIMVASTATIN	1,055	91,404	\$	17,175	\$	16	\$	0.19				
ASPIRIN EC	758	64,328	\$	9,651	\$	13	\$	0.15				
METOPROLOL SUCCINATE	722	58,636	\$	18,418	\$	26	\$	0.31				
FLUTICASONE PROPIONATE	687	46,341	\$	13,837	\$	20	\$	0.30				
CETIRIZINE HCL	677	48,892	\$	9,979	\$	15	\$	0.20				
AMLODIPINE BESYLATE	670	55,440	\$	10,907	\$	16	\$	0.20				
METFORMIN HCL	668	55,976	\$	10,379	\$	16	\$	0.19				
PROAIR HFA	667	27,879	\$	18,600	\$	28	\$	0.67				
PANTOPRAZOLE SODIUM	598	43,618	\$	13,256	\$	22	\$	0.30				
LOSARTAN POTASSIUM	574	47,097	\$	10,455	\$	18	\$	0.22				
TRAMADOL HCL	535	11,120	\$	8,658	\$	16	\$	0.78				
GABAPENTIN	510	27,185	\$	14,030	\$	28	\$	0.52				
IBUPROFEN	487	17,116	\$	7,586	\$	16	\$	0.44				
HYDROCHLOROTHIAZIDE	482	40,337	\$	6,662	\$	14	\$	0.17				
ZOLPIDEM TARTRATE	470	13,971	\$	6,431	\$	14	\$	0.46				
MONTELUKAST SODIUM	460	35,850	\$	10,414	\$	23	\$	0.29				

0290 AHC ROCK ISLAND ARSENAL												
TOP 20 BASED ON COST PER DAY												
Product Name	Number of Scripts	Days Supply	Full Cost		Cost / script		Cost / Day					
PULMOZYME	2	60	\$	4,044	\$	2,022	\$	67.41				
MOVIPREP	3	3	\$	147	\$	49	\$	49.15				
HUMIRA PEN	23	1,824	\$	40,751	\$	1,772	\$	22.34				
VANCOMYCIN HCL	1	16	\$	309	\$	309	\$	19.30				
TAMIFLU	109	622	\$	11,884	\$	109	\$	19.11				
HUMALOG JUNIOR KWIKPEN	1	30	\$	550	\$	550	\$	18.34				
CIPRODEX	4	31	\$	510	\$	127	\$	16.44				
GRIS-PEG	1	30	\$	488	\$	488	\$	16.27				
LEVEMIR	4	271	\$	4,050	\$	1,012	\$	14.94				
TOBRADEX	1	10	\$	140	\$	140	\$	14.03				
ENEMA	1	1	\$	12	\$	12	\$	12.38				
CREON	21	684	\$	8,297	\$	395	\$	12.13				
GLUCAGON EMERGENCY KIT	8	145	\$	1,748	\$	218	\$	12.05				
LYRICA	8	240	\$	2,635	\$	329	\$	10.98				
NAFTIN	3	90	\$	951	\$	317	\$	10.56				
NAFTIFINE HCL	5	150	\$	1,542	\$	308	\$	10.28				
BYETTA	9	750	\$	7,478	\$	831	\$	9.97				
MULTAQ	30	1,698	\$	16,232	\$	541	\$	9.56				
PULMICORT	4	240	\$	1,957	\$	489	\$	8.16				
SORIATANE	1	30	\$	219	\$	219	\$	7.30				

ACH Ireland – Purchased Care Pharmacy¹ based on "Parent" PRISM Area ID by Enrollment Group

PARENT PRISM 0061 AHC IRELAND-KNOX														
Source System	- " .	2017							2018					
	Enrollment Group	# Scripts	Days Supply		Paid by TRICARE	Paid / Script	Paid / Day		# Scripts	Days Supply		Paid by TRICARE	Paid / Script	Paid / Day
MCSC (Retail)	Prime-MTF	32,929	697,819	\$	5,618,062	\$ 171	\$ 8.05		37,215	728,624	\$	3,564,515	\$ 96	\$ 4.89
	Prime-MCSC	17,876	482,149	\$	908,082	\$ 51	\$ 1.88		23,337	635,792	\$	2,018,697	\$ 87	\$ 3.18
	Reliant	372	7,603	\$	16,989	\$ 46	\$ 2.23		486	10,890	\$	18,138	\$ 37	\$ 1.67
	Plus	1,447	34,749	\$	153,042	\$ 106	\$ 4.40		1,215	29,536	\$	278,862	\$ 230	\$ 9.44
	Overseas Prime	1	3	\$	3	\$ 3	\$ 1.06		2	91	\$	18	\$ 9	\$ 0.19
	Other	106,384	3,187,222	\$	6,370,628	\$ 60	\$ 2.00		105,197	3,138,529	\$	6,125,112	\$ 58	\$ 1.95
MCSC Total		159,009	4,409,545	\$1	L3,066,806	\$ 82	\$ 2.96		167,452	4,543,462	\$	12,005,341	\$ 72	\$ 2.64
Mail Order	Prime-MTF	6,894	567,628	\$	2,254,034	\$ 327	\$ 3.97		5,307	434,477	\$	2,067,060	\$ 389	\$ 4.76
	Prime-MCSC	7,363	612,140	\$	1,014,591	\$ 138	\$ 1.66		7,369	608,629	\$	1,251,874	\$ 170	\$ 2.06
	Reliant	20	1,763	\$	2,474	\$ 124	\$ 1.40		51	4,336	\$	8,080	\$ 158	\$ 1.86
	Plus	746	62,771	\$	134,677	\$ 181	\$ 2.15		732	60,646	\$	146,779	\$ 201	\$ 2.42
	Overseas Prime	15	1,200	\$	275	\$ 18	\$ 0.23		0	0	\$	0	\$ 0	\$ 0.00
	Other	46,979	4,008,968	\$	6,072,037	\$ 129	\$ 1.51		42,905	3,645,496	\$	6,201,521	\$ 145	\$ 1.70
Mail Order Total		62,017	5,254,470	\$	9,478,086	\$ 153	\$1.80		56,364	4,753,584	\$	9,675,314	\$ 172	\$ 2.04
Grand Total		221,026	9,664,015	\$ 2	22,544,892	\$ 102	\$ 2.33		223,816	9,297,046	\$	21,680,655	\$ 97	\$ 2.33

ACH Ireland – Purchased Care Pharmacy¹ based on PRISM Area ID by Enrollment Group

			006:	1 A	HC IRELAND	-KNOX							
				20	017					018			
Source System	Enrollment Group	# Scripts	Days Supply		Paid by TRICARE	Paid / Script	Paid / Day	# Scripts	Days Supply		Paid by TRICARE	Paid / Script	aid / Day
MCSC (Retail)	Prime-MTF	28,652	596,704	\$	5,001,723	\$ 175	\$ 8.38	32,527	617,766	\$	3,196,946	\$ 98	\$ 5.18
	Prime-MCSC	13,280	355,934	\$	740,096	\$ 56	\$ 2.08	19,296	523,609	\$	1,682,085	\$ 87	\$ 3.21
	Reliant	329	7,079	\$	14,915	\$ 45	\$ 2.11	436	9,517	\$	17,064	\$ 39	\$ 1.79
	Plus	1,417	33,848	\$	152,984	\$ 108	\$ 4.52	1,115	27,311	\$	277,352	\$ 249	\$ 10.16
	Overseas Prime	1	3	\$	3	\$ 3	\$ 1.06	2	91	\$	18	\$ 9	\$ 0.19
	Other	85,592	2,558,774	\$	4,994,572	\$ 58	\$ 1.95	84,739	2,508,936	\$	5,260,476	\$ 62	\$ 2.10
MCSC Total		129,271	3,552,342	\$	10,904,294	\$ 84	\$3.07	138,115	3,687,230	\$	10,433,940	\$ 76	\$ 2.83
Mail Order	Prime-MTF	5,469	448,898	\$	2,021,614	\$ 370	\$ 4.50	4,046	330,506	\$	1,819,855	\$ 450	\$ 5.51
	Prime-MCSC	5,499	458,392	\$	756,188	\$ 138	\$ 1.65	5,758	477,776	\$	1,012,797	\$ 176	\$ 2.12
	Reliant	14	1,253	\$	1,638	\$ 117	\$ 1.31	38	3,586	\$	7,773	\$ 205	\$ 2.17
	Plus	731	61,421	\$	134,563	\$ 184	\$ 2.19	704	58,186	\$	145,631	\$ 207	\$ 2.50
	Overseas Prime	14	1,110	\$	229	\$ 16	\$ 0.21	0	0	\$	0	\$ 0	\$ 0.00
	Other	36,871	3,151,228	\$	5,111,535	\$ 139	\$ 1.62	33,587	2,858,079	\$	5,164,018	\$ 154	\$ 1.81
Mail Order Total		48,598	4,122,302	\$	8,025,767	\$ 165	\$ 1.95	44,133	3,728,133	\$	8,150,074	\$ 185	\$ 2.19
Grand Total		177,869	7,674,644	\$	18,930,061	\$106	\$ 2.47	182,248	7,415,363	\$	18,584,014	\$ 102	\$ 2.51

ACH Ireland – Purchased Care Pharmacy¹ based on PRISM Area ID by Enrollment Group

	0290 AHC ROCK ISLAND ARSENAL											
	Enrollment			2017				2018				
Source System	Group	# Scripts	Days Supply	Paid by TRICARE	Paid / Script	Paid / Day		# Scripts	Days Supply	Paid by TRICARE	Paid / Script	Paid / Day
MCSC (Retail)	Prime-MTF	4,277	101,115	\$ 616,339	\$ 144	\$ 6.10		4,688	110,858	\$ 367,569	\$ 78	\$ 3.32
	Prime-MCSC	4,596	126,215	\$ 167,986	\$ 37	\$ 1.33		4,041	112,183	\$ 336,612	\$ 83	\$ 3.00
	Reliant	43	524	\$ 2,074	\$ 48	\$ 3.96		50	1,373	\$ 1,074	\$ 21	\$ 0.78
	Plus	30	901	\$ 58	\$ 2	\$ 0.06		100	2,225	\$ 1,510	\$ 15	\$ 0.68
	Other	20,792	628,448	\$ 1,376,055	\$ 66	\$ 2.19		20,458	629,593	\$ 864,636	\$ 42	\$ 1.37
MCSC Total		29,738	857,203	\$ 2,162,512	\$ 73	\$ 2.52		29,337	856,232	\$ 1,571,401	\$ 54	\$ 1.84
Mail Order	Prime-MTF	1,425	118,730	\$ 232,420	\$ 163	\$ 1.96		1,261	103,971	\$ 247,205	\$ 196	\$ 2.38
	Prime-MCSC	1,864	153,748	\$ 258,402	\$ 139	\$ 1.68		1,611	130,853	\$ 239,077	\$ 148	\$ 1.83
	Reliant	6	510	\$ 836	\$ 139	\$ 1.64		13	750	\$ 307	\$ 24	\$ 0.41
	Plus	15	1,350	\$ 114	\$ 8	\$ 0.08		28	2,460	\$ 1,148	\$ 41	\$ 0.47
	Overseas Prime	1	90	\$ 45	\$ 45	\$ 0.50		0	0	\$ 0	\$ 0	\$ 0.00
	Other	10,108	857,740	\$ 960,502	\$ 95	\$ 1.12		9,318	787,417	\$ 1,037,503	\$ 111	\$ 1.32
Mail Order Total		13,419	1,132,168	\$1,452,319	\$ 108	\$1.28		12,231	1,025,451	\$ 1,525,240	\$ 125	\$ 1.49
Grand Total		43,157	1,989,371	\$3,614,831	\$ 84	\$ 1.82		41,568	1,881,683	\$3,096,641	\$ 74	\$ 1.65

ACH Ireland – FY18 Purchased Care Pharmacy¹ Top 20 Products Dispensed by # of Scripts and Cost/Day

0061 AHC IRELAND-KNOX												
	TOP 20 BASED ON VOLUME											
Product Name	Number of Scripts	Days Supply	Paid by TRICARE	Paid / Script	Paid / Day							
HYDROCODONE-ACETAMINOPHEN	6,562	101,280	\$ 45,271	\$ 7	\$ 0.45							
LEVOTHYROXINE SODIUM	3,528	228,084	\$ 15,806	\$ 4	\$ 0.07							
AMOXICILLIN	3,507	31,273	\$ 1,085	\$ 0	\$ 0.03							
ATORVASTATIN CALCIUM	2,753	196,593	\$ 169,644	\$ 62	\$ 0.86							
PREDNISONE	2,644	31,391	\$ 2,065	\$ 1	\$ 0.07							
LISINOPRIL	2,598	171,506	\$ 1,189	\$ 0	\$ 0.01							
GABAPENTIN	2,470	101,556	\$ 42,589	\$ 17	\$ 0.42							
OXYCODONE-ACETAMINOPHEN	2,464	47,185	\$ 33,793	\$ 14	\$ 0.72							
AZITHROMYCIN	2,392	13,551	\$ 6,084	\$ 3	\$ 0.45							
MONTELUKAST SODIUM	2,229	127,833	\$ 12,255	\$ 5	\$ 0.10							
OMEPRAZOLE	2,222	141,674	\$ 34,782	\$ 16	\$ 0.25							
AMLODIPINE BESYLATE	2,148	137,824	\$ 33,793	\$ 16	\$ 0.25							
PANTOPRAZOLE SODIUM	1,934	117,811	\$ 175,111	\$ 91	\$ 1.49							
FUROSEMIDE	1,862	107,558	\$ 17,340	\$ 9	\$ 0.16							
AMOXICILLIN-CLAVULANATE POT	1,815	17,475	\$ 7,795	\$ 4	\$ 0.45							
FLUTICASONE PROPIONATE	1,726	92,329	\$ 4,402	\$ 3	\$ 0.05							
CEPHALEXIN	1,689	16,228	\$ 4,288	\$ 3	\$ 0.26							
SERTRALINE HCL	1,625	81,591	\$ 3,172	\$ 2	\$ 0.04							
IBUPROFEN	1,522	26,927	\$ 1,359	\$ 1	\$ 0.05							
METHYLPREDNISOLONE	1,384	8,425	\$ 2,722	\$ 2	\$ 0.32							

	00	61 AHC IREL	AND-KNOX				
	ТОР	20 BASED ON	COST PER D	ΑY			
Product Name	Number of Scripts	Days Supply	Paid by TRICARE	Pa	nid / Script	P	aid / Day
FIRAZYR	2	2	\$ 61,388	\$	30,694	\$	30,693.87
ELOCTATE	7	196	\$ 478,336	\$	68,334	\$	2,440.49
GATTEX	1	30	\$ 71,807	\$	71,807	\$	2,393.56
ADYNOVATE	2	56	\$ 61,506	\$	30,753	\$	1,098.32
NEULASTA	4	24	\$ 20,703	\$	5,176	\$	862.62
SYMDEKO	3	84	\$ 63,693	\$	21,231	\$	758.25
ORKAMBI	8	224	\$ 164,770	\$	20,596	\$	735.58
SUBSYS	9	220	\$ 147,924	\$	16,436	\$	672.38
ZEPATIER	2	56	\$ 35,202	\$	17,601	\$	628.60
TARGRETIN	2	180	\$ 102,922	\$	51,461	\$	571.79
REVLIMID	59	1,624	\$ 914,094	\$	15,493	\$	562.87
POMALYST	1	28	\$ 15,683	\$	15,683	\$	560.09
CABOMETYX	16	480	\$ 261,705	\$	16,357	\$	545.22
IDELVION	10	280	\$ 149,105	\$	14,911	\$	532.52
KUVAN	8	240	\$ 120,012	\$	15,002	\$	500.05
ENTYVIO	5	59	\$ 28,850	\$	5,770	\$	488.99
EMVERM	7	12	\$ 5,634	\$	805	\$	469.50
XYREM	18	534	\$ 226,807	\$	12,600	\$	424.73
JAKAFI	15	450	\$ 178,693	\$	11,913	\$	397.09
VERZENIO	3	84	\$ 31,926	\$	10,642	\$	380.07

ACH Ireland – FY18 Purchased Care Pharmacy¹ Top 20 Products Dispensed by # of Scripts and Cost/Day

029	0290 AHC ROCK ISLAND ARSENAL										
	TOP 20 BASE	ON VOLUME									
Product Name	Number of Scripts	Days Supply	Paid by TRICARE	Paid / Script	Paid / Day						
HYDROCODONE-ACETAMINOPHEN	1,066	12,623	\$ 7,196	\$ 7	\$ 0.57						
ATORVASTATIN CALCIUM	918	69,545	\$ 61,483	\$ 67	\$ 0.88						
LEVOTHYROXINE SODIUM	820	58,202	\$ 4,040	\$ 5	\$ 0.07						
OMEPRAZOLE	814	54,606	\$ 10,991	\$ 14	\$ 0.20						
LISINOPRIL	717	53,325	\$ 538	\$ 1	\$ 0.01						
AMOXICILLIN	689	5,774	\$ 314	\$ 0	\$ 0.05						
PREDNISONE	617	7,772	\$ 301	\$ 0	\$ 0.04						
ALPRAZOLAM	599	17,115	\$ 1,554	\$ 3	\$ 0.09						
AZITHROMYCIN	595	3,152	\$ 1,829	\$ 3	\$ 0.58						
AMLODIPINE BESYLATE	540	36,309	\$ 7,791	\$ 14	\$ 0.21						
TRAMADOL HCL	504	11,091	\$ 6,764	\$ 13	\$ 0.61						
SERTRALINE HCL	495	24,507	\$ 1,267	\$ 3	\$ 0.05						
GABAPENTIN	484	22,978	\$ 18,096	\$ 37	\$ 0.79						
SIMVASTATIN	468	37,912	\$ 35,456	\$ 76	\$ 0.94						
LOSARTAN POTASSIUM	444	30,112	\$ 16,841	\$ 38	\$ 0.56						
FLUTICASONE PROPIONATE	376	21,349	\$ 1,016	\$ 3	\$ 0.05						
METFORMIN HCL	365	26,590	\$ 2,595	\$ 7	\$ 0.10						
AMOXICILLIN-CLAVULANATE POT	361	3,612	\$ 1,619	\$ 4	\$ 0.45						
PROAIR HFA	343	11,729	\$ 7,290	\$ 21	\$ 0.62						
ESCITALOPRAM OXALATE	335	17,898	\$ 1,434	\$ 4	\$ 0.08						

0	290 AHC RO	CK ISLAND AR	SE	NAL								
	TOP 20 BASE	ON COST PER	R D	AY								
Product Name	Number of Scripts	Days Supply		Paid by TRICARE		•		•		id / Script	P	aid / Day
SUBSYS	1	30	\$	41,511	\$	41,511	\$	1,383.69				
ORKAMBI	2	168	\$	124,469	\$	62,234	\$	740.89				
TALTZ AUTOINJECTOR (3 PACK)	1	28	\$	14,738	\$	14,738	\$	526.36				
TAGRISSO	2	60	\$	28,253	\$	14,127	\$	470.89				
ZEJULA	2	60	\$	26,595	\$	13,298	\$	443.26				
KISQALI FEMARA CO-PACK	1	28	\$	11,198	\$	11,198	\$	399.93				
TALTZ AUTOINJECTOR (2 PACK)	1	28	\$	9,808	\$	9,808	\$	350.28				
ZYTIGA	13	390	\$	129,162	\$	9,936	\$	331.18				
SIVEXTRO	2	12	\$	3,901	\$	1,950	\$	325.06				
XYREM	6	168	\$	52,557	\$	8,760	\$	312.84				
CAYSTON	2	56	\$	17,458	\$	8,729	\$	311.76				
CHORIONIC GONADOTROPIN	1	1	\$	278	\$	278	\$	278.48				
OVIDREL	1	1	\$	264	\$	264	\$	264.05				
GLUCAGEN	1	2	\$	517	\$	517	\$	258.62				
JADENU	1	90	\$	22,601	\$	22,601	\$	251.13				
FENTANYL CITRATE	5	60	\$	12,922	\$	2,584	\$	215.36				
GANIRELIX ACETATE	2	8	\$	1,629	\$	815	\$	203.68				
ZOSTAVAX	2	2	\$	388	\$	194	\$	193.76				
PREVNAR 13	10	11	\$	1,814	\$	181	\$	164.87				
HUMIRA PEN PSORIASIS-UVEITI	3	84	\$	12,095	\$	4,032	\$	143.99				

Radiology



ACH Ireland – Direct Care Radiology¹ Services by Ordering Product Line and Enrollment Category

		0061	AHC IRELAN	D-KNOX							
FY 2017 RADIOLOGY SERVICES											
Ordering	Prime -		Prime -			Not					
Product Line	Site	Reliant	Other	Plus	TFL	Enrolled	Total				
Ancillary	102		2		12		116				
Special Programs	4,942	70	1,255		1,808	4,009	12,084				
Dermatology	124		36		4		164				
General Surgery	16					2	18				
IM Subspecialty	390	10	18		2	6	426				
Mental Health	10		2		2		14				
OB/GYN	1,840	10	112		86	48	2,096				
Optometry	36		2		4	8	50				
Orthopedics	4,442	52	116		106	96	4,812				
Primary Care	35,943	344	1,775	6	1,904	1,649	41,621				
Other	392	12	66		6	227	703				
Total	48,237	498	3,384	6	3,934	6,045	62,104				

		0061	AHC IRELAN	D-KNOX						
FY 2018 RADIOLOGY SERVICES										
Ordering	Prime -		Prime -			Not				
Product Line	Site	Reliant	Other	Plus	TFL	Enrolled	Total			
Ancillary	38						38			
Special Programs	4,939	22	1,706		1,666	3,335	11,668			
Dermatology	124		12				136			
IM Subspecialty	192		12		10	4	218			
Mental Health	10						10			
OB/GYN	1,492	4	68		56	34	1,654			
Optometry	20		6				26			
Orthopedics	2,278	36	34		8	22	2,378			
Primary Care	25,980	286	1,692		1,092	1,491	30,541			
Other	442	12	105		14	239	812			
Total	35,515	360	3,635	0	2,846	5,125	47,481			

ACH Ireland – Direct Care Radiology¹ Services by Ordering Product Line and Enrollment Category

	0290 AHC ROCK ISLAND ARSENAL									
	FY 2017 RADIOLOGY SERVICES									
Ordering	Prime -		Prime -			Not				
Product Line	Site	Reliant	Other	Plus	TFL	Enrolled	Total			
Special Programs	21		2		4	1	28			
Primary Care	612	9	8			19	648			
Other	4					21	25			
Total	637	9	10	0	4	41	701			

	0290 AHC ROCK ISLAND ARSENAL									
	FY 2018 RADIOLOGY SERVICES									
Ordering Prime - Prime - Not										
Product Line	Site	Reliant	Other	Plus	TFL	Enrolled	Total			
Special Programs	11					1	12			
Primary Care	504	3	11			12	530			
Other	8		5			21	34			
Total	523	3	16	0	0	34	576			

ACH Ireland – Direct Care Radiology¹ Services by Ordering Product Line and Enrollment Category

		7198 NELSC	ON MEDICAL	L CLINIC-KN	ОХ					
	FY 2017 RADIOLOGY SERVICES									
Ordering Prime - Prime - Not										
Product Line	Site	Reliant	Other	Plus	TFL	Enrolled	Total			
Special Programs			1			8	9			
Primary Care		9	55			142	206			
Total	0	9	56	0	0	150	215			

7198 NELSON MEDICAL CLINIC-KNOX										
	FY 2018 RADIOLOGY SERVICES									
Ordering	Ordering Prime - Prime - Not									
Product Line	Site	Reliant	Other	Plus	TFL	Enrolled	Total			
Primary Care	9	45	189			317	560			
Total	9	45	189	0	0	317	560			

ACH Ireland – FY18 Direct Care Top 20 Radiology Procedures¹ by Number of Services and Cost/Svc

	0061 AHC IRELAND-KNOX												
	TOP 20 RADIOLOGY PROCEDURES BY VOLUME												
Procedure				FY 2018									
Code	Description	# of Svcs	Total RVU	Full Cost	Avg RVU	Cost / Svc							
77067	SCRN MAMMOG,BILAT,CAD WHN PERF	4,644	8,910.70	\$ 509,431	1.92	\$ 109.70							
71020	RAD EXM,CHEST,2,FRONTAL & LAT;	2,985	1,144.04	\$ 65,403	0.38	\$ 21.91							
73560	RADIOLOGIC EXAM,KNEE;1/2 VIEWS	2,167	910.50	\$ 52,058	0.42	\$ 24.02							
71046	RADIOLOGIC EXAM,CHEST;2 VIEWS	1,864	768.96	\$ 43,959	0.41	\$ 23.58							
73030	RAD EXM,SHLDR;COMP,MIN 2 VIEW	1,771	702.28	\$ 40,143	0.40	\$ 22.67							
73721	MRI,JNT,LOW EXT;WO CNTRST MAT	1,728	5,718.72	\$ 326,941	3.31	\$ 189.20							
72100	RAD EXM,SPINE,LUMBO; 2/3 VIEWS	1,715	818.65	\$ 46,798	0.48	\$ 27.29							
71260	CT THORAX W CONTRAST MATERIAL	1,438	4,093.76	\$ 234,040	2.85	\$ 162.75							
73630	RAD EXM,FOOT;COMP, MIN 3 VIEWS	1,425	554.70	\$ 31,714	0.39	\$ 22.26							
76376	3D,I&R,CT;NOT REQ IMG POSTPROC	1,396	446.72	\$ 25,540	0.32	\$ 18.30							
73130	RAD EXAM, HAND; MIN OF 3 VIEWS	1,379	586.57	\$ 33,534	0.43	\$ 24.32							
73610	RAD EXAM,ANK;COMP,MIN 3 VIEWS	1,377	568.77	\$ 32,518	0.41	\$ 23.61							
73221	MRI,JOINT,UP EXTRM;WO CONT MAT	1,188	3,934.14	\$ 224,916	3.31	\$ 189.32							
73110	RAD EXM,WRIST;COMP,MIN 3 VIEWS	1,135	541.82	\$ 30,974	0.48	\$ 27.29							
73620	RADIOLOGIC EXAM,FOOT; 2 VIEWS	1,010	361.73	\$ 20,684	0.36	\$ 20.48							
76856	US,PELV,REAL TME W IMG DOC;CMP	912	1,409.04	\$ 80,556	1.55	\$ 88.33							
76830	US EXAM, TRANSVAGINAL	890	1,526.35	\$ 87,260	1.72	\$ 98.05							
72050	RAD EXAM,SPINE,CERV; 4/5 VIEWS	855	528.33	\$ 30,204	0.62	\$ 35.33							
73502	RAD EXAM,HIP,UNILAT;2-3 VIEWS	816	460.19	\$ 26,307	0.56	\$ 32.24							
74177	CT,ABDOM & PELV;W CONTRAST MAT	760	3,306.23	\$ 189,016	4.35	\$ 248.71							

	0061 AHC IRE	LAND-KNO	ох				
	TOP 20 RADIOLOGY PRO	CEDURES	BY COST/SV	'C			
Procedure				F	Y 2018		
Code	Description	# of Svcs	Total RVU	F	ull Cost	Avg RVU	Cost / Svc
74262	CT COLONOGRAP,DIAG,IMG;W CONT	2	15.25	\$	872	7.63	\$ 435.92
70546	MAG RES ANG,HEAD;WO,W CONT MAT	60	423.60	\$	24,217	7.06	\$ 403.62
73220	MRI UPPR EXTREMITY W/O&W DYE	82	574.52	\$	32,845	7.01	\$ 400.55
72197	MAG RES IMG,PELV;WO,W CONT MAT	32	201.72	\$	11,532	6.30	\$ 360.39
74183	MAG RES IM,ABDOMEN;WO,W CON MT	94	579.25	\$	33,116	6.16	\$ 352.29
73720	MRI LWR EXTREMITY W/O&W DYE	82	503.22	\$	28,769	6.14	\$ 350.85
72159	MAGNETIC IMAGE, SPINE (MRA)	30	172.11	\$	9,840	5.74	\$ 327.99
70543	MRI/ORB/FCE/NCK;WO CONT,FL SEQ	8	45.20	\$	2,584	5.65	\$ 323.01
74185	MAGNETIC IMAGE/ABDOMEN (MRA)	6	33.86	\$	1,936	5.64	\$ 322.63
71555	MAGNETIC IMAGE, CHEST (MRA)	2	11.21	\$	641	5.61	\$ 320.44
72157	MAGNETIC IMAGE, CHEST SPINE	20	106.36	\$	6,081	5.32	\$ 304.03
72156	MAGNETIC IMAGE, NECK SPINE	58	307.86	\$	17,600	5.31	\$ 303.46
72158	MAGNETIC IMAGE, LUMBAR SPINE	68	359.86	\$	20,573	5.29	\$ 302.55
70553	MAGNETIC IMAGE, BRAIN (MRI)	462	2,436.61	\$	139,300	5.27	\$ 301.51
74178	CT,ABD &PELVWO CON MAT,1/2 RG	16	78.87	\$	4,509	4.93	\$ 281.81
73206	CT ANGIO,UP EXT,W CONTRST MAT	2	9.16	\$	524	4.58	\$ 261.84
72195	MAG RES IMG,PELVIS;WO CONT MAT	26	118.66	\$	6,784	4.56	\$ 260.92
70336	MAGNETC IMG,TEMPOROMANDIBUL JT	6	27.06	\$	1,547	4.51	\$ 257.84
72147	MAGNETIC IMAGE, CHEST SPINE	2	9.00	\$	515	4.50	\$ 257.27
73718	MAG RES IMG,LW EXT,NO JT;WO CM	102	458.07	\$	26,188	4.49	\$ 256.74

ACH Ireland – FY18 Direct Care Top 20 Radiology Procedures¹ by Number of Services and Cost/Svc

	0290 AHC ROCK ISLAND ARSENAL												
	TOP 20 RADIOLOGY PROCEDURES BY VOLUME												
Procedure				F١	/ 2018								
Code	Description	# of Svcs	Total RVU	Fu	II Cost	Avg RVU	Cost / Svc						
71020	RAD EXM,CHEST,2,FRONTAL & LAT;	60	28.20	\$	1,612	0.47	\$	26.87					
71046	RADIOLOGIC EXAM,CHEST;2 VIEWS	60	32.40	\$	1,852	0.54	\$	30.87					
73030	RAD EXM,SHLDR;COMP,MIN 2 VIEW	54	29.62	\$	1,693	0.55	\$	31.36					
72100	RAD EXM,SPINE,LUMBO; 2/3 VIEWS	52	34.32	\$	1,962	0.66	\$	37.73					
73130	RAD EXAM, HAND; MIN OF 3 VIEWS	47	29.90	\$	1,709	0.64	\$	36.37					
73560	RADIOLOGIC EXAM,KNEE;1/2 VIEWS	44	27.63	\$	1,580	0.63	\$	35.90					
73630	RAD EXM,FOOT;COMP, MIN 3 VIEWS	32	18.45	\$	1,055	0.58	\$	32.96					
73610	RAD EXAM,ANK;COMP,MIN 3 VIEWS	27	17.01	\$	973	0.63	\$	36.02					
72050	RAD EXAM,SPINE,CERV; 4/5 VIEWS	26	21.32	\$	1,219	0.82	\$	46.88					
73502	RAD EXAM,HIP,UNILAT;2-3 VIEWS	24	20.16	\$	1,152	0.84	\$	48.02					
73110	RAD EXM,WRIST;COMP,MIN 3 VIEWS	23	16.84	\$	963	0.73	\$	41.86					
72072	RAD EXM,SPINE;THORACIC,3 VIEWS	20	13.13	\$	751	0.66	\$	37.53					
73140	RAD EXAM,FINGER(S),MIN 2 VIEWS	17	11.82	\$	676	0.70	\$	39.75					
73564	RAD EXAM, KNEE; COMP, 4+ VIEWS	15	11.85	\$	677	0.79	\$	45.16					
73080	RAD EXM,ELBOW;COMP,MIN 3 VIEWS	12	7.55	\$	432	0.63	\$	35.97					
73521	RAD EXAM,HIPS,BILAT;2 VIEWS	11	8.13	\$	465	0.74	\$	42.25					
73590	RAD EXM;TIBIA & FIBULA,2 VIEWS	9	5.04	\$	288	0.56	\$	32.02					
73660	RAD EXM;TOE(S),MIN OF 2 VIEWS	9	5.39	\$	308	0.60	\$	34.24					
74000	X-RAY EXAM OF ABDOMEN	6	2.40	\$	137	0.40	\$	22.87					
72220	RAD EXM,SAC & COCC,MIN 2 VIEW	5	2.68	\$	153	0.54	\$	30.64					

	0290 AHC ROCK ISLAND ARSENAL												
	TOP 20 RADIOLOGY PROCEDURES BY COST/SVC												
Procedure				F١	/ 2018								
Code	Description	# of Svcs	Total RVU	Fu	II Cost	Avg RVU	Со	st / Svc					
73502	RAD EXAM,HIP,UNILAT;2-3 VIEWS	24	20.16	\$	1,152	0.84	\$	48.02					
72050	RAD EXAM,SPINE,CERV; 4/5 VIEWS	26	21.32	\$	1,219	0.82	\$	46.88					
73564	RAD EXAM, KNEE; COMP, 4+ VIEWS	15	11.85	\$	677	0.79	\$	45.16					
70260	RAD EXM,SKULL;COMP,MIN 4 VIEWS	1	0.78	\$	45	0.78	\$	44.59					
73521	RAD EXAM,HIPS,BILAT;2 VIEWS	11	8.13	\$	465	0.74	\$	42.25					
73110	RAD EXM,WRIST;COMP,MIN 3 VIEWS	23	16.84	\$	963	0.73	\$	41.86					
73140	RAD EXAM,FINGER(S),MIN 2 VIEWS	17	11.82	\$	676	0.70	\$	39.75					
70160	RAD EXM,NAS BNE,COM,MIN,3 VIEW	1	0.67	\$	38	0.67	\$	38.30					
71101	RAD EXM,RIB,UNIL;POSTERO,MIN 3	3	1.99	\$	114	0.66	\$	37.93					
72100	RAD EXM,SPINE,LUMBO; 2/3 VIEWS	52	34.32	\$	1,962	0.66	\$	37.73					
74020	X-RAY EXAM OF ABDOMEN	1	0.66	\$	38	0.66	\$	37.73					
72072	RAD EXM,SPINE;THORACIC,3 VIEWS	20	13.13	\$	751	0.66	\$	37.53					
72202	RAD EXM,SACROILIAC JTS;3+ VIEW	1	0.65	\$	37	0.65	\$	37.16					
72170	RAD EXAM, PELVIS; 1 OR 2 VIEWS	1	0.64	\$	37	0.64	\$	36.59					
73130	RAD EXAM, HAND; MIN OF 3 VIEWS	47	29.90	\$	1,709	0.64	\$	36.37					
73610	RAD EXAM,ANK;COMP,MIN 3 VIEWS	27	17.01	\$	973	0.63	\$	36.02					
73080	RAD EXM,ELBOW;COMP,MIN 3 VIEWS	12	7.55	\$	432	0.63	\$	35.97					
73560	RADIOLOGIC EXAM,KNEE;1/2 VIEWS	44	27.63	\$	1,580	0.63	\$	35.90					
72040	RADLOG EXM,SPIN,CERV;2/3 VIEWS	2	1.21	\$	69	0.61	\$	34.59					
74019	RADIOLOG EXAM,ABDOMEN;2 VIEWS	1	0.60	\$	34	0.60	\$	34.30					

ACH Ireland – FY18 Direct Care Top 20 Radiology Procedures¹ by Number of Services and Cost/Svc

	7198 NELSON MEDICAL CLINIC-KNOX												
	TOP 20 RADIOLOGY PROCEDURES BY VOLUME												
Procedure				F۱	/ 2018								
Code	Description	# of Svcs	Total RVU	FU	II Cost	Avg RVU	Со	st / Svc					
73610	RAD EXAM,ANK;COMP,MIN 3 VIEWS	128	80.64	\$	4,611	0.63	\$	36.02					
73630	RAD EXM,FOOT;COMP, MIN 3 VIEWS	86	49.88	\$	2,852	0.58	\$	33.16					
71046	RADIOLOGIC EXAM,CHEST;2 VIEWS	56	30.24	\$	1,729	0.54	\$	30.87					
73560	RADIOLOGIC EXAM,KNEE;1/2 VIEWS	49	30.87	\$	1,765	0.63	\$	36.02					
73030	RAD EXM,SHLDR;COMP,MIN 2 VIEW	33	18.15	\$	1,038	0.55	\$	31.44					
73590	RAD EXM;TIBIA & FIBULA,2 VIEWS	31	17.36	\$	993	0.56	\$	32.02					
73130	RAD EXAM, HAND; MIN OF 3 VIEWS	30	19.20	\$	1,098	0.64	\$	36.59					
72100	RAD EXM,SPINE,LUMBO; 2/3 VIEWS	23	15.18	\$	868	0.66	\$	37.73					
73110	RAD EXM,WRIST;COMP,MIN 3 VIEWS	19	13.87	\$	793	0.73	\$	41.73					
73660	RAD EXM;TOE(S),MIN OF 2 VIEWS	16	9.60	\$	549	0.60	\$	34.30					
73140	RAD EXAM,FINGER(S),MIN 2 VIEWS	11	7.70	\$	440	0.70	\$	40.02					
73502	RAD EXAM,HIP,UNILAT;2-3 VIEWS	10	8.40	\$	480	0.84	\$	48.02					
73564	RAD EXAM, KNEE; COMP, 4+ VIEWS	10	7.90	\$	452	0.79	\$	45.16					
74018	RADIOLOG EXAM,ABDOMEN;1 VIEW	9	4.50	\$	257	0.50	\$	28.59					
72072	RAD EXM,SPINE;THORACIC,3 VIEWS	7	4.62	\$	264	0.66	\$	37.73					
73080	RAD EXM,ELBOW;COMP,MIN 3 VIEWS	7	4.41	\$	252	0.63	\$	36.02					
72050	RAD EXAM,SPINE,CERV; 4/5 VIEWS	5	4.10	\$	234	0.82	\$	46.88					
73090	RADIOLOGIC EXM;FOREARM,2 VIEWS	5	2.40	\$	137	0.48	\$	27.44					
71101	RAD EXM,RIB,UNIL;POSTERO,MIN 3	4	2.72	\$	156	0.68	\$	38.88					
72040	RADLOG EXM,SPIN,CERV;2/3 VIEWS	4	2.44	\$	139	0.61	\$	34.87					

	7198 NELSON MED	ICAL CLINI	IC-KNOX						
Dun andress	TOP 20 RADIOLOGY PRO	CEDURES	BY COST/SV		/ 2010				
Procedure Code	Description	Description # of Svcs Total RVU Full Cost Avg RVU							
	Description							st / Svc	
72110	RAD EXM,SPINE,LUMBO;MIN 4 VIEW	1	0.92	\$	53	0.92	·	52.60	
73502	RAD EXAM, HIP, UNILAT; 2-3 VIEWS	10	8.40	_	480	0.84	·	48.02	
72050	RAD EXAM,SPINE,CERV; 4/5 VIEWS	5	4.10	_	234	0.82	_	46.88	
73564	RAD EXAM, KNEE; COMP, 4+ VIEWS	10	7.90	·	452	0.79	·	45.16	
70150	RAD EXM,FACE BONES;COMP, MIN 3	2	1.56	_	89	0.78	_	44.59	
73110	RAD EXM,WRIST;COMP,MIN 3 VIEWS	19	13.87	\$	793	0.73	\$	41.73	
73140	RAD EXAM,FINGER(S),MIN 2 VIEWS	11	7.70	\$	440	0.70	\$	40.02	
71101	RAD EXM,RIB,UNIL;POSTERO,MIN 3	4	2.72	\$	156	0.68	\$	38.88	
72072	RAD EXM,SPINE;THORACIC,3 VIEWS	7	4.62	\$	264	0.66	\$	37.73	
72100	RAD EXM,SPINE,LUMBO; 2/3 VIEWS	23	15.18	\$	868	0.66	\$	37.73	
73552	RADIOLOG EXM,FEMUR;MIN 2 VIEWS	1	0.65	\$	37	0.65	\$	37.16	
73130	RAD EXAM, HAND; MIN OF 3 VIEWS	30	19.20	\$	1,098	0.64	\$	36.59	
73080	RAD EXM,ELBOW;COMP,MIN 3 VIEWS	7	4.41	\$	252	0.63	\$	36.02	
73560	RADIOLOGIC EXAM,KNEE;1/2 VIEWS	49	30.87	\$	1,765	0.63	\$	36.02	
73610	RAD EXAM,ANK;COMP,MIN 3 VIEWS	128	80.64	\$	4,611	0.63	\$	36.02	
72040	RADLOG EXM,SPIN,CERV;2/3 VIEWS	4	2.44	\$	139	0.61	\$	34.87	
73660	RAD EXM;TOE(S),MIN OF 2 VIEWS	16	9.60	\$	549	0.60	\$	34.30	
74019	RADIOLOG EXAM,ABDOMEN;2 VIEWS	1	0.60	\$	34	0.60	\$	34.30	
73630	RAD EXM,FOOT;COMP, MIN 3 VIEWS	86	49.88	\$	2,852	0.58	\$	33.16	
73060	RAD EXM;HUMERUS,MIN OF 2 VIEWS	3	1.71	\$	98	0.57	\$	32.59	

ACH Ireland – Purchased Care Radiology¹ Services by Product Line² and Enrollment Category

	0061 AHC IRELAND-KNOX PARENT PRISM AREA												
	FY 2017 RADIOLOGY SERVICES												
Prime - Prime - Not													
Product Line	Site	Reliant	Other	Plus	TFL	Enrolled	Total						
Inpatient	1,488	8	418		4,414	631	6,959						
Anesth	385	1	16		101	32	535						
ENT	32		4		4	5	45						
ER	3,062	35	641	8	7,148	2,343	13,237						
Facility	3,892	38	1,396	1	6,657	1,928	13,912						
IMSub	639	1	91		442	116	1,289						
OBGYN	1,089	2	126		20	429	1,666						
Optom	41		6		45	11	103						
Ortho	3,220	21	482	3	1,019	665	5,410						
PC	1,926	14	730	5	6,005	1,001	9,681						
Rad	5,291	53	1,899	2	6,551	2,676	16,472						
Surg	90	2	11		93	33	229						
SurgSub	192	2	33		156	52	435						
Other	67		6	_	19	13	105						
None	345	1	67		195	183	791						
Total	21,759	178	5,926	19	32,869	10,118	70,869						

	006	1 AHC IREL	AND-KNOX	PARENT PR	ISM AREA									
	FY 2018 RADIOLOGY SERVICES													
	Prime -		Prime -			Not								
Product Line	Site	Reliant	Other	Plus	TFL	Enrolled	Total							
Inpatient	1,497	2	471		4,422	644	7,036							
Anesth	383		51		181	41	656							
ENT	36		6		7	2	51							
ER	6,843	58	1,595		6,887	2,005	17,388							
Facility	4,900	4	2,097	2	7,089	1,909	16,001							
IMSub	437		76		476	98	1,087							
MH					3		3							
OBGYN	609		143		27	282	1,061							
Optom	36		15		48	20	119							
Ortho	3,467	3	608		1,568	698	6,344							
PC	2,215	13	940		4,663	1,036	8,867							
Rad	6,626	14	2,825	3	7,855	2,690	20,013							
Surg	108		19		63	34	224							
SurgSub	179		46		186	47	458							
Other	50		16		21	13	100							
None	412		99		120	88	719							
Total	27,798	94	9,007	5	33,616	9,607	80,127							

¹ Source: M2 TED Non-Institutional Detail (Procedure Code = 7****), includes both Technical and Professional services. Based on "Parent" PRISM. Prime-Site defined based on Enrollment Site Parent.

² Inpatient defined as Service Type = I, otherwise based on standard Product Line (derived from Provider Specialty).

ACH Ireland – FY18 Purchased Care Top 20 Radiology Procedures¹ by Number of Services and Paid/Svc

	0061 AHC IRELAND-KNOX PARENT PRISM AREA												
	TOP 20 RADIOLOGY PROCEDURES BY VOLUME												
	TOP 20 RADIOLOGY PI	ROCEDURES BY											
				Y 2018									
Procedure		Number of	Enhanced	Amount		Paid ² /							
Code	Description	Services	Total RVU	Paid ²	Avg RVU	Svc							
71046	RADIOLOGIC EXAM,CHEST;2 VIEWS	6,160	2,046.18	\$ 114,896	0.33	\$ 18.65							
71045	RADIOLOG EXM,CHEST;SINGLE VIEW	5,368	1,202.83	\$ 67,765	0.22	\$ 12.62							
70450	CT HEAD/BRAIN W/O CONTST MATRL	3,189	3,582.85	\$ 180,584	1.12	\$ 56.63							
73630	RAD EXM,FOOT;COMP, MIN 3 VIEWS	3,112	1,949.64	\$ 55,808	0.63	\$ 17.93							
74177	CT,ABDOM & PELV;W CONTRAST MAT	2,918	7,128.94	\$ 348,936	2.44	\$ 119.58							
73562	RADIOLOGIC EXAM, KNEE; 3 VIEWS	2,137	1,517.86	\$ 35,544	0.71	\$ 16.63							
71020	RAD EXM,CHEST,2,FRONTAL & LAT;	1,885	567.70	\$ 37,719	0.30	\$ 20.01							
71260	CT THORAX W CONTRAST MATERIAL	1,633	3,345.64	\$ 135,542	2.05	\$ 83.00							
71010	CHEST X-RAY	1,618	376.98	\$ 21,623	0.23	\$ 13.36							
77067	SCRN MAMMOG,BILAT,CAD WHN PERF	1,498	2,891.64	\$ 98,734	1.93	\$ 65.91							
74176	CT,ABDOM & PELV;WO CONTRAS MAT	1,491	3,010.44	\$ 148,150	2.02	\$ 99.36							
73030	RAD EXM,SHLDR;COMP,MIN 2 VIEW	1,466	755.06	\$ 21,728	0.52	\$ 14.82							
76705	US,ABDM,REAL TME W IMG DOC;LTD	1,377	1,027.81	\$ 66,973	0.75	\$ 48.64							
73610	RAD EXAM,ANK;COMP,MIN 3 VIEWS	1,331	706.89	\$ 22,286	0.53	\$ 16.74							
71250	CT THORAX WO CONTRAST MATERIAL	1,322	2,491.78	\$ 50,028	1.88	\$ 37.84							
73502	RAD EXAM,HIP,UNILAT;2-3 VIEWS	1,205	872.68	\$ 18,751	0.72	\$ 15.56							
73721	MRI,JNT,LOW EXT;WO CNTRST MAT	1,205	2,499.27	\$ 159,287	2.07	\$ 132.19							
70553	MAGNETIC IMAGE, BRAIN (MRI)	1,154	4,044.39	\$ 214,331	3.50	\$ 185.73							
72100	RAD EXM,SPINE,LUMBO; 2/3 VIEWS	1,148	625.95	\$ 21,049	0.55	\$ 18.34							
72148	MAGNETIC IMAGE, LUMBAR SPINE	1,125	2,496.61	\$ 115,561	2.22	\$ 102.72							

	0061 AHC IRELAND-K	NOX PARENT	PRISM ARE	A								
	TOP 20 RADIOLOGY PROCEDURES BY PAID/SVC											
		FY 2018										
Procedure		Number of	Enhanced	Amount								
Code	Description	Services	Total RVU	Paid ²	Avg RVU	Paid ² / Svc						
77371	SRS,CRN LS,1SESS;MLT CBLT 60BS	1	0.00	\$ 7,165	0.00	\$ 7,165.10						
77372	SRS,CRN LS,1SESS;LIN ACCEL BSD	3	90.87	\$ 4,461	30.29	\$ 1,487.08						
78804	TUMOR IMAGING, WHOLE BODY	3	15.10	\$ 1,821	5.03	\$ 607.08						
78608	BRAIN IMAGING (PET)	3	16.18	\$ 1,721	5.39	\$ 573.51						
75820	VEIN X-RAY, ARM/LEG	6	10.10	\$ 3,192	1.68	\$ 532.03						
78469	HEART INFARCT IMAGE (3D)	2	1.25	\$ 1,024	0.63	\$ 512.13						
77373	STEREOTACTIC RAD TRMT DELIVERY	89	3,005.02	\$ 44,169	33.76	\$ 496.28						
70542	MRI/ORB/FCE/NCK;W CONTRST MATL	1	0.00	\$ 487	0.00	\$ 486.86						
75705	ARTERY X-RAYS, SPINE	46	154.10	\$ 20,173	3.35	\$ 438.54						
76497	UNLIST COMP TOMOGRAPHY PROC	2	4.60	\$ 848	2.30	\$ 424.24						
78812	PET IMG;SKULL BASE - MID-THIGH	5	10.24	\$ 1,932	2.05	\$ 386.34						
78492	HEART IMAGE (PET), MULTIPLE	92	1,175.36	\$ 33,344	12.78	\$ 362.43						
77301	RADIOLTHERAPY DOS PLAN, IMRT	90	2,130.95	\$ 32,507	23.68	\$ 361.19						
77295	3-D RADIOTHER PLN,DOS-VOL HIST	78	398.85	\$ 27,492	5.11	\$ 352.46						
76498	UNLIST MAGNET RESONACE PROC	9	12.65	\$ 3,170	1.41	\$ 352.27						
72240	CONTRAST X-RAY OF NECK SPINE	2	1.24	\$ 703	0.62	\$ 351.44						
73525	CONTRAST X-RAY OF HIP	15	4.86	\$ 4,888	0.32	\$ 325.84						
70545	MAG RES ANGIO,HEAD;W CONT MAT	3	10.75	\$ 973	3.58	\$ 324.23						
77770	REM INTERST/INTCAV BRACH;1 CHN	3	5.60	\$ 954	1.87	\$ 318.03						
73722	MAG RES IMG,ANY JT,LW EXT;W CM	79	260.17	\$ 24,989	3.29	\$ 316.31						

¹ Source: M2 TED Non-Institutional Detail (Procedure Code = 7****), includes both Technical and Professional services. Based on "Parent" PRISM.

² Purchased Care includes 13% increase for overhead burdening.

Laboratory



ACH Ireland – Direct Care Laboratory¹ Services by Ordering Product Line and Enrollment Category

	0061 AHC IRELAND-KNOX											
FY 2017 LABORATORY SERVICES												
Ordering Product Line	Prime - Site	Reliant	Prime - Other	Plus	TFL	Not Enrolled	Total					
Dental	16					1	17					
Ancillary	6	2			3	10	21					
Special Programs	22,132	88	1,860		14,058	23,687	61,825					
Dermatology	2,416	12	243	3	118	43	2,835					
Emergency Room	7		1		1	1	10					
General Surgery	45		9		31	90	175					
IM Subspecialty	2,173	24	120		54	97	2,468					
Mental Health	2,932	30	480		10	335	3,787					
OB/GYN	6,588	64	377		42	177	7,248					
Optometry	96		7		8	4	115					
Orthopedics	340	1	14		91	290	736					
Primary Care	119,676	5,392	13,279	69	7,029	52,605	198,050					
Other	2,283	48	1,508	6	104	6,664	10,613					
TOTAL	158,710	5,661	17,898	78	21,549	84,004	287,900					

	0061 AHC IRELAND-KNOX											
	FW 2040 LARGRATORY CFRY/CFC											
FY 2018 LABORATORY SERVICES Ordering Prime - Prime - Not												
Ordering Product Line	Site	Reliant	Prime - Other	Plus	TFL	Not Enrolled	Total					
Dental	511.6 5	Relialit	Other	Pius	IFL	Elliolleu	TOTAL					
Ancillary	20		1		5	1	27					
Special Programs	22,075	150	4,296	6	14,456	23,076	64,059					
Dermatology	2,024	11	96		111	19	2,261					
IM Subspecialty	1,666	19	178		67	57	1,987					
Mental Health	1,601	28	343		40	119	2,131					
OB/GYN	5,791	64	271		33	190	6,349					
Optometry	101	2	30		20	3	156					
Orthopedics	115	1	8			1	125					
Primary Care	103,271	5,642	13,730	32	5,676	54,507	182,858					
Other	2,489	184	1,676	6	91	7,381	11,827					
TOTAL	139,158	6,101	20,629	44	20,499	85,354	271,785					

⁴²

ACH Ireland – Direct Care Laboratory¹ Services by Ordering Product Line and Enrollment Category

	0290 AHC ROCK ISLAND ARSENAL											
FY 2017 LABORATORY SERVICES												
Ordering	Prime -		Prime -			Not						
Product Line	Site	Reliant	Other	Plus	TFL	Enrolled	Total					
Special Programs	113		9		20	11	153					
Mental Health	2		4				6					
Primary Care	1,903	26	87	1	3	271	2,291					
Other	33		12	2	4	216	267					
TOTAL	2,051	26	112	3	27	498	2,717					

		0290 AHC	ROCK ISLA	ND ARSENA	L						
FY 2018 LABORATORY SERVICES											
Ordering	Prime -		Prime -			Not					
Product Line	Site	Reliant	Other	Plus	TFL	Enrolled	Total				
Special Programs	166		7		26	13	212				
Mental Health	8		2				10				
Primary Care	2,496	17	182	1		299	2,995				
Other	47		24		2	208	281				
TOTAL	2,717	17	215	1	28	520	3,498				

⁴³ FOUO

ACH Ireland – Direct Care Laboratory¹ Services by Ordering Product Line and Enrollment Category

0296 OHC-BLUE GRASS DEPOT											
FY 2017 LABORATORY SERVICES											
Ordering	Prime -		Prime -			Not					
Product Line	Site	Reliant	Other	Plus	TFL	Enrolled	Total				
Special Programs			1			6	7				
Other	7	2	95	2	2	1,120	1,228				
TOTAL	7	2	96	2	2	1,126	1,235				

		0296 OF	HC-BLUE GR	ASS DEPOT							
FY 2018 LABORATORY SERVICES											
Ordering	Prime -		Prime -			Not					
Product Line	Site	Reliant	Other	Plus	TFL	Enrolled	Total				
Special Programs						14	14				
Primary Care						1	1				
Other	10	1	125		9	1,456	1,601				
TOTAL	10	1	125	0	9	1,471	1,616				

ACH Ireland – FY18 Direct Care Top 20 Laboratory Procedures¹ by Number of Services and Cost/Svc

	0061 AHC IF	RELAND-KI	NOX			
	TOP 20 LABORATORY P	ROCEDUR	ES BY VOLU	ME		
Procedure				FY 2018		
Code	Description	# of Svcs	Total RVU	Full Cost	Avg RVU	Cost / Svc
80061	LIPID PANEL	20,138	18,731.82	\$ 599,786	0.93	\$ 29.78
80053	COMPREHENSIVE METABOLIC PANEL	19,044	30,601.45	\$ 979,902	1.61	\$ 51.45
85025	COMPLETE CBC W/AUTO DIFF WBC	17,326	5,544.32	\$ 177,589	0.32	\$ 10.25
86703	ANTIBDY;HIV-1 & HIV-2,SING RES	15,623	984.40	\$ 31,506	0.06	\$ 2.02
83036	HEMOGLOBIN; GLYCOSYLATED (A1C)	13,276	4,386.32	\$ 140,491	0.33	\$ 10.58
84443	ASSAY THYROID STIM HORMONE	12,846	8,712.78	\$ 278,931	0.68	\$ 21.71
81003	URINALYSIS, AUTO, W/O SCOPE	8,634	711.44	\$ 22,766	0.08	\$ 2.64
86706	HEP B SURFACE ANTIBODY	6,918	2,466.18	\$ 78,984	0.36	\$ 11.42
86787	VARICELLA-ZOSTER ANTIBODY	6,723	2,904.45	\$ 93,008	0.43	\$ 13.83
82306	VITAMIN D, 25 HYDROXY	6,718	6,697.67	\$ 214,452	1.00	\$ 31.92
86762	RUBELLA ANTIBODY	6,663	4,770.15	\$ 152,710	0.72	\$ 22.92
86765	RUBEOLA ANTIBODY	6,645	2,876.94	\$ 92,127	0.43	\$ 13.86
86735	MUMPS ANTIBODY	6,639	2,939.70	\$ 94,135	0.44	\$ 14.18
86708	HEPATITIS A ANTIBODY (HAAB)	6,614	2,749.15	\$ 88,038	0.42	\$ 13.31
80320	ALCOHOLS	6,362	4,240.40	\$ 135,756	0.67	\$ 21.34
84153	ASSAY OF PSA, TOTAL	5,762	3,269.18	\$ 104,664	0.57	\$ 18.16
84439	ASSAY OF FREE THYROXINE	5,527	1,693.91	\$ 54,258	0.31	\$ 9.82
85018	BLD CNT; HEMOGLOBIN	4,051	326.22	\$ 10,439	0.08	\$ 2.58
80048	BASIC METABOL PANEL (CA,TOTAL)	4,023	3,948.93	\$ 126,446	0.98	\$ 31.43
82607	VITAMIN B-12	3,910	2,021.85	\$ 64,737	0.52	\$ 16.56

	0061 AHC IRI	ELAND-KN	ОХ			
	TOP 20 LABORATORY PR	OCEDURES	BY COST/S	VC		
Procedure				FY 2018		
Code	Description	# of Svcs	Total RVU	Full Cost	Avg RVU	Cost / Svo
81220	CFTR GENE ANAL; COMMON VARIANTS	10	46.73	\$ 1,496	4.67	\$ 149.63
80307	DRG TEST,ANY NUM;INS CHM,DT SV	1,621	3,199.56	\$ 102,448	1.97	\$ 63.20
80053	COMPREHENSIVE METABOLIC PANEL	19,044	30,601.45	\$ 979,902	1.61	\$ 51.45
83970	ASSAY OF PARATHORMONE	770	1,103.59	\$ 35,337	1.43	\$ 45.89
87800	INF AG,NUC ACID,MULT;DIR PROBE	946	1,335.03	\$ 42,749	1.41	\$ 45.19
87491	CHYLMD TRACH, DNA, AMP PROBE	2,116	2,544.63	\$ 81,474	1.20	\$ 38.50
87591	N.GONORRHOEAE, DNA, AMP PROB	2,116	2,544.63	\$ 81,474	1.20	\$ 38.50
80069	RENAL FUNCTION PANEL	1,185	1,362.30	\$ 43,616	1.15	\$ 36.81
88305	LEV IV-SRG PATH,GROS&MICRO EXM	5	5.45	\$ 175	1.09	\$ 34.90
82306	VITAMIN D, 25 HYDROXY	6,718	6,697.67	\$ 214,452	1.00	\$ 31.92
80048	BASIC METABOL PANEL (CA,TOTAL)	4,023	3,948.93	\$ 126,446	0.98	\$ 31.43
84403	ASSAY OF TOTAL TESTOSTERONE	1,536	1,479.00	\$ 47,358	0.96	\$ 30.83
80061	LIPID PANEL	20,138	18,731.82	\$ 599,786	0.93	\$ 29.78
80076	HEPATIC FUNCTION PANEL	3,200	2,739.22	\$ 87,711	0.86	\$ 27.41
84270	ASSAY OF SEX HORMONE GLOBUL	704	515.62	\$ 16,513	0.73	\$ 23.46
86762	RUBELLA ANTIBODY	6,663	4,770.15	\$ 152,710	0.72	\$ 22.92
84140	ASSAY OF PREGNENOLONE	2	1.42	\$ 45	0.71	\$ 22.73
85060	BLOOD SMEAR INTERPRETATION	2	1.38	\$ 44	0.69	\$ 22.09
84443	ASSAY THYROID STIM HORMONE	12,846	8,712.78	\$ 278,931	0.68	\$ 21.71
83001	GONADOTROPIN (FSH)	717	480.00	\$ 15,367	0.67	\$ 21.43

ACH Ireland – FY18 Direct Care Top 20 Laboratory Procedures¹ by Number of Services and Cost/Svc

	0290 AHC ROCK IS	SLAND ARS	SENAL											
	TOP 20 LABORATORY PROCEDURES BY VOLUME													
Procedure				F١	2018									
Code	Description	# of Svcs	Total RVU	Fu	II Cost	Avg RVU	Cos	st / Svc						
85025	COMPLETE CBC W/AUTO DIFF WBC	1,379	441.28	\$	14,135	0.32	\$	10.25						
87400	INF ANT DET,IMM; INFLU,A/B,EA	660	277.10	\$	8,874	0.42	\$	13.45						
87430	INF ANT DET; STREPTOCOCC,GRP A	507	237.07	\$	7,591	0.47	\$	14.97						
81003	URINALYSIS, AUTO, W/O SCOPE	498	41.12	\$	1,316	0.08	\$	2.64						
82270	BLD,OCCULT,QUAL;FECES,COL NEO	147	17.64	\$	564	0.12	\$	3.84						
85651	RBC SED RATE, NONAUTOMATED	77	9.48	\$	303	0.12	\$	3.94						
84703	CHORIONIC GONADOTROPIN ASSAY	75	20.16	\$	646	0.27	\$	8.61						
85014	BLD CNT; HEMATOCRIT	54	4.45	\$	142	0.08	\$	2.64						
85018	BLD CNT; HEMOGLOBIN	54	4.45	\$	142	0.08	\$	2.64						
87210	SMR,PRI SRC;WET MT,INFECT AGNT	34	5.44	\$	174	0.16	\$	5.12						
86308	HETEROPHILE ANTIBODIES	12	2.22	\$	71	0.19	\$	5.92						
87081	CULT,PRESUMP,PATHOGEN ORGANISM	1	0.05	\$	2	0.05	\$	1.60						

	0290 AHC ROCK IS	SLAND ARS	ENAL					
	TOP 20 LABORATORY PRO	CEDURES	BY COST/S\	/C				
Procedure				F	Y 2018			
Code	Description	# of Svcs	Total RVU	FL	ıll Cost	Avg RVU	Cos	t / Svc
87430	INF ANT DET; STREPTOCOCC,GRP A	507	237.07	\$	7,591	0.47	\$	14.97
87400	INF ANT DET,IMM; INFLU,A/B,EA	660	277.10	\$	8,874	0.42	\$	13.45
85025	COMPLETE CBC W/AUTO DIFF WBC	1,379	441.28	\$	14,135	0.32	\$	10.25
84703	CHORIONIC GONADOTROPIN ASSAY	75	20.16	\$	646	0.27	\$	8.61
86308	HETEROPHILE ANTIBODIES	12	2.22	\$	71	0.19	\$	5.92
87210	SMR,PRI SRC;WET MT,INFECT AGNT	34	5.44	\$	174	0.16	\$	5.12
85651	RBC SED RATE, NONAUTOMATED	77	9.48	\$	303	0.12	\$	3.94
82270	BLD,OCCULT,QUAL;FECES,COL NEO	147	17.64	\$	564	0.12	\$	3.84
81003	URINALYSIS, AUTO, W/O SCOPE	498	41.12	\$	1,316	0.08	\$	2.64
85014	BLD CNT; HEMATOCRIT	54	4.45	\$	142	0.08	\$	2.64
85018	BLD CNT; HEMOGLOBIN	54	4.45	\$	142	0.08	\$	2.64
87081	CULT,PRESUMP,PATHOGEN ORGANISM	1	0.05	\$	2	0.05	\$	1.60

ACH Ireland – FY18 Direct Care Top 20 Laboratory Procedures¹ by Number of Services and Cost/Svc

	0296 OHC-BLUE GRASS DEPOT											
TOP 20 LABORATORY PROCEDURES BY VOLUME												
Procedure FY 2018												
Code	Description	# of Svcs Total RVU Full Cost Avg RVU Cost										
85025	COMPLETE CBC W/AUTO DIFF WBC	719	230.08	\$ 7,370	0.32	\$ 10.25						
82482	ASSAY, RBC CHOLINESTERASE	622	169.94	\$ 5,444	0.27	\$ 8.75						
81003	URINALYSIS, AUTO, W/O SCOPE	275	22.59	\$ 723	0.08	\$ 2.63						

	0296 OHC-BLUE GRASS DEPOT											
TOP 20 LABORATORY PROCEDURES BY COST/SVC												
Procedure	FY 2018											
Code	Description	# of Svcs	Total RVU	Full Cost	Avg RVU	Cost / Svc						
85025	COMPLETE CBC W/AUTO DIFF WBC	719	230.08	\$ 7,370	0.32	\$ 10.25						
82482	ASSAY, RBC CHOLINESTERASE	622	169.94	\$ 5,444	0.27	\$ 8.75						
81003	URINALYSIS, AUTO, W/O SCOPE	275	22.59	\$ 723	0.08	\$ 2.63						

ACH Ireland – Purchased Care Laboratory¹ Services by Product Line² and Enrollment Category

	006	1 AHC IREL	AND-KNOX	PARENT PR	ISM AREA								
	FY 2017 LABORATORY SERVICES												
	Prime -		Prime -			Not							
Product Line	Site	Reliant	Other	Plus	TFL	Enrolled	Total						
Inpatient	1,011		217		1,193	255	2,676						
Anesth	421		59		59	35	574						
Derm	179		117		547	93	936						
ENT	3		5			1	9						
ER	1,334	11	232	1	1,429	516	3,523						
Facility	7,721	10	4,051	1	3,847	7,038	22,668						
IMSub	1,255		172	10	629	342	2,408						
MH	21				3	13	37						
OBGYN	1,846		165		69	675	2,755						
Optom	64		8		203	33	308						
Ortho	16		6		2	5	29						
PC	5,289	18	5,178	4	10,369	8,019	28,877						
Path	5,816	19	1,553		2,511	2,497	12,396						
Rad					2		2						
Surg	5		4			4	13						
SurgSub	919	8	153		786	167	2,033						
Other	2				3	1	6						
None	18,748	84	7,116		2,009	10,375	38,332						
Total	44,650	150	19,036	16	23,661	30,069	117,582						

	006	1 AHC IREL	AND-KNOX	PARENT PR	ISM AREA								
	FY 2018 LABORATORY SERVICES												
	Dulman	FY 2018		DRY SERVICE	:5	81-4							
Product Line	Prime - Site	Reliant	Prime - Other	Plus	TFL	Not Enrolled	Total						
	801	nellant 1	208	Pius	1,290	126							
Inpatient Anesth	492		110		212	48	2,426 862						
					372								
Derm	116		141		3/2	78	707						
ENT	12		53			1	66						
ER	1,203	6	328		1,114	445	3,096						
Facility	9,117	7	9,150		4,335	7,587	30,196						
Home	2						2						
IMSub	1,071		285		1,079	257	2,692						
MH	12		5		7	14	38						
OBGYN	680		152		57	275	1,164						
Optom	30		4		144	28	206						
Ortho	4		4		5	5	18						
PC	8,902	29	7,381	7	9,116	8,634	34,069						
Path	6,272	3	2,313	1	3,760	2,495	14,844						
Rad					17		17						
Surg	3		1		12	15	31						
SurgSub	877	3	243	1	826	172	2,122						
Other	9		16		1	68	94						
None	15,760	170	9,374	16	1,779	8,440	35,539						
Total	45,363	219	29,768	25	24,126	28,688	128,189						

¹Source: M2 TED Non-Institutional Detail (Procedure Code = 8****), includes both Technical and Professional services. Based on "Parent" PRISM. Prime-Site defined based on Enrollment Site Parent.

² Inpatient defined as Service Type = I, otherwise based on standard Product Line (derived from Provider Specialty).

ACH Ireland – FY18 Purchased Care Top 20 Laboratory Procedures¹ by Number of Services and Paid/Svc

	0061 AHC IRELAND-KI	NOX PARENT PR	RISM AREA			
	TOP 20 LABORATORY	PROCEDURES B	Y VOLUME			
			F	Y 2018		
Procedure		Number of	Enhanced	Amount		Paid ² /
Code	Description	Services	Total RVU	Paid ²	Avg RVU	Svc
88305	LEV IV-SRG PATH,GROS&MICRO EXM	8,835	10,450.77	\$ 242,264	1.18	\$ 27.42
85025	COMPLETE CBC W/AUTO DIFF WBC	8,609	2,381.55	\$ 57,463	0.28	\$ 6.67
87804	INFLUENZA ASSAY W/OPTIC	6,229	2,864.42	\$ 83,216	0.46	\$ 13.36
80053	COMPREHENSIVE METABOLIC PANEL	5,494	2,021.96	\$ 62,691	0.37	\$ 11.41
87880	STREP A ASSAY W/OPTIC	4,888	2,247.56	\$ 71,770	0.46	\$ 14.68
80061	LIPID PANEL	4,229	2,208.44	\$ 55,727	0.52	\$ 13.18
81003	URINALYSIS, AUTO, W/O SCOPE	3,542	292.45	\$ 6,290	0.08	\$ 1.78
82947	GLUCOSE; QUANTITATIVE, BLOOD	3,186	429.25	\$ 9,618	0.13	\$ 3.02
80305	DRG TEST,ANY NUM;DIR OPT,DT SV	3,062	1,171.24	\$ 25,619	0.38	\$ 8.37
84443	ASSAY THYROID STIM HORMONE	3,027	1,795.74	\$ 56,552	0.59	\$ 18.68
83036	HEMOGLOBIN; GLYCOSYLATED (A1C)	2,741	925.76	\$ 21,916	0.34	\$ 8.00
86003	ALLERG SPEC IGE;QUANT/SEMI,EA	2,518	464.50	\$ 15,219	0.18	\$ 6.04
81001	URINALYSIS, AUTO W/SCOPE	2,454	276.00	\$ 6,454	0.11	\$ 2.63
84439	ASSAY OF FREE THYROXINE	2,164	684.86	\$ 22,602	0.32	\$ 10.44
82306	VITAMIN D, 25 HYDROXY	1,746	1,823.35	\$ 55,524	1.04	\$ 31.80
81002	URINALYSIS NONAUTO W/O SCOPE	1,673	167.20	\$ 3,911	0.10	\$ 2.34
85610	PROTHROMBIN TIME	1,211	163.19	\$ 2,601	0.13	\$ 2.15
87070	CULT,BACT;SOURC EXC URIN/BLD	1,180	362.94	\$ 13,537	0.31	\$ 11.47
82607	VITAMIN B-12	1,169	622.64	\$ 18,573	0.53	\$ 15.89
83540	ASSAY OF IRON	1,149	260.22	\$ 8,120	0.23	\$ 7.07

	0061 AHC IRELAND-KN	OX PARENT F	RISM AREA			
	TOP 20 LABORATORY PI	ROCEDURES	BY PAID/SV	С		
				FY 2018		
Procedure		Number of	Enhanced	Amount		
Code	Description	Services	Total RVU	Paid ²	Avg RVU	Paid ² / Svc
81416	EXOME;SEQ ANAL,EA COMPARAT EXO	4	199.98	\$ 18,080	50.00	\$ 4,520.00
81415	EXOME; SEQUENCE ANALYSIS	2	99.99	\$ 8,688	50.00	\$ 4,344.08
81229	CYTO CON MICROAR ANAL;COPY&SNP	7	193.32	\$ 29,189	27.62	\$ 4,169.85
81519	ONC(BRST),MRNA,RT-PCR,21 GENES	5	495.91	\$ 20,476	99.18	\$ 4,095.15
81201	APC GENE ANAL;FULL GENE SEQ	1	0.00	\$ 1,695	0.00	\$ 1,695.00
81211	BRCA1,2 GEN ANAL;FUL,COM,BRCA1	28	1,841.88	\$ 47,037	65.78	\$ 1,679.88
81479	UNLISTED MOLECULAR PATH PROC	33	0.00	\$ 43,740	0.00	\$ 1,325.45
81220	CFTR GENE ANAL; COMMON VARIANTS	27	92.76	\$ 34,782	3.44	\$ 1,288.22
81490	AUTOIMM,ANAL,12 BIOMARK,IMMUNO	2	46.70	\$ 2,222	23.35	\$ 1,110.76
81406	MOLECULAR PATHOLOGY PROC,LEV 7	22	172.92	\$ 22,422	7.86	\$ 1,019.16
81405	MOLECULAR PATHOLOGY PROC,LEV 6	7	58.59	\$ 6,520	8.37	\$ 931.42
81408	MOLECULAR PATHOLOGY PROC, LV 9	6	333.36	\$ 5,413	55.56	\$ 902.20
81404	MOLECULAR PATHOLOGY PROC,LEV 5	9	68.67	\$ 5,953	7.63	\$ 661.39
81203	APC GENE ANAL;DUPLI/DEL VARIAN	1	0.00	\$ 650	0.00	\$ 650.24
81528	ONC(COLOREC),QUANT,10 DNA MARK	53	750.26	\$ 31,895	14.16	\$ 601.79
81420	FET CHR ANEUP GEN SEQ,13,18,21	8	175.04	\$ 4,701	21.88	\$ 587.57
81321	PTEN GENE ANAL;FULL SEQ ANAL	2	33.34	\$ 1,127	16.67	\$ 563.45
87633	INF AGNT DET,NA;RESP,12-25 TAR	21	309.93	\$ 11,819	14.76	\$ 562.83
87507	INF AGNT,DNA/RNA;GI,12-25 TARG	58	843.58	\$ 31,932	14.54	\$ 550.55
81162	BRCA1,BRCA2 GEN ANAL;FULL&DUP	2	125.16	\$ 1,068	62.58	\$ 533.93

¹ Source: M2 TED Non-Institutional Detail (Procedure Code = 8****), includes both Technical and Professional services. Based on "Parent" PRISM.

² Purchased Care includes 13% increase for overhead burdening.

Staffing



ACH Ireland – Staffing¹ All MEPRS Codes, No Limitation on Skill Type

Assigned FTEs

Tmt Parent	Tmt				2017					2018		
DMIS ID	DMIS ID	Tmt DMIS ID Name	CIV	CON	MIL	ОТН	TOTAL	CIV	CON	MIL	ОТН	TOTAL
0061	0061	AHC IRELAND-KNOX	610.1		218.2		828.3	510.9		168.5		679.4
	0290	AHC ROCK ISLAND ARSENAL	24.4		3.6		28.0	24.5		3.9		28.4
	0296	OHC-BLUE GRASS DEPOT	15.3		1.0		16.3	15.2		1.5		16.7
	1544	OHC-MCCOY	3.0				3.0	2.4				2.4
	1545	OHC-TACOM	4.8				4.8	4.9				4.9
	1951	USADC JORDAN-KNOX	22.9		20.3		43.1	27.9		19.7		47.6
	7198	NELSON MEDICAL CLINIC-KNOX			0.2		0.2					0.0
	7318	USADC IRELAND ACH-KNOX	4.1		5.5		9.6	4.0		6.7	·	10.7
0061 T	0061 Total		684.6	0.0	248.7	0.0	933.3	589.8	0.0	200.3	0.0	790.1

Available FTEs

Tmt Parent	Tmt				2017					2018		
DMIS ID	DMIS ID	Tmt DMIS ID Name	CIV	CON	MIL	ОТН	TOTAL	CIV	CON	MIL	отн	TOTAL
0061	0061	AHC IRELAND-KNOX	514.7	63.6	230.9	0.7	809.9	432.2	63.4	177.4	0.7	673.7
	0290	AHC ROCK ISLAND ARSENAL	19.2		3.2		22.4	19.4		3.7		23.1
	0296	OHC-BLUE GRASS DEPOT	10.0		0.8		10.8	9.6		1.4		11.0
	1544	OHC-MCCOY	2.2				2.2	1.7				1.7
	1545	OHC-TACOM	1.8				1.8	1.0	0.1			1.1
	1951	USADC JORDAN-KNOX	19.5	3.1	16.2		38.7	22.6	3.9	15.6		42.1
	7198	NELSON MEDICAL CLINIC-KNOX			30.7		30.7	0.4	0.1	11.6		12.1
	7318	USADC IRELAND ACH-KNOX	2.6	0.6	2.9		6.0	2.1	0.8	1.9		4.9
0061 T	0061 Total		570.0	67.2	284.7	0.7	922.6	489.2	68.3	211.6	0.7	769.7

ACH Ireland – Staffing (<u>Available</u> FTEs)¹ MEPRS B

	006	1 AHC	IREL	AND-I	KNOX						
Skill				2017	,				2018	,	
Туре	Skill Type and Suffix Desc	CIV	CON	MIL		TOTAL	CIV	CON	MIL		TOTAL
1D	DENTIST	CIV	COIV	IVIIL	OIII	0.0	CIV	CON	0.0	OIII	0.0
1F	FELLOW-MEDICAL			0.1		0.1			0.0		0.0
	PHYSICIAN	12.6	0.6			18.6	7.2	0.4	6.3		13.9
2A	NURSE ANESTHETIST	12.0	0.0	5.5		0.0	0.6	0	0.0		0.6
2C	COMMUNITY HEALTH NURSE (CRED	0.0		0.1		0.1	0.0		0.1		0.1
2H	OCC HEALTH NURSE (CRED)					0.0	0.2				0.2
2M	NURSE MIDWIFE	0.9				0.9	0.6				0.6
2N	NURSE PRACTITIONER	7.2	0.5	3.3		10.9	6.0	1.2	2.5		9.7
2P	PHYSICIAN ASSISTANT	2.4	0.0	1.1		3.5	1.4		1.0		2.4
2W	STUDENT-NON GME/GDE			0.0		0.0			0.0		0.0
2Z	ALL OTHERS IN SKILL TYPE 2	25.3	0.7	4.4	0.6	31.0	21.1	0.4	2.8	0.5	24.9
3C	COMMUNITY HLTH NURSE(NON-CRE					0.0			0.0		0.0
3E	NURSE CASE MANAGER	2.4	0.1			2.5	0.6				0.6
3R	REGISTERED NURSE	27.9	0.1	4.2		32.3	15.7	1.4	1.3		18.4
3W	STUDENT-NON GME/GDE					0.0					0.0
4A	NURSING ASSISTANT	12.1		0.1		12.2	7.2	0.3			7.5
4L	LPN/LVN	36.9	2.5	0.7		40.1	31.4	3.7	0.7		35.7
4W	STUDENT-NON GME/GDE			0.3		0.3			0.3		0.3
4Z	ALL OTHERS IN SKILL TYPE 4	12.4		34.5		46.9	9.4	0.0	30.1		39.5
5A	ADMINISTRATORS	0.9		0.0		0.9	0.1	0.0			0.1
5C	CLERICAL	3.1		0.3		3.4	1.1		0.9		2.0
5L	LOGISTICS					0.0	0.1				0.1
5M	MEDICAL RECORD AUDITOR/CODER	0.0	0.2			0.2	0.1	0.3			0.3
5Z	ALL OTHERS IN SKILL TYPE 5	19.4		1.1		20.5	17.1		0.1		17.3
	Grand Total	163.4	4.8	55.6	0.6	224.3	119.9	7.7	46.1	0.5	174.2

	0290 AHC ROCK ISLAND ARSENAL												
Skill				201	7					201	8		
Type	Skill Type and Suffix Desc	CIV	CON	MIL	ОТН	TOTAL		CIV	CON	MIL	ОТН	TOTAL	
1P	PHYSICIAN	1.8		0.0		1.8		2.3		0.0		2.3	
2H	OCC HEALTH NURSE (CRED)	0.0				0.0						0.0	
2N	NURSE PRACTITIONER	1.4		0.2		1.6		1.4		0.2		1.6	
2P	PHYSICIAN ASSISTANT					0.0						0.0	
2Z	ALL OTHERS IN SKILL TYPE 2	0.9		0.0		0.9		0.9		0.0		0.9	
3R	REGISTERED NURSE	1.5		0.7		2.2		1.7		0.7		2.4	
4A	NURSING ASSISTANT	1.0				1.0		0.2				0.2	
4L	LPN/LVN	2.4				2.4		1.9				1.9	
4Z	ALL OTHERS IN SKILL TYPE 4	0.4		1.1		1.5		0.9		1.9		2.8	
5C	CLERICAL	0.1				0.1		0.0				0.0	
5M	MEDICAL RECORD AUDITOR/CODER					0.0						0.0	
5Z	ALL OTHERS IN SKILL TYPE 5	1.0				1.0		1.3				1.3	
	Grand Total	10.4	0.0	2.1	0.0	12.5		10.5	0.0	2.8	0.0	13.3	

ACH Ireland – Staffing (<u>Available</u> FTEs)¹ MEPRS B

	029	6 ОН	C-BL	JE G	RASS	DEPO1						
Skill				201	7					201	8	
Туре	Skill Type and Suffix Desc	CIV CON MIL OTH TOTAL						CIV	CON	MIL	отн	TOTAL
1P	PHYSICIAN	0.7				0.7		0.2				0.2
2N	NURSE PRACTITIONER	0.2				0.2		0.1				0.1
3R	REGISTERED NURSE	1.2				1.2		1.5				1.5
4A	NURSING ASSISTANT	1.6				1.6		0.3				0.3
4Z	ALL OTHERS IN SKILL TYPE 4	0.0		0.8		0.8		0.5		1.4		1.9
5A	ADMINISTRATORS	0.7				0.7		0.9				0.9
5Z	ALL OTHERS IN SKILL TYPE 5	1.1				1.1		1.7				1.7
	Grand Total	5.6	0.0	0.8	0.0	6.4		5.2	0.0	1.4	0.0	6.6

	1545 OHC-TACOM											
Skill				201	7					201	8	
Туре	Skill Type and Suffix Desc	CIV	CON	MIL		TOTAL		CIV	CON	MIL		TOTAL
2H	OCC HEALTH NURSE (CRED)	0.6				0.6		0.6				0.6
3R	REGISTERED NURSE	0.0				0.0						0.0
4A	NURSING ASSISTANT	0.0				0.0						0.0
4L	LPN/LVN	0.0				0.0		0.1	0.1			0.2
4Z	ALL OTHERS IN SKILL TYPE 4	0.4				0.4		0.3				0.3
5A	ADMINISTRATORS	0.0				0.0		0.0				0.0
5Z	ALL OTHERS IN SKILL TYPE 5	0.0										0.0
	Grand Total	1.1	0.0	0.0	0.0	1.1		1.0	0.1	0.0	0.0	1.1

		1	1544 C	HC-I	MCCO	Υ					
Skill				201	7				201	8	
Туре	Skill Type and Suffix Desc	CIV	CON	MIL	ОТН	TOTAL	CIV	CON	MIL	ОТН	TOTAL
2N	NURSE PRACTITIONER	0.5				0.5	0.8				0.8
3R	REGISTERED NURSE	0.8				0.8	0.4				0.4
4A	NURSING ASSISTANT	0.8				0.8	0.6				0.6
	Grand Total	2.2	0.0	0.0	0.0	2.2	1.7	0.0	0.0	0.0	1.7

	7198 N	IELS	ON MI	EDICA	AL CL	INIC-KN	ЮХ					
Skill				201	7					201	8	
Туре	Skill Type and Suffix Desc	CIV	CON	MIL	ОТН	TOTAL		CIV	CON	MIL	ОТН	TOTAL
1P	PHYSICIAN			3.6		3.6		0.0		1.2		1.2
2N	NURSE PRACTITIONER			2.4		2.4				0.8		0.8
2P	PHYSICIAN ASSISTANT			0.1		0.1		0.0		0.6		0.7
2W	STUDENT-NON GME/GDE			0.0		0.0						0.0
2Z	ALL OTHERS IN SKILL TYPE 2			0.4		0.4				0.6		0.6
3R	REGISTERED NURSE			3.2		3.2		0.1	0.1	0.9		1.0
4A	NURSING ASSISTANT			0.8		0.8		0.2				0.2
4L	LPN/LVN			4.4		4.4		0.1		1.0		1.1
4W	STUDENT-NON GME/GDE			0.6		0.6				0.2		0.2
4Z	ALL OTHERS IN SKILL TYPE 4			12.8		12.8				5.0		5.0
5A	ADMINISTRATORS			0.9		0.9						0.0
5C	CLERICAL			1.6		1.6				1.3		1.3
	Grand Total	0.0	0.0	30.7	0.0	30.7		0.4	0.1	11.6	0.0	12.1

ACH Ireland – Staffing (<u>Available</u> FTEs)¹ All MEPRS

	00	61 AH	· IDEI	AND	ZNOV	,					
	- 00	от Ап	> IKEL	-AND-I	NINON						
Skill				2017					2018		
Туре	Skill Type and Suffix Desc	CIV	CON	MIL	ОТН	TOTAL	CIV	CON	MIL	ОТН	TOTAL
1D	DENTIST	0.0		1.5		1.5			0.9		0.9
1F	FELLOW-MEDICAL			0.1		0.1					0.0
1P	PHYSICIAN	23.7	0.7	11.9		36.3	15.5	0.6	11.1		27.2
2A	NURSE ANESTHETIST	1.3		2.3		3.6	0.7		0.5		1.3
2C	COMMUNITY HEALTH NURSE (CRED	0.9		3.1		3.9	0.9		2.3		3.1
2H	OCC HEALTH NURSE (CRED)	0.9				0.9	1.1				1.1
2M	NURSE MIDWIFE	1.3				1.3	0.8				0.8
2N	NURSE PRACTITIONER	9.5	0.5	5.6		15.6	7.8	1.3	4.2		13.3
2P	PHYSICIAN ASSISTANT	6.4	0.2	3.1		9.6	6.1		1.7		7.8
2W	STUDENT-NON GME/GDE			0.1		0.1			0.0		0.0
2Z	ALL OTHERS IN SKILL TYPE 2	59.0	1.3	16.0	0.7	77.0	52.7	1.0	14.1	0.7	68.5
3C	COMMUNITY HLTH NURSE(NON-CRE					0.0			0.3		0.3
3E	NURSE CASE MANAGER	4.8	0.1			4.9	2.6				2.6
3R	REGISTERED NURSE	41.3	0.2	11.9		53.4	25.1	1.5	5.6		32.2
3W	STUDENT-NON GME/GDE			0.4		0.4					0.0
3Z	ALL OTHERS IN SKILL TYPE 3			0.0		0.0					0.0
4A	NURSING ASSISTANT	35.8	0.9	0.3		37.0	28.1	0.4			28.5
4L	LPN/LVN	42.7	2.6	3.6		48.9	37.6	3.8	1.3		42.7
4W	STUDENT-NON GME/GDE			4.8		4.8			0.6		0.6
4Z	ALL OTHERS IN SKILL TYPE 4	63.1	0.2	112.1		175.3	52.4	1.8	95.4		149.6
5A	ADMINISTRATORS	45.0		22.0		67.0	42.1	0.1	15.3		57.5
5C	CLERICAL	36.1		8.8		44.9	29.9		6.0		35.9
5L	LOGISTICS	15.1	0.1	15.0	l	30.2	12.2		13.9		26.1
5M	MEDICAL RECORD AUDITOR/CODER	20.0	9.0			29.0	18.0	8.0			26.1
5Z	ALL OTHERS IN SKILL TYPE 5	108.0		8.5		164.3	98.7	44.9	4.1		147.7
	Grand Total	514.7	63.6	230.9	0.7	809.9	432.2	63.4	177.4	0.7	673.7

	0290 AHC ROCK ISLAND ARSENAL												
Skill				201	7					201	8		
Type	Skill Type and Suffix Desc	CIV	CON	MIL	отн	TOTAL		CIV	CON	MIL	ОТН	TOTAL	
1P	PHYSICIAN	1.8		0.0		1.8		2.3		0.0		2.3	
2H	OCC HEALTH NURSE (CRED)	0.0				0.0		0.0				0.0	
2N	NURSE PRACTITIONER	1.4		0.2		1.6		1.4		0.2		1.6	
2P	PHYSICIAN ASSISTANT					0.0						0.0	
2Z	ALL OTHERS IN SKILL TYPE 2	2.5		0.0		2.5		2.6		0.0		2.7	
3R	REGISTERED NURSE	1.5		0.7		2.2		1.7		0.7		2.4	
4A	NURSING ASSISTANT	1.5				1.5		0.8				0.8	
4L	LPN/LVN	2.4				2.4		1.9				1.9	
4Z	ALL OTHERS IN SKILL TYPE 4	1.9		2.2		4.1		3.0		2.8		5.8	
5C	CLERICAL	0.9				0.9		0.9				0.9	
5M	MEDICAL RECORD AUDITOR/CODER	0.5				0.5						0.0	
5Z	ALL OTHERS IN SKILL TYPE 5	4.8				4.8		4.9				4.9	
	Grand Total	19.2	0.0	3.2	0.0	22.4		19.4	0.0	3.7	0.0	23.1	

ACH Ireland – Staffing (<u>Available</u> FTEs)¹ All MEPRS

	029	6 OH	C-BLU	JE GI	RASS	DEPOT					
61.11				204	_				204		
Skill				201					201	_	
Type	Skill Type and Suffix Desc	CIV	CON	MIL	OTH	TOTAL	CIV	CON	MIL	OTH	TOTAL
1P	PHYSICIAN	0.7				0.7	0.2				0.2
2N	NURSE PRACTITIONER	0.3				0.3	0.3				0.3
3R	REGISTERED NURSE	1.3				1.3	1.7				1.7
4A	NURSING ASSISTANT	3.1				3.1	0.6				0.6
4Z	ALL OTHERS IN SKILL TYPE 4	1.6		0.8		2.4	2.8		1.4		4.1
5A	ADMINISTRATORS	0.7				0.7	0.9				0.9
5Z	ALL OTHERS IN SKILL TYPE 5	2.2				2.2	3.2				3.2
	Grand Total	10.0	0.0	0.8	0.0	10.8	9.6	0.0	1.4	0.0	11.0

		1	545 O	НС-Т	ACON	Λ						
Skill				201	7					201	8	
Туре	Skill Type and Suffix Desc	CIV CON MIL OTH TOTAL CIV CON N								MIL	ОТН	TOTAL
2H	OCC HEALTH NURSE (CRED)	0.6				0.6		0.6				0.6
3R	REGISTERED NURSE	0.0				0.0						0.0
4A	NURSING ASSISTANT	0.0				0.0						0.0
4L	LPN/LVN	0.0				0.0		0.1	0.1			0.2
4Z	ALL OTHERS IN SKILL TYPE 4	0.4				0.4		0.3				0.3
5A	ADMINISTRATORS	0.0				0.0		0.0				0.0
5Z	ALL OTHERS IN SKILL TYPE 5	0.7				0.7		0.0				0.0
	Grand Total	1.8	0.0	0.0	0.0	1.8		1.0	0.1	0.0	0.0	1.1

		,	1544 C	HC-I	иссо	Υ					
Skill				201	7				201	8	
Туре	Skill Type and Suffix Desc	CIV	CON	MIL	ОТН	TOTAL	CIV	CON	MIL	ОТН	TOTAL
2N	NURSE PRACTITIONER	0.5				0.5	0.8				0.8
3R	REGISTERED NURSE	0.8				0.8	0.4				0.4
4A	NURSING ASSISTANT	0.8				0.8	0.6				0.6
	Grand Total	2.2	0.0	0.0	0.0	2.2	1.7	0.0	0.0	0.0	1.7

	1	951 U	SADO	JOR	DAN-	KNOX					
Skill				201	7				201	8	
Туре	Skill Type and Suffix Desc	CIV	CON	MIL	ОТН	TOTAL	CIV	CON	MIL	ОТН	TOTAL
1D	DENTIST	0.6		8.2		8.8	0.9		5.9		6.8
1P	PHYSICIAN					0.0			0.0		0.0
1U	RESIDENT-DENTAL					0.0					0.0
2P	PHYSICIAN ASSISTANT	0.0				0.0					0.0
2Z	ALL OTHERS IN SKILL TYPE 2					0.0	0.0		0.2		0.2
3R	REGISTERED NURSE			0.0		0.0					0.0
4A	NURSING ASSISTANT					0.0	0.0				0.0
4Z	ALL OTHERS IN SKILL TYPE 4	12.7	3.1	7.2		23.0	13.6	3.9	8.9		26.4
5A	ADMINISTRATORS	0.8				0.8	0.8		0.0		0.8
5C	CLERICAL	3.8	0.0			3.9	3.9				3.9
5L	LOGISTICS			0.8		0.8	0.6		0.6		1.2
5Z	ALL OTHERS IN SKILL TYPE 5	1.5				1.5	2.9				2.9
	Grand Total	19.5	3.1	16.2	0.0	38.7	22.6	3.9	15.6	0.0	42.1

ACH Ireland – Staffing (<u>Available</u> FTEs)¹ All MEPRS

	7198 N	IELS	ON MI	EDICA	L CL	INIC-KN	ЮХ					
Skill				201	7					201	8	
Туре	Skill Type and Suffix Desc	CIV	CON	MIL	ОТН	TOTAL		CIV	CON	MIL	ОТН	TOTAL
1P	PHYSICIAN			3.6		3.6		0.0		1.2		1.2
2N	NURSE PRACTITIONER			2.4		2.4				0.8		0.8
2P	PHYSICIAN ASSISTANT			0.1		0.1		0.0		0.6		0.7
2W	STUDENT-NON GME/GDE			0.0		0.0						0.0
2Z	ALL OTHERS IN SKILL TYPE 2			0.4		0.4				0.6		0.6
3R	REGISTERED NURSE			3.2		3.2		0.1	0.1	0.9		1.0
4A	NURSING ASSISTANT			0.8		0.8		0.2				0.2
4L	LPN/LVN			4.4		4.4		0.1		1.0		1.1
4W	STUDENT-NON GME/GDE			0.6		0.6				0.2		0.2
4Z	ALL OTHERS IN SKILL TYPE 4		,	12.8		12.8				5.0		5.0
5A	ADMINISTRATORS			0.9		0.9						0.0
5C	CLERICAL			1.6		1.6				1.3		1.3
	Grand Total	0.0	0.0	30.7	0.0	30.7		0.4	0.1	11.6	0.0	12.1

	7318	USA	DC IR	ELAN	ND AC	H-KNO	Χ						
Skill				201	7					201	8		
Туре	Skill Type and Suffix Desc	CIV CON MIL OTH TOTAL CIV CON MIL OTH TOTAL											
1D	DENTIST			1.2		1.2				1.0		1.0	
4Z	ALL OTHERS IN SKILL TYPE 4	1.9	0.6	1.6		4.1		1.4	0.8	0.9		3.1	
5Z	ALL OTHERS IN SKILL TYPE 5	0.7				0.7		0.7				0.7	
	Grand Total	2.6	0.6	2.9	0.0	6.0		2.1	0.8	1.9	0.0	4.9	

ACH Ireland – Skill Type 1P (Physician) by DoD Occupation Code¹ (<u>Available</u> FTEs)

	0061 AHC IRELAND-	KNOX									
					_					_	
				201					201		
	DoD Occ Code	CIV	CON		ОТН	TOTAL	CIV	CON		ОТН	TOTAL
	AVIATION/AEROSPACE MEDICINE, RESIDENCY TRAINED AER			0.0		0.0			0.2		0.2
	ALLERGY/IMMUNOLOGY			0.5		0.5			0.5		0.5
	EMERGENCY MEDICINE	1.8		0.0		1.8	0.3		0.2		0.5
	EXECUTIVE MEDICINE					0.0			0.0		0.0
	DERMATOLOGY			0.7		0.7			0.6		0.6
260109	GENERAL MEDICINE	1.3		0.0		1.3					0.0
260111	FAMILY PRACTICE	3.2		2.1		5.3	2.9		1.9		4.8
260113	NEUROLOGY		0.6			0.6		0.4			0.4
260115	OBSTETRICS/GYNECOLOGY	0.8		0.1		0.9	0.2				0.2
260116	OCCUPATIONAL MEDICINE			0.1		0.1	0.2				0.2
260118	PEDIATRICS, SUBSPECIALTIES			0.1		0.1			0.3		0.3
260121	PEDIATRICS, GENERAL	1.8		0.4		2.2	0.9		0.9		1.7
260125	PSYCHIATRY	1.9		0.2		2.1	1.9				1.9
260127	RADIOLOGY, DIAGNOSTIC			0.0		0.0					0.0
260132	ORTHOPEDIC SURGERY	0.6				0.6	0.1				0.1
260140	PULMONARY DISEASE			0.0		0.0					0.0
260141	GASTROENTEROLOGY					0.0			0.2		0.2
260142	CARDIOLOGY			0.0		0.0			0.0		0.0
260143	NEPHROLOGY			0.0		0.0					0.0
260145	ENDOCRINOLOGY			0.1		0.1					0.0
260147	CRITICAL CARE/TRAUMA, MEDICINE	0.6				0.6	0.1				0.1
260148	INTERNAL MEDICINE	0.6		1.0		1.7	0.7		1.5		2.2
260149	INFECTIOUS DISEASE					0.0			0.1		0.1
	TOTAL	12.6	0.6	5.5	0.0	18.6	7.2	0.4	6.3	0.0	13.9

MEPRS B Only

ACH Ireland – Skill Type 1P (Physician) by DoD Occupation Code¹ (<u>Available</u> FTEs)

	0290 AHC ROCK ISLAND ARSENAL													
				201	7					201	8			
	DoD Occ Code	CIV	CON	MIL	ОТН	TOTAL	(ΊV	CON	MIL	OTH	TOTAL		
260101	AVIATION/AEROSPACE MEDICINE, RESIDENCY TRAINED AER			0.0		0.0				0.0		0.0		
260109	GENERAL MEDICINE	0.8				0.8		1.4				1.4		
260111	FAMILY PRACTICE			0.0		0.0						0.0		
260116	OCCUPATIONAL MEDICINE	0.9				0.9		0.9				0.9		
260121	PEDIATRICS, GENERAL					0.0						0.0		
260123	PREVENTIVE MEDICINE			0.0		0.0				0.0		0.0		
260147	CRITICAL CARE/TRAUMA, MEDICINE					0.0						0.0		
	TOTAL	1.8	0.0	0.0	0.0	1.8		2.3	0.0	0.0	0.0	2.3		

	0296 OH	C-BL	UE GR	ASS E	EPOT							
				201	7					201	8	
	DoD Occ Code	CODE COV CON MIL OTH TOTAL CIV CON MIL OTH									ОТН	TOTAL
260109	GENERAL MEDICINE	0.3				0.3		0.1				0.1
260116	OCCUPATIONAL MEDICINE	0.4				0.4		0.0				0.0
260147	CRITICAL CARE/TRAUMA, MEDICINE					0.0		0.0				0.0
260148	INTERNAL MEDICINE	0.0				0.0						0.0
	TOTAL	0.7	0.0	0.0	0.0	0.7		0.2	0.0	0.0	0.0	0.2

MEPRS B Only

	7198 NELSON MEDICAL CI	LINIC	-KNO	(
				201	7				201	8	
	DoD Occ Code	CIV	CON	MIL	отн	TOTAL	CIV	CON	MIL	ОТН	TOTAL
260101	AVIATION/AEROSPACE MEDICINE, RESIDENCY TRAINED AER					0.0			0.0		0.0
260103	EMERGENCY MEDICINE			0.4		0.4			0.2		0.2
260107	DERMATOLOGY			0.3		0.3					0.0
260111	FAMILY PRACTICE			1.0		1.0	0.0		0.0		0.1
260115	OBSTETRICS/GYNECOLOGY					0.0			0.3		0.3
260118	PEDIATRICS, SUBSPECIALTIES			0.6		0.6			0.1		0.1
260121	PEDIATRICS, GENERAL			0.1		0.1					0.0
260127	RADIOLOGY, DIAGNOSTIC					0.0			0.1		0.1
260140	PULMONARY DISEASE			0.3		0.3					0.0
260142	CARDIOLOGY			0.3		0.3			0.2		0.2
260144	HEMATOLOGY AND ONCOLOGY			0.3		0.3					0.0
260148	INTERNAL MEDICINE			0.3		0.3			0.2		0.2
260149	INFECTIOUS DISEASE			0.0		0.0					0.0
	TOTAL	0.0	0.0	3.6	0.0	3.6	0.0	0.0	1.2	0.0	1.2

⁵⁸

Eligible Population and Enrollment



ACH Ireland – Eligibles and Enrollees¹ by PRISM and Enrollment Site (Child)

					Eligibles			F	Prime a	nd Plus E	nrolled	t
PRIS	6M (for Elig) / Enrollment Site (for Enr)	FY	ADFM	RET	OTHER ²	AD	TOTAL	ADFM	RET	OTHER ²	AD	TOTAL
0061	AHC IRELAND-KNOX	2014	11,663	7,693	13,674	9,824	42,854	9,931	4,352	6,704	5,886	26,873
0061	AHC IRELAND-KNOX	2015	8,673	7,815	13,729	6,554	36,770	7,284	4,491	6,885	4,848	23,507
0061	AHC IRELAND-KNOX	2016	7,727	7,820	13,606	5,875	35,028	6,529	4,562	6,832	4,216	22,140
0061	AHC IRELAND-KNOX	2017	7,559	7,818	13,511	5,652	34,539	6,271	4,417	6,550	4,034	21,272
0061	AHC IRELAND-KNOX	2018	7,903	7,755	14,129	6,440	36,227	6,550	3,860	5,629	4,285	20,324
0290	AHC ROCK ISLAND ARSENAL	2014	1,427	1,717	2,856	664	6,664	814	198	257	621	1,890
0290	AHC ROCK ISLAND ARSENAL	2015	1,335	1,749	3,026	605	6,715	893	278	412	598	2,180
0290	AHC ROCK ISLAND ARSENAL	2016	1,295	1,794	2,989	590	6,668	843	341	525	592	2,301
0290	AHC ROCK ISLAND ARSENAL	2017	1,265	1,822	3,095	585	6,767	735	349	527	559	2,170
0290	AHC ROCK ISLAND ARSENAL	2018	1,221	1,836	3,026	647	6,730	762	383	604	537	2,286
7198	NELSON MEDICAL CLINIC-KNOX	2014						0	0	0	4,075	4,076

¹ Source: Eligibles = M2 DEERS Person Detail; Enrollees = M2 TRICARE Relationship Detail. Eligibles based on PRISM Area ID. Enrollees based on Enrollment Site and ACV Group = Prime or Plus.

² Includes FM of Retired, Survivors, Other, Unknown, Inactive Guard/Reserve, FM of Inactive Guard/Reserve

ACH Ireland – Eligibles¹ by PRISM Area ID

				0061 A	HC IRELAN	ND-KNOX									
				Gend	er by Age	Group									
Gender	FY	0-4	5-14	15-17	18-24	25-34	35-44	45-64	65+	Total					
	2014	1,352	2,767	862	2,341	2,368	2,328	4,839	2,993	19,850					
	2015	966	2,429	828	1,801	1,744	2,128	4,807	3,035	17,737					
Female	2016	862	2,246	770	1,679	1,589	2,001	4,759	3,064	16,969					
	2017	835	2,224	756	1,620	1,512	1,968	4,710	3,120	16,745					
	2018	855	2,300	739	1,771	1,673	2,059	4,714	3,217	17,327					
	2014	1,478	2,881	940	3,626	3,350	2,931	5,416	2,380	23,004					
	2015	1,031	2,481	880	2,527	2,186	2,326	5,132	2,470	19,033					
Male	2016	896	2,348	847	2,427	1,954	2,090	4,977	2,519	18,059					
	2017	894	2,309	822	2,369	1,776	2,071	4,960	2,592	17,794					
	2018	926	2,384	818	2,696	2,091	2,262	5,065	2,659	18,900					
	2014	2,831	5,648	1,803	5,967	5,718	5,260	10,255	5,373	42,854					
	2015	1,996	4,909	1,709	4,329	3,930	4,454	9,939	5,504	36,770					
Total	2016	1,757	4,594	1,617	4,107	3,543	4,091	9,736	5,582	35,028					
	2017	1,730	4,533	1,578	3,989	3,288	4,039	9,670	5,711	34,539					
	2018	1,781	4,684	1,557	4,467	3,764	4,320	9,779	5,875	36,227					

0061 AHC IRELAND-KNOX									
Gender by Ben Cat Common									
Gender	FY	ADFM	RET	OTHER	THER AD				
	2014	7,421	517	10,405	1,507	19,850			
	2015	5,454	561	10,466	1,256	17,737			
Female	2016	4,803	577	10,349	1,241	16,969			
	2017	4,695	606	10,216	1,229	16,745			
	2018	4,906	592	10,348	1,481	17,327			
	2014	4,242	7,176	3,269	8,317	23,004			
	2015	3,219	7,253	3,263	5,298	19,033			
Male	2016	2,924	7,243	3,258	4,634	18,059			
	2017	2,864	7,212	3,295	4,423	17,794			
	2018	2,998	7,163	3,781	4,958	18,900			
Total	2014	11,663	7,693	13,674	9,824	42,854			
	2015	8,673	7,815	13,729	6,554	36,770			
	2016	7,727	7,820	13,606	5,875	35,028			
	2017	7,559	7,818	13,511	5,652	34,539			
	2018	7,903	7,755	14,129	6,440	36,226			

ACH Ireland – Eligibles¹ by PRISM Area ID

0290 AHC ROCK ISLAND ARSENAL										
Gender by Age Group										
Gender	FY	0-4	5-14	15-17	18-24	25-34	35-44	45-64	65+	Total
	2014	179	402	137	270	320	369	909	680	3,266
	2015	180	415	123	258	327	380	918	697	3,298
Female	2016	179	432	133	222	324	373	931	708	3,302
	2017	157	456	146	231	303	352	943	728	3,314
	2018	158	451	155	236	278	358	932	743	3,311
	2014	200	452	179	297	268	322	1,015	665	3,398
	2015	211	423	186	291	300	312	999	694	3,417
Male	2016	188	426	176	251	285	324	1,006	712	3,367
	2017	173	453	160	290	301	337	1,001	738	3,453
	2018	164	444	151	293	281	345	986	754	3,420
	2014	380	854	316	567	588	690	1,924	1,345	6,664
Total	2015	390	838	309	549	628	692	1,918	1,391	6,715
	2016	367	857	309	473	609	697	1,937	1,420	6,668
	2017	330	908	306	520	604	688	1,945	1,465	6,767
	2018	322	895	307	529	559	704	1,918	1,497	6,730

0290 AHC ROCK ISLAND ARSENAL									
Gender by Ben Cat Common									
Gender	FY	ADFM	RET	OTHER	AD	Total			
	2014	870	101	2,178	117	3,266			
	2015	829	111	2,242	116	3,298			
Female	2016	815	120	2,249	118	3,302			
	2017	789	133	2,285	108	3,314			
	2018	774	139	2,282	116	3,311			
Male	2014	556	1,616	678	547	3,398			
	2015	506	1,638	783	489	3,417			
	2016	480	1,675	741	472	3,367			
	2017	476	1,689	810	477	3,453			
	2018	447	1,697	744	531	3,420			
Total	2014	1,427	1,717	2,856	664	6,664			
	2015	1,335	1,749	3,026	605	6,715			
	2016	1,295	1,794	2,989	590	6,668			
	2017	1,265	1,822	3,095	585	6,767			
	2018	1,221	1,836	3,026	647	6,730			

Update History

☐ Version 1: New portfolio ACH Ireland. Direct Care costs for FY13 are based on FY13 MEPRS expenses; FY14 is based on FY13 MEPRS with inflation factors applied. May 2015. ☐ Version 2: Updated FY14 data; added FY15 data; added Pharmacy, Radiology, and Laboratory data; added additional views of eligible data; added Ambulatory Surgery Top 20 Procedures. FY14 Direct Care Costs are based on FY14 MEPRS expenses; FY15 Direct Care Costs are based on FY14 MEPRS with inflation factors applied. March 2016. ☐ Version 3: Updated FY15 data; added FY16 data; added Appointment Data. FY15 Direct Care Costs are based on FY15 MEPRS expenses; FY16 Direct Care Costs are based on FY15 MEPRS with inflation factors applied. March 2017. ☐ Version 4: Updated FY16 data; added FY17 data. FY16 Direct Care Costs are based on FY16 MEPRS expenses; FY17 Direct Care Costs are based on FY16 MEPRS with inflation factors applied. March 2018. ☐ Version 5: Updated FY17 data; added FY18 data. FY17 Direct Care Costs are based on FY17 MEPRS expenses; FY18 Direct Care Costs are based on FY17 MEPRS with inflation factors applied. March 2019.